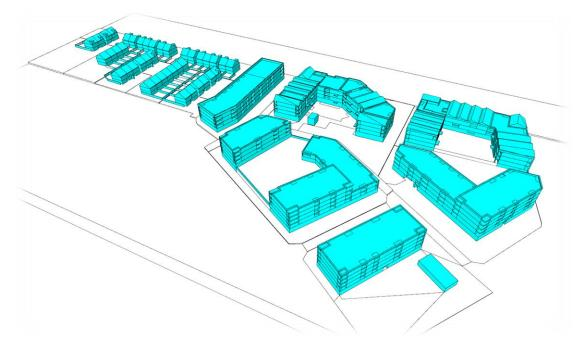


Priorsland Cherrywood SHD

Daylight, Sunlight and Overshadowing Study



Report For: 1 Carrickmines Land Limited

Project No: 16142

Version History

Document created by:

Integrated Environmental Solutions Limited International Sustainability Consulting Developers of the IES **<Virtual Environment>**

Issued For:	Prepared by:		Checked by:	
Comment	Hiren Patel Project Consultant		Douglas Bell / Consultancy	Manager
Version:	Date:	Revision Details:		Approved by:
1	01/04/2022	Draft for Comment		Douglas Bell
2	05/04/2022	Final Report		Douglas Bell





Table of Contents

1	Executive Summary4
2	Introduction14
3	BRE – Site Layout Planning for Daylight and Sunlight (2 nd Edition)15
4	Methodology16
5	Shadow Analysis23
6	Sunlight to Amenity Spaces
7	Sunlight to Proposed Development47
8	Daylight to Proposed Development89
9	View Out
10	Glare110
11	Conclusion111
12	Appendix A – Daylight Provision Results119
13	Appendix B - Alternative ADF Design Value for Combined Living, Kitchen and Dining
Spac	es
14	Appendix C – Sunlight Exposure Results191



1 Executive Summary

This report summarises the analyses undertaken to quantify the Sunlight and Daylight performance of the proposed Priorsland development located in Cherrywood, Dublin 18. The report focuses on quantifying the daylight and sunlight performance within the proposed development. It should be noted that there were no existing neighbouring dwellings or properties in close proximity to the proposed development and as such no assessment has been carried out with this regard.

1.1 Planning Authority Guidelines

Currently there are a number of different standards and guidelines which in the writing of this report appropriate and reasonable regard has been taken to address. It should be noted at this point that the *BS 8206-2: 2008 – 'Lighting for Buildings – Part 2: Code of Practice for Daylighting'* has been included within this report even although it has now been withdrawn because the BRE guide *'Site Layout Planning for Daylight and Sunlight' (2nd edition)* and the *BS 8206-2: 2008* directly refer to each other as noted within the BRE guide itself as below.

"This guide gives advice on site layout planning to achieve good sunlight and daylight both within buildings and int the open spaces between them. It is intended to be used in conjunction with the interior daylight recommendations in the British Standard Code of practice for daylighting, *BS 8206-2: 2008.*"

In addition to this, The Sustainable Urban Housing: Design Standards for New Apartments December 2020 states the following in Section 6.6:

"Planning authorities should have regard to quantitative performance approaches to daylight provision outlined in guides like the BRE guide 'Site Layout Planning for Daylight and Sunlight' (2nd edition) or BS 8206-2: 2008 – 'Lighting for Buildings – Part 2: Code of Practice for Daylighting' when undertaken by development proposers which offer the capability to satisfy minimum standards of daylight provision."

However, there is a new standard for the assessment of daylight access within buildings titled *"EN 17037:2018: Daylight in Buildings"* which has been adopted in Ireland as IS EN 17037:2018. This new standard is not directly referred to within the latest Planning Authority Guidelines whereas the BRE Guide and BS 8206-2:2008 are referred to.

Furthermore, the EN 17037:2018 standard has already been adopted in the UK to inform the BS EN 17037:2018 standard which supersedes BS 8206-2:2008 which is now withdrawn. It is important to note that BS EN 17037:2018 includes a National Annex which specifically addresses daylight provision in residential dwellings in the UK. A similar annex is not included in the IS EN 17037:2018 standard.



Therefore, with regards to interior daylighting and external sunlight exposure in particular, where different methodologies are found in each of the different standards, all have been carried out for completeness to ensure appropriate and reasonable regard has been taken to address all assessments under all of the different standards. For clarity these are listed below and the following section 1.2 denotes which standard is applicable for each assessment type:

- BRE Guide 2nd Edition of BR 209 BRE Site Layout Planning for Daylight and Sunlight
- BS 8206-2:2008 Lighting for Buildings Part 2: Code of Practice for Daylighting
- IS EN 17037:2018 Daylight in Buildings
 - This is the Irish implementation of the European EN 17037:2018 standard
- BS EN 17037:2018 Daylight in Buildings
 - This is the UK implementation of the European EN 17037:2018 standard. It supersedes BS 8206-2:2008 which is withdrawn in the UK. The BS EN standard includes a National Annex which addresses daylight requirements specific to dwellings which is notable as Ireland's climate matches closely with the UK.

1.2 Reference Standards & Summary of Assessments Undertaken

The various daylight and sunlight assessments that were undertaken using the IES VE software are based on a number of different standards which are referenced in the individual sections of this report. For clarity, the assessments that were undertaken are summarised below as well as the reference standards that were used for each (where applicable):

• Shadow Analysis

- Assessed using shadow images cast at key times throughout the year, i.e. March 21st, June 21st and December 21st to determine if any overshadowing impact occurs and to what extent to any existing neighbouring dwellings in accordance with the BRE Guide. As there are no existing neighbouring properties comment will be made on the proposed development in isolation.
- Sunlight to Amenity Spaces
 - Assessed using annual Solar Exposure calculations to assess the proposed developments amenity spaces to derive how much sunlight they can expect to receive in accordance with the BRE Guide.

• Sunlight to Proposed Buildings

- Assessed using the Annual Probable Sunlight Hours (APSH) method in accordance with the BRE Guide / BS 8206-2:2008
- Assessed using Solar Exposure calculations in accordance with IS EN 17037:2018
- In both assessments above the aim is to derive how much sunlight proposed development can expect to receive.



- Daylight to Proposed Development
 - Assessed using the Average Daylight Factor (ADF) method in accordance with the BRE Guide / BS 8206-2:2008
 - Assessed in accordance with IS EN 17037:2018 Method 2
 - Assessed in accordance with BS EN 17037:2018 National Annex Method 2
 - In all assessments above the aim is to derive how much daylight the proposed development can expect to receive within each of the proposed apartments.
- View Out
 - Assessed in accordance with IS EN 17037:2018
- Glare
 - Assessed in accordance with IS EN 17037:2018

The following can be concluded based on the assessments undertaken:

1.3 Shadow Analysis

The shadow analysis illustrates different shadows being cast at key times of the year (March 21st, June 21st and December 21st) for the Proposed Scheme. As there are no existing neighbouring properties the results from the study are summarised as follows based on the proposed site in isolation:

Block F and the neighbouring housing in Block G.

Overshadowing from block F is kept to a minimum on the housing in Block G and only noted within the early mornings of December and March at 0800. This positive can be attributed to the low-rise nature of the development as a whole with overshadowing like this expected in the winter months when the sun is lower in the sky. In addition, overshadowing is least noticeable during the winter months as there is a lot less sunlight available at this time of year and so the overall impact is vastly reduced.

Courtyards Within Apartment Blocks and Public Spaces

The proposed development has been well laid out to maximise sunlight potential to the courtyards associated with each of the apartment blocks and the public spaces between the buildings. This can also be said with regards to the housing.

The potential shading impact is further quantified via the "Sunlight to Amenity Spaces" section of this report.

1.4 Sunlight to Amenity Spaces

As outlined in Section 3.3.17 of the BRE Guide, for a space to appear adequately sunlit throughout the year, at least half of the garden or amenity area should receive at least 2 hours of sunlight on March 21st.



Proposed Amenity Spaces

On March 21st, 90% of the combined proposed private communal and roof top areas situated within the development site will receive at least 2 hours of sunlight over their total combined area. In addition, all individual areas tested exceed the minimum recommendations noted in the BRE Guide, achieving at least 2 hours of sunlight over 50% of their area on the 21st of March. All amenity areas provided will be quality spaces in terms of sunlight.

In addition to this the Public areas provided perform to a high standard with 82% of the area provided complying with the BRE Guide.

Based on the results within this report, 85% of sampled private amenity spaces (17 of 20) situated within the development site will receive at least 2 hours of sunlight on March 21st in excess of 50% of their area, complying with BRE recommendations.

It should be noted that sample plots have been selected from those with similar orientation. Then the private gardens situated in the middle and ends of plots have been selected including the worst-case locations as a sample from there. As such the within development as a whole we would expect this percentage to far higher.

The gardens that do fall below the recommended sunlight target are noted to be self-shaded (by the building they sit with) as they are north facing amenities or are impacted by the site constraint of the location on a hill. In March when the test is carried out and the sun is lower in the sky this will be more evident. These properties will perform better in the summer months when the azimuth of the sun is much higher in the sky.

1.5 Sunlight to Proposed Development

For the sunlight to proposed development assessment, two standards have been analysed: BRE Guide / BS 8206-2:2008 and IS EN 17037:2018. The results under each standard are summarised below.

BRE Guide / BS 8206-2:2008

Within the BS 8206-2:2008 standard, when discussing annual probable sunlight hours regarding proposed developments, it is noted that:

"The degree of satisfaction is related to the expectation of sunlight. If a room is necessarily North facing or if the building is in a densely-built urban area, the absence of sunlight is more acceptable than when its exclusion seems arbitrary".

This is also reflected in the BRE Guide which states:

"The BS 8206-2 criterion applies to rooms of all orientations, although if a room faces significantly north of due east or west it is unlikely to be met."



Of the 441 no. points tested, 265 no. points (60%) meet the BRE recommended values over the annual period. The compliance rate increases to 73% (323 no. points) during the winter period when sunlight is most valuable. Where windows do not meet this recommendation, this is predominantly as a result of their orientation, i.e. windows facing *"significantly north of due east or west"* e.g. Block A View 3 North, Block B View 1 North, Block C View 2 North & Block E View 3 North or as a consequence of the impact of balcony projections.

Overall, the sunlight provision results to the proposed development in accordance with BRE Guide/BS 8206-2:2008 are considered satisfactory in the context of an urban environment, due to the fact that not all living rooms can face south and the inclusion of balconies.

IS EN 17037:2018

As the sunlight exposure assessment in accordance with IS EN 17037:2018 considers the orientation of the rooms similar to the BRE Guide / BS 8206-2:2008 assessment above, it can also be concluded that the criteria for rooms facing significantly north of due east or west is unlikely to be met.

Of the 441 no. points tested, 325 no. points (74%) meet the IS EN 17037:2018 sunlight exposure recommendations of greater than 1.5 hours on March 21st. Where windows do not meet this recommendation, this is predominantly as a result of their orientation, i.e. windows facing *"significantly north of due east or west"* e.g. Block A View 3 North, Block B View 1 North, Block C View 2 North & Block E View 3 North or as a consequence of the impact of balcony projections.

Overall, the sunlight provision results to the proposed development in accordance with IS EN 17037:23018 are considered satisfactory in the context of an urban environment, due to the fact that not all living rooms can face south and the inclusion of balconies.

Note, the sunlight exposure results are visually represented in Appendix C.

1.6 Daylight to Proposed Development

For the daylight to proposed development assessment, three standards have been analysed: BRE Guide / BS 8206-2:2008, IS EN 17037:2018 and BS EN 17037:2018 National Annex. The results under each standard are summarised below.

To note, a sample of the housing property types have been selected and not all as these property types do not face the same daylight issues that apartment property types do. As such a sample were chosen from the middle of rows or locations that were in close proximity to neighbouring proposed properties which would be seen as worst-case location as a check that there were no performance issues with regards to daylight.



BRE Guide / BS 8206-2:2008

Across the proposed development, 98% of the tested rooms are achieving Average Daylight Factors (ADF) in accordance with the BRE Guide / BS 8206-2:2008 when Living/Kitchen/Dining spaces are assessed as whole rooms against a 2% ADF target and Bedrooms against a 1% ADF target. The majority of rooms that are below the recommendations are located on the lower floors. However, overall the quality of daylight provision across the development can be considered high.

Compensatory Measures

With regards to internal daylighting, Section 6.7 of the Sustainable Urban Housing: Design Standards for New Apartments December 2020, states the following:

"Where an applicant cannot fully meet all of the requirements of the daylight provisions above, this must be clearly identified and a rationale for any alternative, compensatory design solutions must be set out, which planning authorities should apply their discretion in accepting taking account of its assessment of specific (sic). This may arise due to design constraints associated with the site or location and the balancing of that assessment against the desirability of achieving wider planning objectives. Such objectives might include securing comprehensive urban regeneration and or an effective urban design and streetscape solution."

Furthermore, Section 3.2 of the Urban Development and Building Heights: Guidelines for Planning Authorities December 2018, states the following:

Where a proposal may not be able to fully meet all the requirements of the daylight provisions above, this must be clearly identified and a rationale for any alternative, compensatory design solutions must be set out, in respect of which the planning authority or An Bord Pleanála should apply their discretion, having regard to local factors including specific site constraints and the balancing of that assessment against the desirability of achieving wider planning objectives. Such objectives might include securing comprehensive urban regeneration and or an effective urban design and streetscape solution.

Having regard to the statements above, it should be noted that throughout the design process the design team worked hard to optimise the whole development to maximise the daylight within the proposed scheme. Initial testing was producing daylight results of 91% for the 2% target. Optimisation solutions were tested which included the following:

- Increases to glazing to allow more daylight into the proposed Living/Kitchen/Dining Areas and bedrooms.
- Reconfiguration of a number of apartment layouts to improve overall natural daylight.



The introduction of the above design solutions improved the daylight to the scheme as a whole as anticipated producing final daylight results of 98% for the 2% target.

In addition to this, design features have been incorporated into the development where rooms do not achieve the daylight provision targets in accordance with the standards they were assessed against. These design features again help to balance off and compensate the lower levels of daylight measured in the applicable spaces and are summarised as follows:

- 50.0% of the apartment units (201no. of 402no.) have a floor area 10% greater than the minimum floor area requirements as required by the Design Standards (Dec 2020). Note that larger floor areas make it more difficult to achieve the recommended daylight levels. However, larger windows have been incorporated into the design which also improves the view out for the building occupants.
- 36.3% of the apartment units are dual aspect which is above the 33% minimum requirement as required by the Design Standards (Dec 2020). As a result, more apartment units than the recommended minimum will achieve quality daylight from dual-aspect orientations.
- Furthermore, an additional 2,680m2 of communal open space above the minimum requirement of 2,564m2 required by the Design Standards (Dec 2020) is proposed across the development.
- An additional c.11,930 sq.m of open space (comprising the riverside park and open space to the south of Blocks D &E) above the prescribed Public Open Space requirements attributable to this development site within Priorsland Development Area as per the Cherrywood SDZ Planning Scheme is proposed across the development which provides additional residential amenity.

To note, further results for an alternative design value were collated and can be found within Appendix B of this report. A 99% compliance rate is achieved when LKDs are assessed against this alternative 1.5% design value. Overall the quality of daylight provision across the development is high.

IS EN 17037:2018

It is important to note that IS EN 17037:2018 does not provide different illuminance targets for different space types. Therefore, in the case of residential developments; bedrooms, living rooms, kitchens and combined LKDs all have the same daylight provision targets.

There are two methods to assess daylight provision to the interior which are based on target values in either Table A.1 or Table A.3 of IS EN 17037:2018 which are summarised as follows:

<u>Method 1:</u> This calculation method uses the daylight factor targets on the reference plane as per Table A.3 (refer to Section 10.1.2 of this report). The assessment is carried out on a



representative day and time during the year, i.e. 21st September @ 12:00 under standard CIE overcast sky conditions.

<u>Method 2</u>: This calculation method uses the illuminance targets on the reference plane as per Table A.1 (refer to Section 10.1.2 of this report). The assessment is carried out for each hour over the course of the year (8,760 hours) using a local weather file which accounts for varying sky conditions and sun positions throughout the year.

As outlined in Section 5.1.4 of the standard, the verification of daylight provision can be determined using either an adequate software or on-site measurements. When using a software, "a representative model of the space is required together with the key parameters (such as any significant nearby obstructions, the assigned surface reflectance values and glazing transmissivity) that are a reasonable representation of those for the actual, completed building. This can be determined using either Method 1 or Method 2."

Based on the above criteria, the daylight provision to the proposed development has been assessed using an adequate software (i.e. IES VE), using the Method 2 climate-based approach and targeting the minimum recommended values outlined in Table A.1 of IS EN 17037:2018.

The Method 2 climate-based approach was selected as it is a far more accurate assessment method compared to Method 1. Climate based daylight modelling (CBDM) is more accurate compared to a calculation based on a single day during the year, i.e. Method 1. The amount of daylight varies throughout the year, primarily due to the sun's position, so it is essential the impact of daylight variance is properly considered. CBDM utilises an annual simulation linking location, shading, climate data (including solar intensity and cloud cover) together with the building properties. This provides a complete overview on how the daylight performance varies throughout the year due to changes in these factors.

Across the proposed development, 99% of the tested rooms are achieving the daylight provision targets in accordance with Table A.1 of IS EN 17037:2018 using Method 2. The majority of rooms that are failing are located on the lower floors, however, overall the quality of daylight provision across the development can be considered high.

BS EN 17037:2018 National Annex

In the UK, EN17037:2018 was adopted to form "BS EN 17037:2018". However, a National Annex was included which states:

"The UK committee supports the recommendations for daylight in buildings given in BS EN 17037:2018; however, it is the opinion of the UK committee that the recommendations for daylight provision in a space (see Clause A.2) may not be achievable for some buildings, particularly dwellings. The UK committee believes this could be the case for dwellings with basement rooms or those with significant external obstructions (for example, dwellings

Page | 11



situated in a dense urban area or with tall trees outside), or for existing buildings being refurbished or converted into dwellings. This National Annex therefore provides the UK committee's guidance on minimum daylight provision in all UK dwellings."

Whereas IS EN 17037:2018 does not provide different illuminance targets for different space types, the BS EN 17037:2018 National Annex provides target illuminance values for bedrooms, living rooms and kitchens within residential developments as per Table NA.1 (refer to Section 10.1.3 of this report). It is also important to note that as the climate in Ireland is similar to the UK, the targets outlined in the BS EN National Annex could also be applied to dwellings in Ireland.

The BS National Annex also states:

"Where one room in a UK dwelling serves more than a single purpose, the UK committee recommends that the target illuminance is that for the room type with the highest value – for example, in a space that combines a living room and a kitchen the target illuminance is recommended to be 200 lx."

Therefore, combined LKDs were assessed using a 200 lux target illuminance (E_T).

Across the proposed development, 100% of the tested rooms are achieving the daylight provision targets in accordance with Table NA.1 of BS EN 17037:2018 using Method 2. The majority of rooms that are failing are located on the lower floors, however, overall the quality of daylight provision across the development can be considered extremely high under this standard.

1.7 View Out

The View Out assessment is related to buildings such as offices or schools where seating layouts are typically fixed compared to domestic settings where an occupant can move around the space freely. In their own home occupants can choose to sit near to or even at a window which will inevitably provide the varying layers of a 'View Out' such as the ground, landscape or sky. This ability to choose their position within a domestic setting means they would always have access to a position in the apartment with the minimum requirements of 'View Out'. Therefore, all the properties would meet the minimum requirement as outlined in IS EN 17037:2018/ BS EN 17037:2018 National Annex.

1.8 Glare

As outlined in IS EN 17037:2018/ BS EN 17037:2018 National Annex, a Glare assessment is suggested in spaces where the *"expected activities are comparable to reading, writing or using display devices and the user is not able to choose freely their position and viewing direction"*. Given that occupants within a domestic setting are free to move around, on this basis a glare assessment for the proposed development has not been carried out.



1.9 Observations

It is important to note that the recommendations within the BRE Guide itself states "although it gives numerical guidelines these should be interpreted flexibly because natural lighting is only one of many factors in site layout design", Although this is true appropriate and reasonable regard has still been taken to the BRE guide.

Whilst the results shown relate to the criteria as laid out in the BRE Guide, it is important to note that the BRE targets are guidance only and should therefore be used with flexibility and caution when dealing with different types of sites.

In addition, the foreword of BS 8206-2:2008 also states "The aim of the standard is to give guidance to architects, builders and others who carry out lighting design. It is recognised that lighting is only one of many matters that influence fenestration. These include other aspects of environmental performance (such as noise, thermal equilibrium and the control of energy use), fire hazards, constructional requirements, the external appearance and the surroundings of the site. The best design for a building does not necessarily incorporate the ideal solution for any individual function. For this reason, careful judgement needs to be exercised when using the criteria given in the standard for other purposes, particularly town planning control."

Taking all of the above information into account and based on the results from each of the assessments undertaken, the proposed development performs well when compared to the recommendations in the BRE Guide / BS 8206-2:2008, IS EN 17037:2018 and BS EN 17037:2018 National Annex. With regards to the existing properties there is a negligible impact when considering sunlight and daylight as a result of the proposed development and the proposed development itself performs well with the same regard.



2 Introduction

This report summarises the analyses undertaken to quantify the Sunlight and Daylight performance of the proposed Priorsland development located in Cherrywood, Dublin 18. The report focuses on quantifying the daylight and sunlight impact to the surrounding dwellings as well as the daylight and sunlight performance within the proposed development.

2.1 Development Description

The development will comprise a mixed-use village centre and residential development of 443 no. units comprising 6 no. blocks (A-F) of apartments (up to 5 storeys with basement/undercroft parking) providing 402 no. apartments units (146 no. 1-beds; 218 no. 2-beds and 38 no. 3-beds), and 41 no. houses (19 no. 3-beds and 22 no. 4-beds). All apartments provided with private balconies/terraces. Provision of indoor residential facilities to serve apartment residents.

The Village Centre and non-residential elements will comprise a supermarket, local retail/retail service units, non-retail commercial units, creche, gym, community space, and offices (High Intensity Employment) use.

Provision of car/bicycle/motorcycle parking; ESB sub-stations; bin storages areas, and all associated plant areas.

Provision of the first phase of Priorsland Park (on lands within the applicant's ownership) and other public and communal open spaces.

Construction of Castle Street through the subject lands and two road bridges across the Carrickmines Stream, one to serve the future school site/ park, the second to provide pedestrian and cyclist access to the Carrickmines Luas station and future Transport Interchange to the north. Provision of an additional pedestrian bridge to the park. Provision of an acoustic barrier along the southern/western edge of the site.

All associated site development works, landscaping, boundary treatments and services provision.



3 BRE – Site Layout Planning for Daylight and Sunlight (2nd Edition)

Access to daylight and sunlight is a vital part of a healthy environment. Sensitive design should provide sufficient daylight and sunlight to new residential developments while not obstructing light to existing homes nearby.

The 2nd Edition of the BR 209 BRE Site Layout Planning for Daylight and Sunlight, henceforth referred to as the "BRE Guide", advises on planning developments for good access to daylight and sunlight and is widely used by local authorities to help determine the performance of new developments.

3.1 Impact Classification Discussion

BRE guidance in Appendix I – Environmental Impact Assessment suggests impact classifications as minor, moderate and major adverse. It provides further classifications of these impacts with respect to criteria summarised in the table below.

Where the loss of skylight or sunlight fully meets the guidelines in the BRE guide, the impact is assessed as negligible or minor adverse. Where the loss of skylight or sunlight does not meet the BRE guidelines, the impact is assessed as minor, moderate or major adverse.

Impact	Description	
Negligible adverse impact	 Loss of light well within guidelines, or only a small number of windows losing light (within the guidelines) or limited area of open space losing light (within the guidelines) 	
Minor adverse impact (a)	 Loss of light only just within guidelines and a larger number of windows are affected or larger area of open space is affected (within the guidelines) 	
Minor adverse impact (b)	 only a small number of windows or limited open space areas are affected the loss of light is only marginally outside the guidelines an affected room has other sources of skylight or sunlight the affected building or open space only has a low-level requirement for skylight or sunlight there are particular reasons why an alternative, less stringent, guideline should be applied 	
Major adverse impact	 large number of windows or large open space areas are affected the loss of light is substantially outside the guidelines all the windows in a particular property are affected the affected indoor or outdoor spaces have a particularly strong requirement for skylight or sunlight (living rooms / playground) 	



4 Methodology

4.1 Planning Authority Guidelines and Standards for Daylight

Currently there are a number of different standards and guidelines which in the writing of this report appropriate and reasonable regard has been taken to address. It should be noted at this point that the *BS 8206-2: 2008 – 'Lighting for Buildings – Part 2: Code of Practice for Daylighting'* has been included within this report even although it has now been withdrawn because the BRE guide *'Site Layout Planning for Daylight and Sunlight' (2nd edition) and the BS 8206-2: 2008* directly refer to each other as noted within the BRE guide itself as below.

"This guide gives advice on site layout planning to achieve good sunlight and daylight both within buildings and int the open spaces between them. It is intended to be used in conjunction with the interior daylight recommendations in the British Standard Code of practice for daylighting, *BS 8206-2: 2008."*

In addition to this, The Sustainable Urban Housing: Design Standards for New Apartments December 2020 states the following in Section 6.6:


"Planning authorities should have regard to quantitative performance approaches to daylight provision outlined in guides like the BRE guide 'Site Layout Planning for Daylight and Sunlight' (2nd edition) or BS 8206-2: 2008 – 'Lighting for Buildings – Part 2: Code of Practice for Daylighting' when undertaken by development proposers which offer the capability to satisfy minimum standards of daylight provision."

However, there is a new standard for the assessment of daylight access within buildings titled *"EN 17037:2018: Daylight in Buildings"* which has been adopted in Ireland as IS EN 17037:2018. This new standard is not directly referred to within the latest Planning Authority Guidelines whereas the BRE Guide and BS 8206-2:2008 are referred to.

Furthermore, the EN 17037:2018 standard has already been adopted in the UK to inform the BS EN 17037:2018 standard which supersedes BS 8206-2:2008 which is now withdrawn. It is important to note that BS EN 17037:2018 includes a National Annex which specifically addresses daylight provision in residential dwellings in the UK. A similar annex is not included in the IS EN 17037:2018 standard.

Therefore, with regards to interior daylighting and external sunlight exposure in particular, where different methodologies are found in each of the different standards, all have been carried out for completeness to ensure appropriate and reasonable regard has been taken to address all assessments under all of the different standards.





The diagram above illustrates the relationship between the standards and guidance documents which are listed out below.

- (1) Urban Development and Building Heights
- (2) The Sustainable Urban Housing: Design Standards for New Apartments
- (3) BRE Guide 2nd Edition of BR 209 BRE Site Layout Planning for Daylight and Sunlight
- (4) BS 8206-2:2008 Lighting for Buildings Part 2: Code of Practice for Daylighting
- (5) BS EN 17037:2018 Daylight in Buildings
 - This is the UK implementation of the European EN 17037:2018 standard. It supersedes BS 8206-2:2008 which is withdrawn in the UK. The BS EN standard includes a National Annex which addresses daylight requirements specific to dwellings which is notable as Ireland's climate matches closely with the UK.
- (6) IS EN 17037:2018 Daylight in Buildings
 - This is the Irish implementation of the European EN 17037:2018 standard

4.2 Reference Standards & Summary of Assessments Undertaken

The various daylight and sunlight assessments that were undertaken using the IES VE software are based on a number of different standards which are referenced in the individual sections of this report. For clarity, the assessments that were undertaken are summarised below as well as the reference standards that were used for each (where applicable):

- Shadow Analysis
 - $\circ~$ Assessed using shadow images cast at key times throughout the year, i.e. March $21^{st},$ June 21^{st} and December 21^{st}



- Sunlight to Amenity Spaces
 - o Assessed using annual Solar Exposure calculations
- Sunlight to Proposed Buildings
 - Assessed using the Annual Probable Sunlight Hours (APSH) method in accordance with the BRE Guide / BS 8206-2:2008
 - Assessed using Solar Exposure calculations in accordance with IS EN 17037:2018

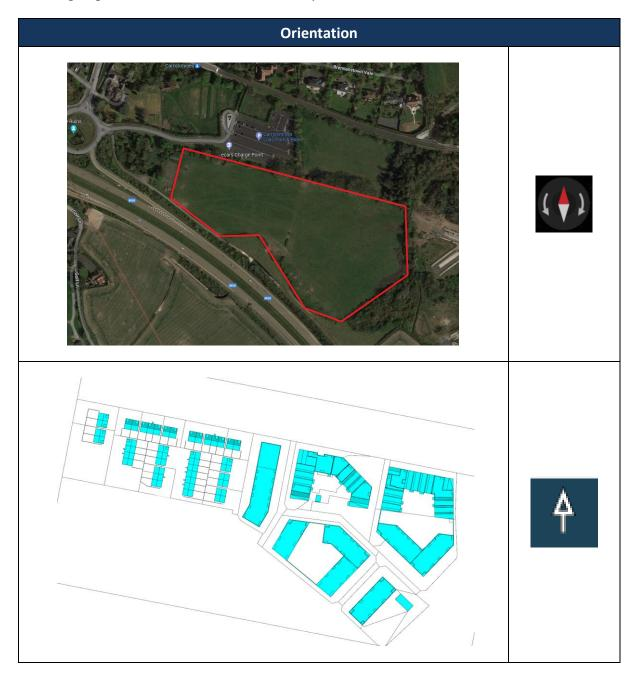
• Daylight to Proposed Development

- Assessed using the Average Daylight Factor (ADF) method in accordance with the BRE Guide / BS 8206-2:2008
- \circ $\,$ Assessed in accordance with IS EN 17037:2018 Method 2 $\,$
- \circ $\,$ Assessed in accordance with BS EN 17037:2018 National Annex Method 2 $\,$
- View Out
 - Assessed in accordance with IS EN 17037:2018
- Glare
 - Assessed in accordance with IS EN 17037:2018



4.3 Orientation


The model orientation has been taken from drawings provided by the Architect with the resulting angle shown below used in the analysis.





4.4 Proposed Model

The following images illustrate the models created from the architectural information provided and the use of Google/Bing maps where information was absent.









4.5 **Potential Sensitive Receptors**

To help understand the potential impact to surrounding buildings, potential sensitive receptors were identified as illustrated below.





5 Shadow Analysis

The statistics of Met Eireann, the Irish Meteorological Service, show that the sunniest months in Ireland are May and June, based on 1981-2010 averages or latest: <u>https://www.met.ie/climate/30-year-averages</u>.

The following can also be shown:

- During December a mean daily duration of 1.7 hours of sunlight out of a potential 7.3 hours sunlight each day is received (i.e. only 23% of potential sunlight hours).
- During June a mean daily duration of 5.8 hours of sunlight out of a potential 15.9 hours sunlight each day is received (i.e. only 36% of potential sunlight hours).

Therefore, the impacts caused by overshadowing are generally most noticeable during the summer months and least noticeable during the winter months.

This section will consider the shadows cast by the proposed development on the following dates:

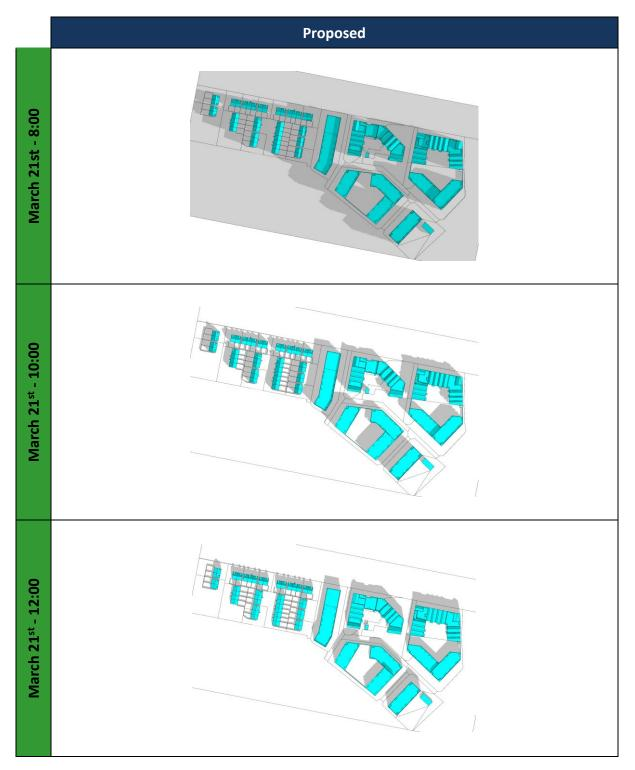
- March 21st / September 21st (Equinox)
- June 21st (Summer Solstice)
- December 21st (Winter Solstice)

These images illustrate shadows cast for 'perfect sunny' conditions with no clouds and assumed that the sun is shining for every hour shown. Given the discussion above it is important to remember that this is not always going to be the case.

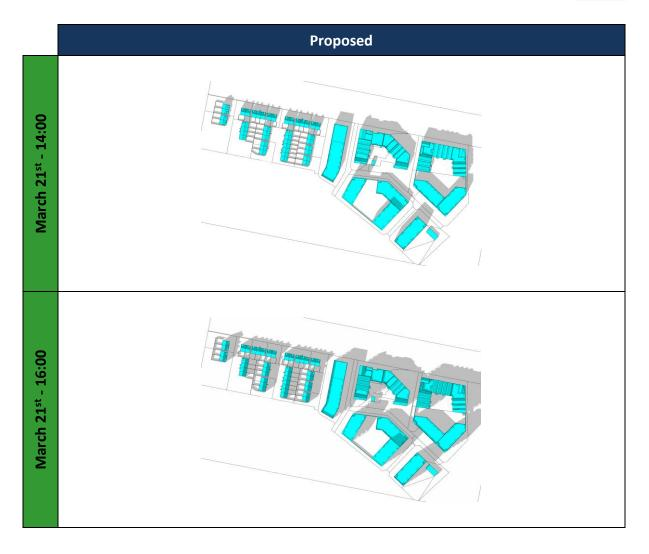


5.1 Plan View

5.1.1 March 21st

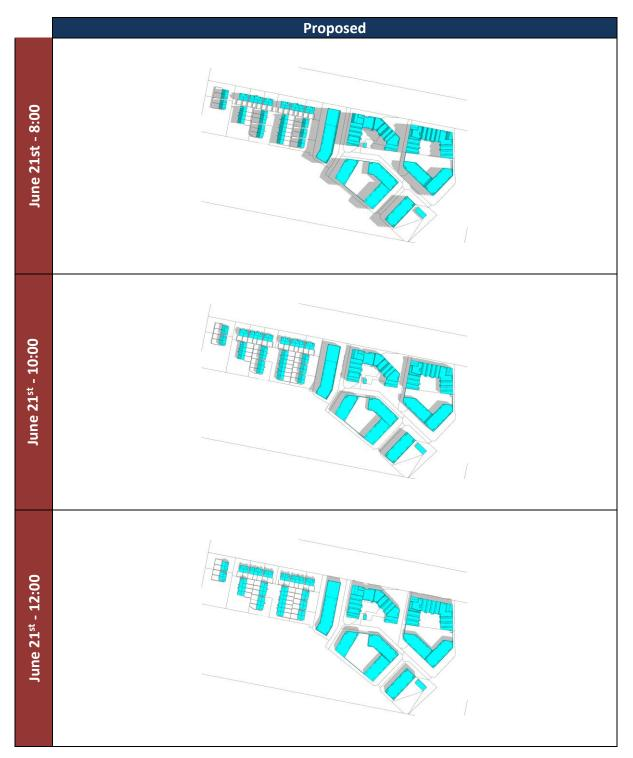




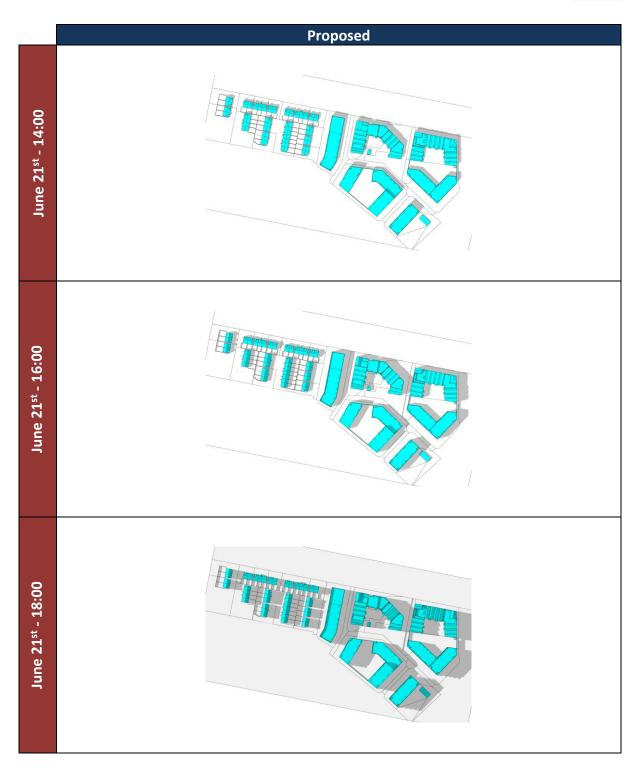




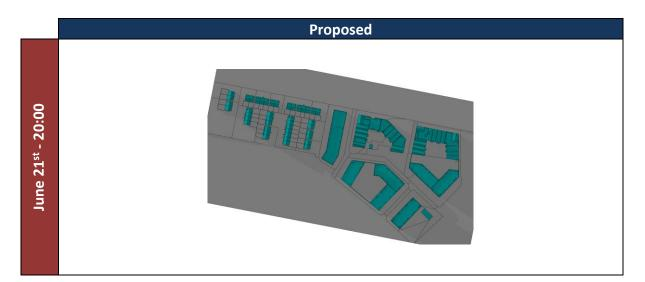
5.1.2 June 21st















5.1.3 December 21st








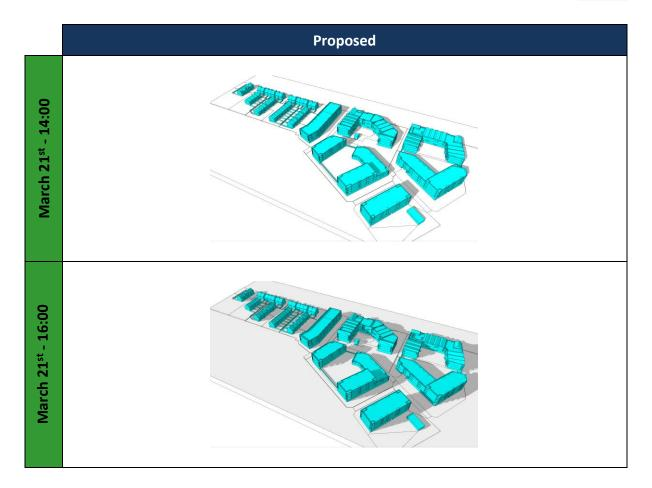


5.2 3D View

5.2.1 March 21st











5.2.2 June 21st











5.2.3 December 21st









5.3 Discussion

The shadow analysis illustrates different shadows being cast at key times of the year (March 21st, June 21st and December 21st) for the Proposed Scheme. As there are no existing neighbouring properties the results from the study are summarised as follows based on the proposed site in isolation:

Block F and the neighbouring housing in Block G.

Overshadowing from block F is kept to a minimum on the housing in Block G and only noted within the early mornings of December and March at 0800. This positive can be attributed to the low-rise nature of the development as a whole with overshadowing like this expected in the winter months when the sun is lower in the sky. In addition, overshadowing is least noticeable during the winter months as there is a lot less sunlight available at this time of year and so the overall impact is vastly reduced.

Courtyards Within Apartment Blocks and Public Spaces

The proposed development has been well laid out to maximise sunlight potential to the courtyards associated with each of the apartment blocks and the public spaces between the buildings. This can also be said with regards to the housing.

The potential shading impact is further quantified via the "Sunlight to Amenity Spaces" section of this report.



6 Sunlight to Amenity Spaces

6.1 Guidance Requirements

The impact of the proposed development on the sunlight availability to the amenity spaces will be considered to determine how the amenity spaces perform when assessed against the BRE Guide which states the following in Section 3.3.17:

Summary

3.3.17 It is recommended that for it to appear adequately sunlit throughout the year, at least half of a garden or amenity area should receive at least two hours of sunlight on 21 March. If as a result of new development an existing garden or amenity area does not meet the above, and the area which can receive two hours of sun on 21 March is less than 0.8 times its former value, then the loss of sunlight is likely to be noticeable. If a detailed calculation cannot be carried out, it is recommended that the centre of the area should receive at least two hours of sunlight on 21 March.

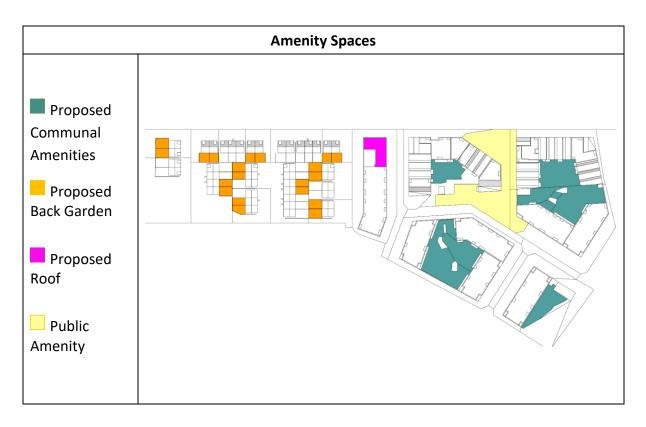
The BRE Guide states that for a space to appear adequately sunlit throughout the year, at least half of a garden or amenity space should receive at least 2 hours of sunlight on March 21st.



6.2 Proposed Amenity Spaces

As outlined in Section 3.3.17 of the BRE Guide, for a space to appear adequately sunlit throughout the year, at least half of the garden or amenity space should receive at least 2 hours of sunlight on March 21st.

This analysis will be performed on the amenity spaces illustrated in the image below.

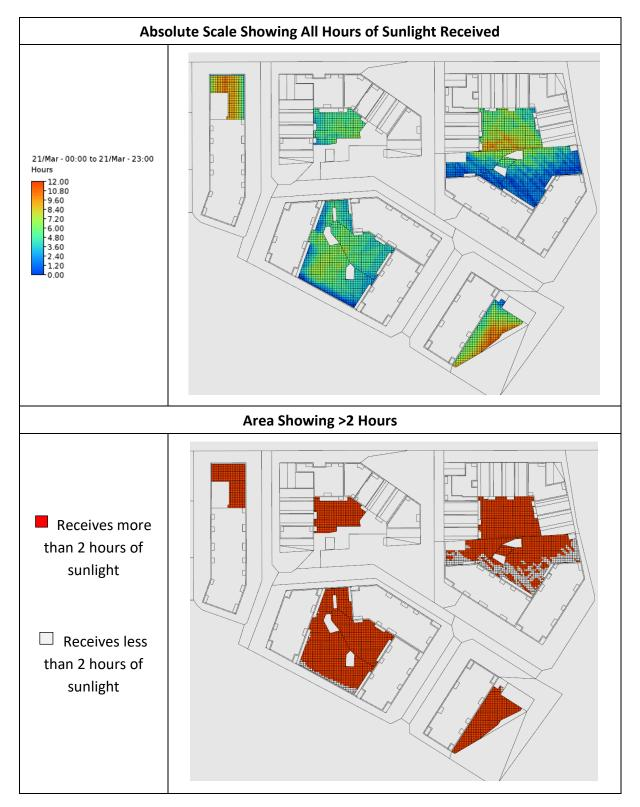


The following images illustrate the predicted results with respect to this space receiving at least 2 hours of sunlight on March 21st. Any areas that receive less than 2 hours of sunlight are colour-coded in grey.



6.2.1 Proposed Amenity Spaces

6.2.1.1 Proposed Communal Amenity Spaces

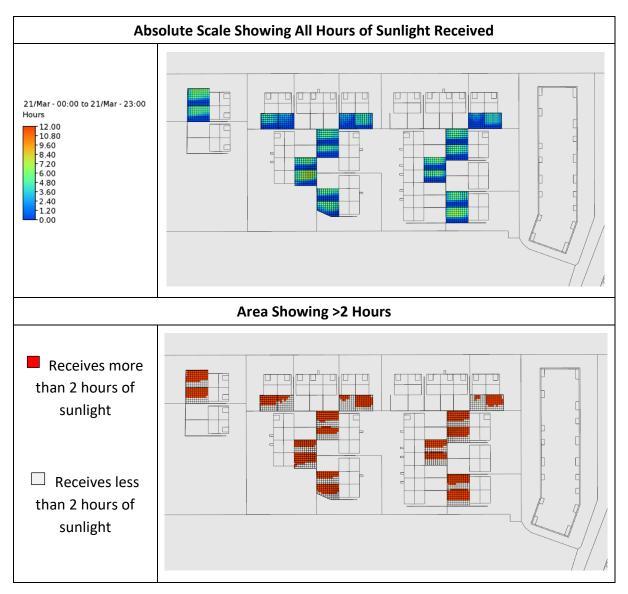




6.2.1.2 Proposed Public Amenity Spaces







6.2.1.3 Proposed Private Rear Garden Amenity Spaces



 Proposed Communal Amenities
 Proposed Back Garden
 Proposed Roof
 Public Amenity

Communal Space Amenity:

Ref.	Total Area (m)	Area Receiving >2h (m)	Percent Receiving >2h	Comment
1	779	779	100%	\checkmark
2	1399	935	69%	✓
3	517	517	100%	\checkmark
4	1715	1654	96%	\checkmark
5	463	463	100%	\checkmark
Total	4873	4348	89%	\checkmark

Roof Amenity:

Ref.	Total Area (m)	Area Receiving >2h (m)	Percent Receiving >2h	Comment
6	370	370	100%	√
Total	370	370	100%	√

Public Amenity:

Ref.	Total Area (m)	Area Receiving >2h (m)	Percent Receiving >2h	Comment
27	2257	1854	82%	\checkmark
Total	2257	1854	82%	√



Private Rear Garden Amenity:

Ref.	Total Area (m)	Area Receiving >2h (m)	Percent Receiving >2h	Comment
7	73	48	66%	\checkmark
8	68	7	10%	х
9	95	59	62%	\checkmark
10	92	58	63%	\checkmark
11	92	57	62%	\checkmark
12	96	63	66%	\checkmark
13	74	39	53%	✓
14	74	46	62%	✓
15	73	54	74%	✓
16	68	13	19%	х
17	94	61	65%	\checkmark
18	74	37	50%	\checkmark
19	75	40	53%	\checkmark
20	80	55	69%	✓
21	92	66	72%	✓
22	74	39	53%	\checkmark
23	68	17	25%	х
24	73	43	59%	\checkmark
25	95	59	62%	\checkmark
26	101	67	66%	\checkmark

<u>Total:</u>

Ref.	Total Area (m)	Area Receiving >2h (m)	Percent Receiving >2h	Comment
Private Communal	4873	4348	89%	✓
Roof Top	370	370	100%	\checkmark
Total	5243	4718	90%	✓

On March 21st, 90% of the combined proposed private communal and roof top areas situated within the development site will receive at least 2 hours of sunlight over their total combined area. In addition, all individual areas tested exceed the minimum recommendations noted in the BRE Guide, achieving at least 2 hours of sunlight over 50% of their area on the 21st of March. All amenity areas provided will be quality spaces in terms of sunlight.

In addition to this the Public areas provided perform to a high standard with 82% of the area provided complying with the BRE Guide.

Based on the results in the tables above, 85% of sampled private amenity spaces (17 of 20) situated within the development site will receive at least 2 hours of sunlight on March 21st in excess of 50% of their area, complying with BRE recommendations.



It should be noted that sample plots have been selected from those with similar orientation. Then the private gardens situated in the middle and ends of plots have been selected including the worst-case locations as a sample from there. As such the within development as a whole we would expect this percentage to far higher.

The gardens that do fall below the recommended sunlight target are noted to be self-shaded (by the building they sit with) as they are north facing amenities or are impacted by the site constraint of the location on a hill. In March when the test is carried out and the sun is lower in the sky this will be more evident. These properties will perform better in the summer months when the azimuth of the sun is much higher in the sky.



6.3 Discussion

As outlined in Section 3.3.17 of the BRE Guide, for a space to appear adequately sunlit throughout the year, at least half of the garden or amenity area should receive at least 2 hours of sunlight on March 21st. In the case of existing amenity spaces, if they are already below the 50% threshold then the BRE recommends the results kept to within 80% of the existing situation with the proposed development in place.

Proposed Amenity Spaces

On March 21st, 90% of the combined proposed private communal and roof top areas situated within the development site will receive at least 2 hours of sunlight over their total combined area. In addition, all individual areas tested exceed the minimum recommendations noted in the BRE Guide, achieving at least 2 hours of sunlight over 50% of their area on the 21st of March. All amenity areas provided will be quality spaces in terms of sunlight.

In addition to this the Public areas provided perform to a high standard with 82% of the area provided complying with the BRE Guide.

Based on the results in the tables above, 85% of sampled private amenity spaces (17 of 20) situated within the development site will receive at least 2 hours of sunlight on March 21st in excess of 50% of their area, complying with BRE recommendations.

It should be noted that sample plots have been selected from those with similar orientation. Then the private gardens situated in the middle and ends of plots have been selected including the worst-case locations as a sample from there. As such the within development as a whole we would expect this percentage to far higher.

The gardens that do fall below the recommended sunlight target are noted to be self-shaded (by the building they sit with) as they are north facing amenities or are impacted by the site constraint of the location on a hill. In March when the test is carried out and the sun is lower in the sky this will be more evident. These properties will perform better in the summer months when the azimuth of the sun is much higher in the sky.



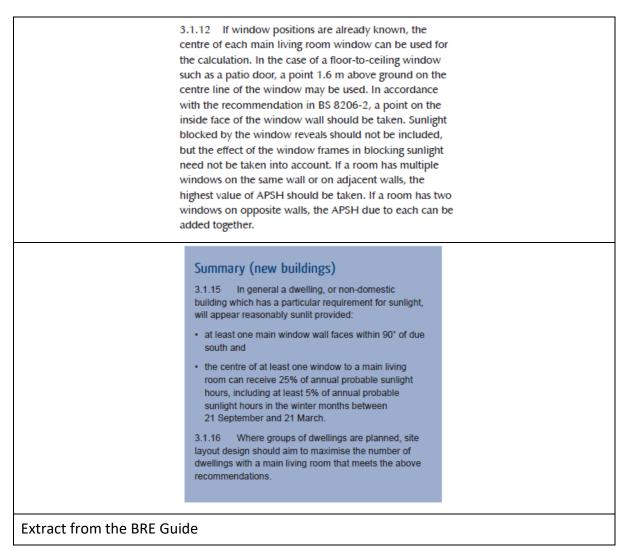
7 Sunlight to Proposed Development

7.1 Guidance – BRE Guide / BS8206-2:2008

The British Standard BS 8206-2:2008 recommends that interiors where the occupants expect sunlight should receive at least one quarter (25%) of annual probable sunlight hours, including at least 5% of annual probable sunlight hours during the winter months, between 21st September and 21st March. Here 'probable sunlight hours' means the total number of hours in the year that the sun is expected to shine on unobstructed ground, allowing for average levels of cloudiness for the location in question.

If a window reference point can receive more than one quarter of annual probable sunlight hours, including at least 5% of annual probable sunlight hours during the winter months between 21st September and 21st March, then the room should still receive enough sunlight. Any reduction in sunlight access below this level should be kept to a minimum.

As stated in Section 3.1.12 of the BRE Guide, "If window positions are already known, the centre of each main living room window can be used for the calculation".





7.2 Guidance – IS EN 17037:2018

Section 5.3.1 of IS EN 17037:2018 states that *"exposure to sunlight is an important quality criterion of an interior space and can contribute to human well-being."* Table A.6 from IS EN 17037:2018 summarises the recommendation for daily sunlight exposure.

Level of recommendation for exposure to sunlight	Sunlight exposure
Minimum	1,5 h
Medium	3,0 h
High	4,0 h

Within the context of a domestic property, IS EN 17037:2018 states that at least one habitable space within a dwelling should receive the recommended minimum value of 1.5 hours of sunlight on the 21st of March. The test is carried out on a clear, cloud free day.

7.3 APSH & Sunlight Exposure Assessment

Based on the above criteria for both the BRE Guide/BS8206-2:2008 and IS EN 17037:2018, all main living room windows within the proposed development have been assessed with the results included in the following sections.

Please note, the "Comment" symbol in each of the tables represents the following:

BRE Guide / BS 8206-2:2008

- ✓/✓ For these locations, both the annual and winter APSH results are greater than 25% and 5% respectively.
- x / ✓ For these locations, the annual APSH results are less than the recommended values, however, the winter APSH results are greater than 5%.
- \checkmark / x For these locations, the winter APSH results are less than the recommended values, however, the annual APSH results are greater than 25%.
- x/x For these locations, both the annual and winter APSH results are less than the recommended values.

IS EN 17037:2018

- ✓ These rooms achieve the minimum 1.5 hours of recommended sunlight exposure on March 21st.
- x These rooms do not achieve the minimum 1.5 hours of recommended sunlight exposure on March 21st.



7.3.1 Block A View 1



Def		IS EN 17037:2018 Sunlight Exposure > 1.5 hrs		
Ref.	APSH Annual (%)	APSH Winter (%)	Comment	Comment
1	13.79	1.51	x / x	x
2	39.16	12.63	√/√	\checkmark
3	38.83	12.63	√/√	\checkmark
4	36.36	12.63	√/√	\checkmark
5	36.33	12.63	√/√	✓
6	37.85	12.67	√/√	✓
7	9.14	0.51	x / x	х
8	32.78	10.08	√/√	✓
9	32.00	9.94	√/√	✓
10	30.19	9.94	√/√	✓
11	31.57	10.62	√/√	✓
12	32.06	10.92	√/√	✓
13	7.04	0.31	x / x	х
14	27.73	8.29	√/√	✓
15	27.61	8.29	√/√	✓
16	28.24	8.95	√/√	\checkmark
17	28.94	9.65	√/√	✓
18	29.64	10.35	√/√	✓



7.3.2 Block A View 2



Ref.	BRE Guide / BS 8206:2008 APSH Assessment			IS EN 17037:2018 Sunlight Exposure > 1.5 hrs
Nei.	APSH Annual (%)	APSH Winter (%)	Comment	Comment
1	23.37	13.89	x /√	✓
2	38.02	14.45	√/√	\checkmark
3	16.39	11.27	x /√	\checkmark
4	30.28	11.68	√/√	\checkmark
5	15.09	10.50	x /√	\checkmark
6	24.04	10.22	x /√	\checkmark



7.3.3 Block A View 3



Def		IS EN 17037:2018 Sunlight Exposure > 1.5 hrs		
Ref.	APSH Annual (%)	APSH Winter (%)	Comment	Comment
1	20.89	2.11	x / x	х
2	23.41	3.05	x / x	х
3	25.29	3.85	√/x	x
4	0.00	0.00	x/x	х
5	18.88	0.70	x/x	x
6	18.88	0.70	x / x	x
7	18.88	0.70	x/x	x
8	16.89	1.05	x/x	x
9	20.75	1.40	x / x	x
10	21.80	1.51	x / x	x
11	0.00	0.00	x / x	x
12	18.88	0.70	x / x	x
13	18.88	0.70	x / x	x
14	18.88	0.70	x / x	x
15	12.92	0.00	x / x	x
16	17.73	0.67	x/x	x
17	20.78	1.38	x/x	x
18	0.00	0.00	x / x	x
19	18.88	0.70	x / x	х
20	18.88	0.70	x / x	х
21	18.88	0.70	x/x	х



7.3.4 Block A View 4



Def	E	IS EN 17037:2018 Sunlight Exposure > 1.5 hrs		
Ref.	APSH Annual (%)	APSH Winter (%)	Comment	Comment
1	29.57	15.41	√/√	✓
2	49.03	20.98	√/√	✓
3	47.67	20.98	√/√	✓
4	60.14	25.68	√/√	\checkmark
5	69.58	29.13	√/√	✓
6	23.83	12.87	x /√	✓
7	47.42	20.47	√/√	✓
8	37.08	14.20	√/√	✓
9	48.40	20.33	√/√	✓
10	55.90	23.69	√/√	✓
11	21.15	11.25	x /√	✓
12	37.29	14.75	√/√	✓
13	34.99	17.36	√/√	✓
14	44.01	19.28	√/√	✓
15	50.96	20.80	√/√	✓



7.3.5 Block A View 5



Def	BRE Guide / BS 8206:2008 APSH Assessment			IS EN 17037:2018 Sunlight Exposure > 1.5 hrs
Ref.	APSH Annual (%)	APSH Winter (%)	Comment	Comment
1	61.97	26.64	√/√	\checkmark
2	47.63	16.25	√/√	\checkmark
3	25.41	12.25	√/√	✓
4	55.45	22.12	√/√	✓
5	39.75	14.37	√/√	✓
6	37.95	13.01	√/√	✓
7	50.61	20.08	√/√	✓
8	35.78	13.16	√/√	✓
9	15.67	8.45	x /√	✓



7.3.6 Block B View 1



D (E	IS EN 17037:2018 Sunlight Exposure > 1.5 hrs		
Ref.	APSH Annual (%)	APSH Winter (%)	Comment	Comment
1	18.88	0.70	x / x	х
2	18.88	0.70	x / x	х
3	18.88	0.70	x / x	x
4	18.88	0.70	x / x	х
5	18.88	0.70	x / x	х
6	18.88	0.70	x / x	х
7	5.55	0.00	x / x	x
8	18.88	0.70	x / x	x
9	18.88	0.70	x / x	x
10	18.88	0.70	x / x	x
11	18.88	0.70	x / x	x
12	18.88	0.70	x / x	х
13	18.88	0.70	x / x	х
14	4.87	0.00	x / x	х
15	18.88	0.70	x / x	x
16	18.88	0.70	x / x	x
17	18.88	0.70	x / x	x
18	18.88	0.70	x / x	x
19	18.88	0.70	x / x	x



Def	E	IS EN 17037:2018 Sunlight Exposure > 1.5 hrs		
Ref.	APSH Annual (%)	APSH Winter (%)	Comment	Comment
20	18.88	0.70	x / x	х
21	4.53	0.00	x / x	х



7.3.7 Block B View 2



5 (IS EN 17037:2018 Sunlight Exposure > 1.5 hrs		
Ref.	APSH Annual (%)	APSH Winter (%)	Comment	Comment
1	30.37	14.70	√/√	✓
2	50.35	19.58	√/√	√
3	50.35	19.58	√/√	✓
4	15.78	4.42	x / x	✓
5	21.78	10.75	x /√	✓
6	50.35	19.58	√/√	✓
7	50.35	19.58	√/√	✓
8	12.62	3.77	x / x	✓
9	22.87	10.96	x /√	√
10	50.35	19.58	√/√	√
11	50.35	19.58	√/√	√
12	12.66	3.89	x / x	√



7.3.8 Block B View 3



Def	В	IS EN 17037:2018 Sunlight Exposure > 1.5 hrs		
Ref.	APSH Annual (%)	APSH Winter (%)	Comment	Comment
1	41.34	12.11	√/√	✓
2	37.32	12.37	√/√	\checkmark
3	36.22	12.42	√/√	✓
4	21.59	12.48	x /√	√
5	36.90	9.24	√/√	√
6	30.70	10.48	√/√	✓
7	30.90	10.70	√/√	✓
8	14.64	9.31	x /√	✓
9	30.30	7.20	√/√	√
10	26.55	9.17	√/√	√
11	26.59	9.15	√/√	x
12	12.55	6.92	x /√	✓



7.3.9 Block B View 4



Ref.		IS EN 17037:2018 Sunlight Exposure > 1.5 hrs		
Kel.	APSH Annual (%)	APSH Winter (%)	Comment	Comment
1	48.48	20.28	√/√	✓
2	48.56	20.28	√/√	\checkmark
3	41.57	20.15	√/√	✓
4	66.06	27.22	√/√	✓
5	70.70	29.09	√/√	\checkmark
6	67.38	25.94	√/√	✓
7	45.13	18.63	√/√	✓
8	34.99	12.41	√/√	\checkmark
9	39.96	17.44	√/√	\checkmark
10	41.60	18.95	√/√	✓
11	62.03	23.45	√/√	✓
12	56.59	20.78	√/√	\checkmark
13	17.99	8.93	x /√	✓
14	35.58	15.16	√/√	✓



Def	BRE Guide / BS 8206:2008 APSH Assessment				
Ref.	APSH Annual (%)	APSH Winter (%)	Comment	Comment	
15	35.68	14.94	√/√	✓	
16	40.16	18.55	√/√	✓	
17	46.15	19.92	√/√	~	
18	46.76	17.96	√/√	\checkmark	



7.3.10 Block B View 5



Def	I	IS EN 17037:2018 Sunlight Exposure > 1.5 hrs		
Ref.	APSH Annual (%)	APSH Winter (%)	Comment	Comment
1	43.92	17.39	√/√	\checkmark
2	28.40	13.63	√/√	✓
3	30.75	10.33	√/√	✓
4	39.57	15.72	√/√	✓
5	16.56	7.58	x /√	✓
6	30.33	10.71	√/√	\checkmark
7	13.15	4.86	x / x	\checkmark



7.3.12 Block C View 1



Def	E	IS EN 17037:2018 Sunlight Exposure > 1.5 hrs		
Ref.	APSH Annual (%)	APSH Winter (%)	Comment	Comment
1	23.83	20.42	x /√	✓
2	70.63	31.47	√/√	\checkmark
3	70.63	31.47	√/√	√
4	70.63	31.47	√/√	√
5	50.35	19.58	√/√	√
6	23.83	20.42	x /√	√
7	70.63	31.47	√/√	√
8	70.63	31.47	√/√	✓
9	70.63	31.47	√/√	✓
10	50.35	19.58	√/√	✓
11	23.83	20.42	x /√	✓
12	70.63	31.47	√/√	✓
13	70.63	31.47	√/√	✓
14	70.63	31.47	√/√	✓
15	50.35	19.58	√/√	✓
16	23.83	20.42	x /√	✓



Ref.		3	IS EN 17037:2018 Sunlight Exposure > 1.5 hrs	
Rei.	APSH Annual (%)	APSH Winter (%)	Comment	Comment
17	70.63	31.47	√/√	✓
18	70.63	31.47	√/√	√
19	70.63	31.47	√/√	\checkmark
20	50.35	19.58	√/√	√
21	70.49	31.33	√/√	√
22	70.61	31.45	√/√	√
23	70.61	31.45	√/√	\checkmark
24	70.58	31.42	√/√	\checkmark
25	50.17	19.43	√/√	\checkmark



7.3.13 Block C View 2



Def	I	IS EN 17037:2018 Sunlight Exposure > 1.5 hrs		
Ref.	APSH Annual (%)	APSH Winter (%)	Comment	Comment
1	22.74	6.32	x /√	✓
2	22.47	5.04	x /√	✓
3	20.53	4.15	x / x	х
4	17.31	2.84	x / x	х
5	19.10	1.50	x / x	х
6	6.58	0.00	x / x	х
7	3.19	0.46	x / x	х
8	11.95	0.00	x / x	х
9	18.16	0.28	x / x	х
10	20.86	1.99	x / x	х
11	11.97	0.70	x / x	х
12	12.78	0.70	x / x	х
13	13.33	0.70	x / x	х
14	16.19	0.44	x / x	х
15	14.41	0.00	x / x	X
16	0.18	0.00	x / x	X
17	0.46	0.46	x / x	x
18	5.71	0.00	x / x	x
19	14.72	0.00	x / x	x



		IS EN 17037:2018 Sunlight Exposure > 1.5 hrs		
Ref.	APSH Annual (%)	APSH Winter (%)	Comment	Comment
20	18.80	0.95	x / x	х
21	10.20	0.70	x / x	х
22	10.49	0.70	x / x	x
23	11.19	0.70	x / x	х
24	13.12	0.10	x / x	х
25	13.13	0.00	x / x	x
26	0.00	0.00	x / x	х
27	0.60	0.19	x / x	х
28	5.91	0.00	x / x	x
29	13.97	0.00	x / x	x
30	16.47	0.83	x / x	x
31	8.62	0.48	x / x	x



7.3.14 Block C View 3



D.(IS EN 17037:2018 Sunlight Exposure > 1.5 hrs		
Ref.	APSH Annual (%)	APSH Winter (%)	Comment	Comment
1	12.87	10.83	x /√	\checkmark
2	68.35	29.54	√/√	~
3	22.57	12.03	x /√	x
4	66.90	29.83	√/√	✓
5	65.30	27.91	√/√	✓
6	63.11	26.49	√/√	✓
7	15.44	9.91	x /√	\checkmark
8	66.27	28.82	√/√	✓
9	20.13	10.10	x /√	✓
10	64.52	27.88	√/√	✓
11	63.11	25.63	√/√	✓
12	62.00	25.07	√/√	✓
13	9.97	7.94	x /√	✓
14	64.85	28.29	√/√	✓
15	58.65	23.68	√/√	\checkmark
16	58.82	23.90	√/√	\checkmark
17	58.90	23.93	√/√	\checkmark
18	58.90	23.43	√/√	\checkmark
19	8.82	6.77	x /√	x



D (BRE Guide / BS 8206:2008 APSH Assessment			IS EN 17037:2018 Sunlight Exposure > 1.5 hrs
Ref.	APSH Annual (%)	APSH Winter (%)	Comment	Comment
20	62.23	28.14	\checkmark/\checkmark	✓
21	54.84	21.60	√/√	✓
22	55.43	21.99	✓ / ✓	\checkmark
23	56.60	22.97	✓ / ✓	\checkmark
24	58.80	27.08	√/√	\checkmark



7.3.15 Block D View 1



Ref.	E	IS EN 17037:2018 Sunlight Exposure > 1.5 hrs		
	APSH Annual (%)	APSH Winter (%)	Comment	Comment
1	26.40	20.55	√/√	√
2	70.63	31.47	√/√	✓
3	70.63	31.47	√/√	√
4	70.63	31.47	√/√	√
5	18.15	10.79	√/√	✓
6	26.40	20.55	x /√	√
7	70.63	31.47	√/√	√
8	70.63	31.47	√/√	√
9	70.63	31.47	√/√	√
10	16.90	10.79	x /√	✓
11	26.40	20.55	√/√	✓
12	70.63	31.47	√/√	✓
13	70.63	31.47	√/√	✓
14	70.63	31.47	√/√	✓
15	16.92	10.79	x /√	✓
16	26.40	20.55	√/√	✓
17	70.63	31.47	√/√	✓
18	70.63	31.47	√/√	✓
19	70.63	31.47	√/√	✓



Ref.		BRE Guide / BS 8206:2008 APSH Assessment		
	APSH Annual (%)	APSH Winter (%)	Comment	Comment
20	16.92	10.79	x /√	~
21	70.48	31.47	√/√	~
22	67.38	30.27	√/√	✓
23	60.98	23.48	√/√	\checkmark



7.3.16 Block D View 2



Ref.		BRE Guide / BS 8206:200 APSH Assessment	08	IS EN 17037:2018 Sunlight Exposure > 1.5 hrs		
	APSH Annual (%)	APSH Winter (%)	Comment	Comment		
1	4.69	0.02	x / x	x		
2	25.89	6.69	√/√	✓		
3	26.57	6.99	√/√	✓		
4	16.16	5.76	x /√	✓		
5	2.83	0.00	x / x	x		
6	23.34	6.53	x /√	√		
7	24.65	6.99	x /√	√		
8	16.19	5.78	x /√	√		
9	1.31	0.00	x / x	х		
10	21.46	6.53	x /√	√		
11	23.59	6.99	x /√	√		
12	16.19	5.78	x /√	√		
13	0.67	0.00	x / x	x		
14	0.49	0.49	x / x	√		
15	22.12	6.91	x /√	√		
16	16.18	5.76	x /√	√		
17	13.25	4.46	x / x	x		
18	18.04	5.80	x /√	x		



	1	BRE Guide / BS 8206:2008 APSH Assessment	Sunlight		
Ref.	APSH Annual (%)	APSH Winter (%)	Comment	Comment	
19	18.59	6.00	x /√	\checkmark	
20	21.01	6.72	x /√	\checkmark	
21	26.71	6.99	√/√	\checkmark	
22	29.34	6.99	√/√	\checkmark	



7.3.17 Block E View 1



Ref.		IS EN 17037:2018 Sunlight Exposure > 1.5 hrs		
	APSH Annual (%)	APSH Winter (%)	Comment	Comment
1	6.50	0.46	x / x	х
2	36.67	10.49	√/√	✓
3	21.99	8.73	x /√	\checkmark
4	3.76	0.21	x / x	х
5	34.65	10.49	√/√	\checkmark
6	22.09	8.72	x /√	\checkmark
7	2.44	0.30	x / x	х
8	33.00	10.49	√/√	\checkmark
9	26.03	8.86	√/√	√
10	1.62	0.30	x / x	х
11	33.84	10.49	√/√	√
12	25.80	8.86	√/√	√
13	26.28	9.86	√/√	√
14	35.03	10.49	√/√	√
15	35.95	10.49	√/√	✓



7.3.18 Block E View 2



Ref.	I	BRE Guide / BS 8206:200 APSH Assessment	08	IS EN 17037:2018 Sunlight Exposure > 1.5 hrs	
	APSH Annual (%)	APSH Winter (%)	Comment	Comment	
1	23.09	17.27	x /√	\checkmark	
2	67.94	28.83	√/√	√	
3	68.00	28.84	√/√	✓	
4	68.11	28.95	√/√	√	
5	20.80	15.48	x /√	√	
6	62.47	24.70	√/√	√	
7	62.86	24.54	√/√	√	
8	62.94	24.75	√/√	\checkmark	
9	19.91	14.43	x /√	\checkmark	
10	57.41	21.65	√/√	√	
11	55.87	19.85	√/√	√	
12	57.65	21.31	√/√	√	
13	60.77	25.66	√/√	√	
14	16.76	13.14	x /√	х	
15	49.53	16.82	√/√	√	
16	51.80	16.99	√/√	✓	
17	54.87	21.71	√/√	√	
18	52.92	24.12	√/√	✓	
19	45.10	14.03	√/√	✓	
20	46.24	13.53	√/√	✓	



Def	BRE Guide / BS 8206:2008 APSH Assessment			IS EN 17037:2018 Sunlight Exposure > 1.5 hrs
Ref.	APSH Annual (%)	APSH Winter (%)	Comment	Comment
21	47.07	15.37	√/√	✓
22	50.77	19.13	√/√	\checkmark



7.3.19 Block E View 3



Def		BRE Guide / BS 8206:20 APSH Assessment	08	IS EN 17037:2018 Sunlight Exposure > 1.5 hrs
Ref.	APSH Annual (%)	APSH Winter (%)	Comment	Comment
1	26.58	4.90	√/x	√
2	19.40	3.15	x / x	х
3	8.31	3.41	x / x	х
4	22.02	4.20	x / x	х
5	22.91	4.20	x / x	х
6	2.05	0.00	x / x	х
7	12.32	3.47	x / x	х
8	19.04	3.93	x / x	х
9	21.66	4.03	x / x	х
10	9.94	0.00	x / x	х
11	17.58	4.20	x / x	х
12	17.67	0.70	x / x	х
13	13.72	0.00	x / x	x
14	9.91	0.00	x / x	x
15	9.44	0.00	x / x	x
16	8.39	0.00	x / x	x
17	7.09	0.00	x / x	x



7.3.20 Block E View 4



Def		08	IS EN 17037:2018 Sunlight Exposure > 1.5 hrs	
Ref.	APSH Annual (%)	APSH Winter (%)	Comment	Comment
1	27.50	6.94	√/√	\checkmark
2	27.48	6.99	√/√	\checkmark
3	28.18	6.93	√/√	\checkmark
4	15.95	5.63	x /√	\checkmark
5	25.49	6.93	√/√	✓
6	25.88	6.85	√/√	✓
7	27.03	6.90	√/√	\checkmark
8	15.95	5.61	x /√	✓
9	33.02	12.59	√/√	\checkmark
10	33.59	13.08	√/√	✓
11	35.38	13.99	√/√	✓
12	45.00	12.59	√/√	\checkmark
13	25.14	6.99	√/√	\checkmark
14	25.04	6.99	√/√	\checkmark
15	25.95	6.99	√/√	\checkmark
16	15.64	5.70	x /√	\checkmark
17	30.06	11.70	√/√	\checkmark



Def	BRE Guide / BS 8206:2008 APSH Assessment			IS EN 17037:2018 Sunlight Exposure > 1.5 hrs
Ref.	APSH Annual (%)	APSH Winter (%)	Comment	Comment
18	31.43	13.01	√/√	✓
19	33.48	13.99	√/√	\checkmark
20	56.54	19.73	√/√	√
21	44.01	13.35	√/√	√
22	24.13	6.98	x /√	√
23	23.78	6.72	x /√	√
24	25.29	6.01	√/√	√
25	20.71	3.53	x / x	x



7.3.21 Block E View 5



Ref.		BRE Guide / BS 8206:200 APSH Assessment	08	IS EN 17037:2018 Sunlight Exposure > 1.5 hrs Comment ✓ ✓ ✓
Kei.	APSH Annual (%)	APSH Winter (%)	Comment	Comment
1	26.01	17.48	√/√	✓
2	61.01	26.05	√/√	✓
3	16.48	5.74	x /√	\checkmark
4	61.75	26.85	√/√	\checkmark
5	41.27	20.53	√/√	√
6	59.34	24.39	√/√	√
7	13.09	3.58	x / x	x
8	58.89	25.52	√/√	√
9	18.20	12.79	x /√	√
10	54.62	21.51	√/√	√
11	10.46	1.81	x / x	x
12	54.36	22.50	√/√	√
13	51.43	20.10	√/√	√
14	51.03	19.86	√/√	√
15	49.10	19.79	√/√	√
16	48.92	19.50	√/√	✓



7.3.22 Block F View 1



		IS EN 17037:2018 Sunlight Exposure > 1.5 hrs		
Ref.	APSH Annual (%)	APSH Winter (%)	Comment	Comment
1	16.75	4.01	x / x	√
2	46.60	16.08	√/√	√
3	46.76	16.08	√/√	√
4	46.79	16.08	√/√	√
5	46.74	16.08	√/√	✓
6	46.71	16.05	√/√	✓
7	40.54	12.24	√/√	✓
8	22.92	8.91	x /√	✓
9	14.64	2.52	x / x	x
10	41.55	13.21	√/√	√
11	42.52	13.76	√/√	✓
12	42.01	13.62	√/√	✓
13	42.35	14.25	√/√	√
14	42.18	14.01	√/√	√
15	36.70	11.22	√/√	✓
16	21.68	8.87	x /√	✓
17	13.23	1.59	x / x	x
18	40.33	12.59	√/√	√
19	38.78	12.59	√/√	✓
20	39.04	13.15	√/√	√
21	39.06	13.29	√/√	✓



Ref.	BRE Guide / BS 8206:2008 APSH Assessment			IS EN 17037:2018 Sunlight Exposure > 1.5 hrs
Rei.	APSH Annual (%)	APSH Winter (%)	Comment	Comment
22	38.42	12.59	√/√	\checkmark
23	33.77	11.19	√/√	√
24	20.84	8.87	x /√	\checkmark
25	37.75	10.58	√/√	\checkmark
26	32.86	10.31	√/√	\checkmark
27	34.49	11.71	√/√	\checkmark
28	34.60	12.13	√/√	\checkmark



7.3.23 Block F View 2



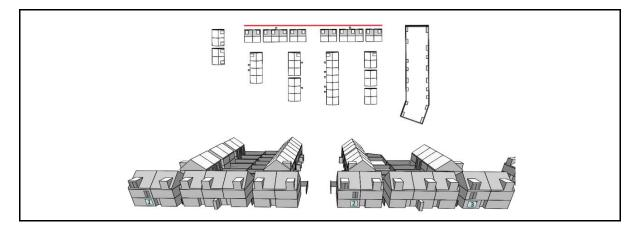
Def		IS EN 17037:2018 Sunlight Exposure > 1.5 hrs Comment ✓		
Ref.	APSH Annual (%)	APSH Winter (%)	Comment	Comment
1	25.77	13.60	√/√	√
2	44.94	16.61	√/√	✓
3	44.36	17.68	√/√	✓
4	44.33	17.95	√/√	✓
5	44.65	18.33	√/√	√
6	44.25	17.69	√/√	√
7	42.10	16.36	√/√	✓
8	43.60	16.57	√/√	✓
9	15.10	2.79	x / x	x
10	21.10	11.55	x /√	√
11	39.37	12.55	√/√	√
12	38.99	13.81	√/√	√
13	38.22	15.26	√/√	√
14	37.98	15.38	√/√	✓
15	36.39	14.16	√/√	✓
16	35.67	13.58	√/√	✓
17	37.27	13.53	√/√	✓
18	13.04	1.52	x / x	x
19	18.88	10.91	x /√	✓
20	33.46	8.63	√/√	✓
21	36.27	11.11	√/√	✓



Ref.	BRE Guide / BS 8206:2008 APSH Assessment			IS EN 17037:2018 Sunlight Exposure > 1.5 hrs
Kei.	APSH Annual (%)	APSH Winter (%)	Comment	Comment
22	33.96	12.94	√/√	\checkmark
23	33.05	13.46	√/√	\checkmark
24	30.14	11.52	√/√	\checkmark
25	31.13	12.28	√/√	√
26	31.76	11.17	√/√	√
27	11.22	0.67	x / x	x
28	31.68	8.49	√/√	✓



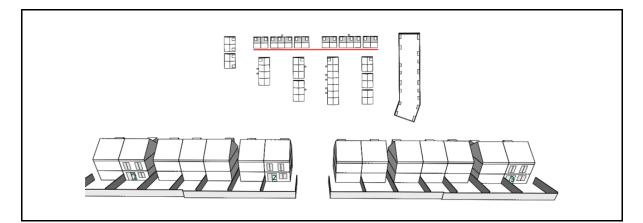
7.3.24 Block G View 1



Ref.		IS EN 17037:2018 Sunlight Exposure > 1.5 hrs		
Kei.	APSH Annual (%)	APSH Winter (%)	Comment	Comment
1	16.37	0.00	x / x	х
2	18.17	0.70	x / x	х
3	18.11	0.00	x / x	х



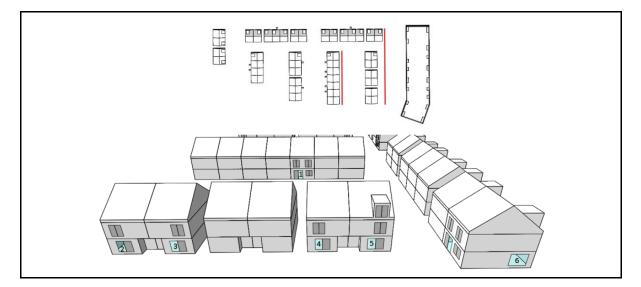
7.3.25 Block G View 2



Ref.	BRE Guide / BS 8206:2008 APSH Assessment				
Kei.	APSH Annual (%)	APSH Winter (%)	Comment	Comment	
1	49.36	11.20	√/√	\checkmark	
2	54.53	16.18	√/√	\checkmark	
3	48.78	12.26	√/√	✓	



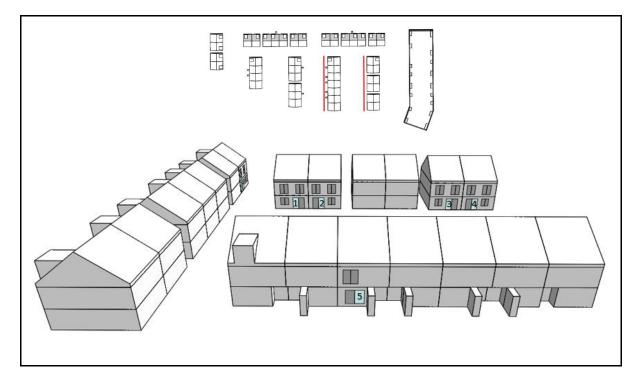
7.3.26 Block G View 3



Ref.	1	IS EN 17037:2018 Sunlight Exposure > 1.5 hrs		
Kei.	APSH Annual (%)	APSH Winter (%)	Comment	Comment
1	33.15	10.21	√/√	✓
2	34.72	16.50	√/√	✓
3	31.51	13.09	√/√	✓
4	29.86	11.10	✓/✓	\checkmark
5	29.95	11.19	√/√	\checkmark
6	34.36	9.60	✓/✓	\checkmark



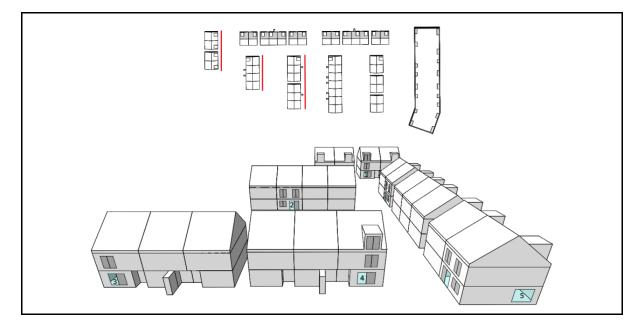
7.3.27 Block G View 4



Ref.	I	IS EN 17037:2018 Sunlight Exposure > 1.5 hrs		
Kei.	APSH Annual (%)	APSH Winter (%)	Comment	Comment
1	28.10	6.07	√/√	✓
2	30.79	8.79	√/√	\checkmark
3	30.07	7.78	√/√	✓
4	35.20	11.89	√/√	✓
5	11.91	0.13	x / x	х



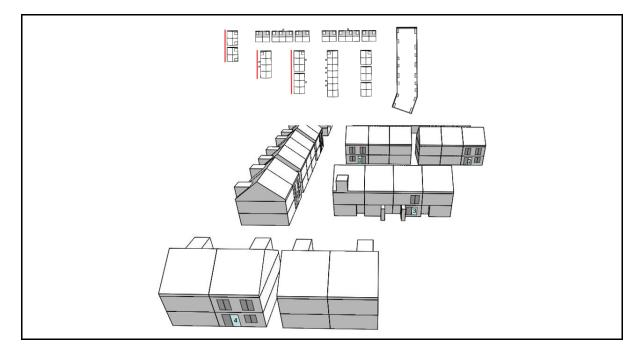
7.3.28 Block G View 5



Def		IS EN 17037:2018 Sunlight Exposure > 1.5 hrs		
Ref.	APSH Annual (%)	APSH Winter (%)	Comment	Comment
1	38.71	15.41	√/√	\checkmark
2	35.54	12.26	√/√	\checkmark
3	42.97	20.28	√/√	\checkmark
4	37.49	12.97	√/√	\checkmark
5	38.85	12.76	$\sqrt{/}$	\checkmark



7.3.29 Block G View 6



Def	1	IS EN 17037:2018 Sunlight Exposure > 1.5 hrs		
Ref.	APSH Annual (%)	APSH Winter (%)	Comment	Comment
1	28.85	6.89	√/√	\checkmark
2	39.53	11.47	√/√	\checkmark
3	44.76	16.08	√/√	\checkmark
4	40.52	11.90	√/√	\checkmark



7.4 Discussion

BRE Guide / BS 8206-2:2008

Within the BS 8206-2:2008 standard, when discussing annual probable sunlight hours regarding proposed developments, it is noted that:

"The degree of satisfaction is related to the expectation of sunlight. If a room is necessarily North facing or if the building is in a densely-built urban area, the absence of sunlight is more acceptable than when its exclusion seems arbitrary".

This is also reflected in the BRE Guide which states:

"The BS 8206-2 criterion applies to rooms of all orientations, although if a room faces significantly north of due east or west it is unlikely to be met."

Of the 441 no. points tested, 265 no. points (60%) meet the BRE recommended values over the annual period. The compliance rate increases to 73% (323 no. points) during the winter period when sunlight is most valuable. Where windows do not meet this recommendation, this is predominantly as a result of their orientation, i.e. windows facing *"significantly north of due east or west"* e.g. Block A View 3 North, Block B View 1 North, Block C View 2 North & Block E View 3 North or as a consequence of the impact of balcony projections.

Overall, the sunlight provision results to the proposed development in accordance with BRE Guide/BS 8206-2:2008 are considered satisfactory in the context of an urban environment, due to the fact that not all living rooms can face south and the inclusion of balconies.

IS EN 17037:2018

As the sunlight exposure assessment in accordance with IS EN 17037:2018 considers the orientation of the rooms similar to the BRE Guide / BS 8206-2:2008 assessment above, it can also be concluded that the criteria for rooms facing significantly north of due east or west is unlikely to be met.

Of the 441 no. points tested, 325 no. points (74%) meet the IS EN 17037:2018 sunlight exposure recommendations of greater than 1.5 hours on March 21st. Where windows do not meet this recommendation, this is predominantly as a result of their orientation, i.e. windows facing *"significantly north of due east or west"* e.g. Block A View 3 North, Block B View 1 North, Block C View 2 North & Block E View 3 North or as a consequence of the impact of balcony projections.

Overall, the sunlight provision results to the proposed development in accordance with IS EN 17037:23018 are considered satisfactory in the context of an urban environment, due to the fact that not all living rooms can face south and the inclusion of balconies. Note, the sunlight exposure results are visually represented in Appendix C.



8 Daylight to Proposed Development

This section addresses daylight provision to the proposed apartments. The purpose of the calculations is to quantify an overall percentage of units which exceeds the daylight provision recommendations. Our proposed methodology is to complete the calculations for all of the apartments and a sample of homes within the development. The objective of the design team is to maximise the number of units which exceed the minimum recommendations.

To note, a sample of the housing property types have been selected and not all as these property types do not face the same daylight issues that apartment property types do. As such a sample were chosen from the middle of rows or locations that were in close proximity to neighbouring proposed properties which would be seen as worst-case location as a check that there were no performance issues with regards to daylight.

8.1 Reference Standards

The daylight provision to the proposed development was assessed against the following standards:

- BRE Guide / BS 8206-2:2008
- IS EN 17037:2018
- BS EN 17037:2018

The following sections summarise the various requirements of each standard.

8.1.1 BRE Guide / BS 8206-2:2008

The BRE Guide states that the "advice is not mandatory and that the guide should not be seen as an instrument of planning policy". It should be noted when trying to achieve height and density within a development where deep plan, single aspect, combined living, kitchen and dining spaces exist (in some situations with a balcony in place as well), it is very difficult to achieve good levels of daylight across the whole space. Therefore, when considering the modelling approach noted above, results should be interpreted with flexibility as noted in the BRE guide:

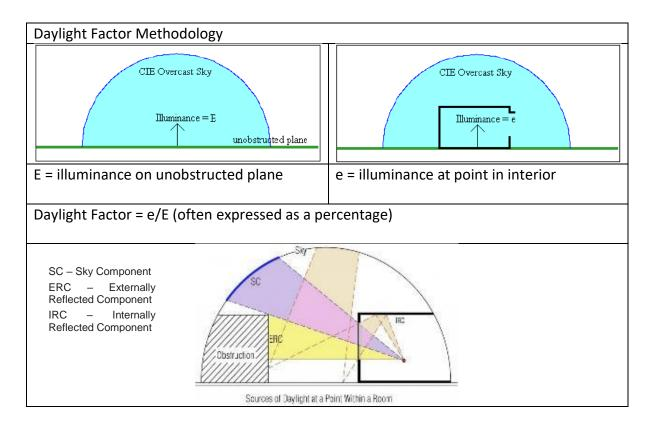
"Although it gives numerical guidelines, these should be interpreted flexibly since natural lighting is only one of many factors in site layout design."

8.1.1.1 Introduction to ADF

Daylight is constantly changing, so its level at a point in a building is usually defined as an average daylight factor (ADF).



This is the ratio of the indoor illuminance at the point in question to the outdoor unobstructed horizontal illuminance.



Both illuminances are measured under the same standard sky, a CIE overcast sky. Since the sun is in a particular position for only a short period each day, direct sunlight is excluded. Instead diffuse sunlight is used for average daylight calculations. Diffuse sunlight describes the sunlight that has been scattered by molecules and particles in the atmosphere but has still made it down to surface of the earth.

For average daylight factor there are three possible paths along which diffuse light can get into a room through glazed windows.

- 1. Light from the patch of sky visible at the point considered, is expressed as the sky component.
- 2. Light reflected from opposing exterior surfaces and then reaches the point, is expressed as the externally reflected component.
- 3. Light entering through the window but reaching the point only after reflection from internal surfaces, is expressed as the internally reflected component.

Average Daylight Factor is an average of all measured points within the space.



8.1.1.2 ADF Requirements

The BRE Guide states the following in Appendix C with respect to Average Daylight Factors (ADF):

C4 If a predominantly daylit appearance is required, then the ADF should be 5% or more if there is no supplementary electric lighting, or 2% or more if supplementary electric lighting is provided. There are additional recommendations for dwellings of 2% for kitchens, 1.5% for living rooms and 1% for bedrooms. These additional recommendations are minimum values of ADF which should be attained even if a predominantly daylit appearance is not achievable.

Therefore, the recommended Average Daylight Factors (ADF) are summarised as follows:

- Bedrooms 1.0%
- Living Rooms 1.5%
- Kitchens 2.0%

The BRE Guide does not provide explicit guidance for an open space that is a combination of Living/Kitchen/Dining (LKD) functions. However, the BS 8206-2:2008 standard states:

"Where one room serves more than one purpose, the minimum average daylight factor should be that for the room type with the highest value. For example, in a space which combines a living room and a kitchen the minimum average daylight factor should be 2%."

Although the above target is referenced within BS 8206-2:2008, it also states, "The aim of the standard is to give guidance to architects, builders and others who carry out lighting design. It is recognised that lighting is only one of many matters that influence fenestration. These include other aspects of environmental performance (such as noise, thermal equilibrium and the control of energy use), fire hazards, constructional requirements, the external appearance and the surroundings of the site. The best design for a building does not necessarily incorporate the ideal solution for any individual function. For this reason, careful judgement should be exercised when using the criteria given in the standard for other purposes, particularly town planning."

For the purposes of clarity, we have assessed all LKDs against the 2% ADF target. However, we have also assessed the LKDs against an alternative 1.5% ADF design value which is justified in the following section.



8.1.2 IS EN 17037:2018

As outlined in Section 5.1.2 of the IS EN 17037:2018 standard:

"A space is considered to provide adequate daylight if a target illuminance level is achieved across a fraction of the reference plane within a space for at least half of the daylight hours. In addition, for spaces with vertical or inclined daylight openings, a minimum target illuminance level is also to be achieved across the reference plane".

Annex A of IS EN 17037:2018 gives three levels of recommendation for the assessment of daylight provision in interior spaces which are summarised as follows:

"The three levels are: minimum, medium and high, and the <u>minimum recommendation should</u> <u>be provided</u>."

It is important to note that IS EN 17037:2018 does not provide different illuminance targets for different space types. Therefore, in the case of residential developments; bedrooms, living rooms, kitchens and combined LKDs all have the same daylight provision targets.

Table A.1 of IS EN 17037:2018 (included below) provides recommendations for daylight provision by daylight openings in vertical and inclined surfaces. Note, Table A.2 provides similar recommendations for daylight openings in horizontal surfaces, e.g. rooflights. As there are no rooflights in the proposed development, the recommendations in Table A.2 are not followed.

To achieve the minimum level of daylight provision for vertical and inclined openings as per Table A.1, the following must be achieved:

- A target illuminance (E_T) of 300 lux must be achieved on over 50% of the floor area for over 50% of the available daylight hours, <u>and</u>
- A minimum target illuminance (E_{TM}) of 100 lux must be achieved on over 95% of the floor area for over 50% of the available daylight hours.
- Both targets above must be satisfied for a space to be deemed compliant with the requirements.

Level of recommendation for vertical and inclined daylight opening	Target illuminance <i>E</i> _T lx	Fraction of space for target level Fplane,%	Minimum target illuminance E _{TM} lx	Fraction of space for minimum target level Fplane,%	Fraction of daylight hours F _{time,%}
Minimum	300	50 %	100	95 %	50 %
Medium	500	50 %	300	95 %	50 %
High	750	50 %	500	95 %	50 %
NOTE Table A.3 gives target daylight factor (D_{T}) and minimum target daylight factor (D_{TM}) corresponding to target illuminance level and minimum target illuminance, respectively, for the CEN capital cities.					

 Table A.1 — Recommendations of daylight provision by daylight openings in vertical and inclined surface



The recommendations in Table A.1 can also be expressed in terms of a daylight factor "D". Table A.3 provides the corresponding daylight factor (D) relative to a recommended target illuminance E_T (lx) and target minimum illuminance E_{TM} (lx) depending on the location for daylight openings in vertical and inclined surfaces. Note, Table A.4 provides similar target values for openings in horizontal surfaces, e.g. rooflights. As there are no rooflights in the proposed development, the recommendations in Table A.4 are not followed.

The extract from Table A.3 below is for Dublin with the daylight factor targets highlighted, i.e. to achieve the target illuminance (E_T) of 300 lux outlined in Table A.1, an equivalent target daylight factor is 2.0%. Furthermore, to achieve the minimum target illuminance (E_{TM}) of 100 lux outlined in Table A.1, an equivalent target daylight factor is 0.7%.

Table A.3 — Values of *D* for daylight openings to exceed an illuminance level of 100, 300, 500 or 750 lx for a fraction of daylight hours $F_{time,\%} = 50\%$ for 33 capitals of CEN national members

Nation	Capital ^a	Geographi cal latitude φ [°]	Median External Diffuse Illuminance E _{v,d,med}	D to exceed 100 lx	D to exceed 300 lx	D to exceed 500 lx	D to exceed 750 lx
Ireland	Dublin	53,43	14 900	0,7 %	2,0 %	3,4 %	5,0 %

Therefore, to achieve the minimum level of daylight provision for vertical and inclined openings as per Table A.3, the following must be achieved:

- A target daylight factor (D_T) of 2.0% must be achieved on over 50% of the floor area for over 50% of the available daylight hours, <u>and</u>
- A minimum target daylight factor (D_{TM}) of 0.7% must be achieved on over 95% of the floor area for over 50% of the available daylight hours.
- Both targets above must be satisfied for a space to be deemed compliant with the requirements.

There are two methods to assess daylight provision to the interior which are based on target values in either Table A.1 or Table A.3 which are summarised as follows:

<u>Method 1:</u> This calculation method uses the daylight factor targets on the reference plane as per Table A.3. The assessment is carried out on a representative day and time during the year, i.e. 21st September @ 12:00 under standard CIE overcast sky conditions.

<u>Method 2:</u> This calculation method uses the illuminance targets on the reference plane as per Table A.1. The assessment is carried out for each hour over the course of the year (8,760 hours) using a local weather file which accounts for varying sky conditions and sun positions throughout the year.



As outlined in Section 5.1.4, the verification of daylight provision can be determined using either an adequate software or on-site measurements. When using a software, "a representative model of the space is required together with the key parameters (such as any significant nearby obstructions, the assigned surface reflectance values and glazing transmissivity) that are a reasonable representation of those for the actual, completed building. This can be determined using either Method 1 or Method 2."

Based on the above criteria, the daylight provision to the proposed development has been assessed using an adequate software (i.e. IES VE), using the Method 2 climate-based approach and targeting the minimum recommended values outlined in Table A.1 of IS EN 17037:2018.

The Method 2 climate-based approach was selected as it is a far more accurate assessment method compared to Method 1. Climate based daylight modelling (CBDM) is more accurate compared to a calculation based on a single day during the year, i.e. Method 1. The amount of daylight varies throughout the year, primarily due to the sun's position, so it is essential the impact of daylight variance is properly considered. CBDM utilises an annual simulation linking location, shading, climate data (including solar intensity and cloud cover) together with the building properties. This provides a complete overview on how the daylight performance varies throughout the year due to changes in these factors.

8.1.3 BS EN 17037:2018 National Annex

In the UK, EN17037:2018 was adopted to form "BS EN 17037:2018". However, a "National Annex NA" was included which states:

"The UK committee supports the recommendations for daylight in buildings given in BS EN 17037:2018; however, it is the opinion of the UK committee that the recommendations for daylight provision in a space (see Clause A.2) may not be achievable for some buildings, particularly dwellings. The UK committee believes this could be the case for dwellings with basement rooms or those with significant external obstructions (for example, dwellings situated in a dense urban area or with tall trees outside), or for existing buildings being refurbished or converted into dwellings. This National Annex therefore provides the UK committee's guidance on minimum daylight provision in all UK dwellings."

Whereas IS EN 17037:2018 does not provide different illuminance targets for different space types, the BS EN 17037:2018 National Annex provides target illuminance values for bedrooms, living rooms and kitchens within residential developments as per Table NA.1 below. It is also important to note that as the climate in Ireland is similar to the UK, the targets outlined in the BS EN National Annex could also be applied to dwellings in Ireland.



Room type	Target illuminance E _T (lx)
Bedroom	100
Living room	150
Kitchen	200

Table NA.1 — Values of target illuminance for room types in UK dwellings

The BS National Annex also states:

"Where one room in a UK dwelling serves more than a single purpose, the UK committee recommends that the target illuminance is that for the room type with the highest value – for example, in a space that combines a living room and a kitchen the target illuminance is recommended to be 200 lx."

<u>Therefore</u>, combined LKDs are to be assessed using a 200 lux target illuminance (E_T).

Finally, the BS National Annex also states that:

"It is the opinion of the UK committee that the recommendation in Clause A.2 – that a target illuminance level should be achieved across the entire (i.e. 95 %) fraction of the reference plane within a space – need not be applied to rooms in dwellings."

Therefore, when assessing the daylight provisions in residential dwellings in accordance with BS EN 17037:2018, only the target illuminance (E_T) or target daylight factor (D_T) will be assessed for Bedrooms, Living Rooms, Kitchens (or combined LKDs) on over 50% of the floor area over 50% of the available daylight hours. The minimum target illuminance (E_{TM}) or minimum target daylight factor (D_{TM}) will not be assessed.

Based on the above criteria, the daylight provision to the proposed development has been assessed using an adequate software (i.e. IES VE), using the Method 2 climate-based approach and targeting the minimum recommended values outlined in Table NA.1 of BS EN 17037:2018.



8.2 Daylight Model Inputs

The following inputs were used in the study:

BRE Guide / BS 8206-2:2008

- Sky Conditions:
- Time (24hr):
- Date:

IS EN / BS EN 17037:2018

• Weather File: Dublin.epw (15 year average)

Standard CIE overcast sky

12:00

21 September

Common Inputs to all Standards

Working Plane Height: 0.85m
Glazing Light Transmittance: 70%
Window Frame thickness: 50 mm

The following surface reflectance values are used in the study:

Material Surface	Reflectance
External Wall – Dark & Mid	0.20
External Wall – Light	0.40
External Wall – White Render	0.50
Internal Partition	0.85
Roof	0.20
Ground	0.20
Floor/Ceiling (Floor)	0.40
Floor/Ceiling (Ceiling)	0.85



8.3 Daylight Results

The following tables summarise the daylight provision results for each block assessed against the various standards. Individual room results can be viewed in Appendix A.

The purpose of the calculations is to quantify an overall percentage of rooms which exceed the recommendations of the various standards that were assessed. The objective of the design team is to maximise the number of units which exceed the recommendations. Our proposed methodology is to complete the calculations for all of the apartments and a sample of homes within the development. The objective of the design team is to maximise the number of units which exceed the minimum recommendations.

To note, a sample of the housing property types have been selected and not all as these property types do not face the same daylight issues that apartment property types do. As such a sample were chosen from the middle of rows or locations that were in close proximity to neighbouring proposed properties which would be seen as worst-case location as a check that there were no performance issues with regards to daylight.

As outlined previously in Section 10.1.1.2, where there are combined Living/Kitchen/Dining areas (LKDs) within the development, these have been assessed as whole spaces against an initial 2% ADF target.

The results are summarised in the following tables:

Block A

The daylight provision results for Block A under the various standards are summarised below. A 99% compliance rate is achieved in accordance with the BRE Guide / BS 8206:2008 when LKDs are assessed against a 2% ADF target. Under IS EN 17037:2018 Method 2, a compliance rate of 99% is achieved which increases to 100% under BS EN 17037:2018 Method 2 National Annex.

Rooms Tested	Total No. Rooms
Total No. Bedrooms Tested	114
Total No. LKDs Tested	72
Total No. Spaces Tested	186



BRE Guide / BS 8206:2008 LKDs Assessed Against 2% ADF Target							
Room Type	Room Type Pass (No.) Pass (%) Fail (No.) Fail (%)						
No. Bedrooms 113 99% 1 1%							
No. LKDs 72 100% 0 0%							
Total No.	185	99%	1	1%			

IS EN 17037:2018 Method 2 Assessment							
Room Type Pass (No.) Pass (%) Fail (No.) Fail (%)							
No. Bedrooms	113	99%	1	1%			
No. LKDs	72	100%	0	0%			
Total No.	185	99%	1	1%			

BS EN 17037:2018 Method 2 Assessment National Annex							
Room Type Pass (No.) Pass (%) Fail (No.) Fail (%)							
No. Bedrooms	114	100%	0	0%			
No. LKDs 72 100% 0 0%							
Total No.	186	100%	0	0%			

Block B

The daylight provision results for Block B under the various standards are summarised below. An 99% compliance rate is achieved in accordance with the BRE Guide / BS 8206:2008 when LKDs are assessed against a 2% ADF target. Under IS EN 17037:2018 Method 2, a compliance rate of 99% is achieved which increases to 100% under BS EN 17037:2018 Method 2 National Annex.

Rooms Tested	No. Rooms
Total No. Bedrooms Tested	108
Total No. LKDs Tested	71
Total No. Spaces Tested	179

BRE Guide / BS 8206:2008 LKDs Assessed Against 2% ADF Target					
Room Type	pe Pass (No.) Pass (%) Fail (No.) Fail (%)				
No. Bedrooms	107	99%	1	1%	
No. LKDs	71	100%	0	0%	
Total No.	178	99%	1	1%	

IS EN 17037:2018 Method 2 Assessment					
Room TypePass (No.)Pass (%)Fail (No.)Fail (%)					
No. Bedrooms	107	99%	1	1%	
No. LKDs 71 100% 0 0%					
Total No.	178	99%	1	1%	



BS EN 17037:2018 Method 2 Assessment National Annex					
Room TypePass (No.)Pass (%)Fail (No.)Fail (%)					
No. Bedrooms	108	100%	0	0%	
No. LKDs	71	100%	0	0%	
Total No.	179	100%	0	0%	

Block C

The daylight provision results for Block C under the various standards are summarised below. An 99% compliance rate is achieved in accordance with the BRE Guide / BS 8206:2008 when LKDs are assessed against a 2% ADF target. Under IS EN 17037:2018 Method 2, a compliance rate of 99% is achieved which increases to 100% under BS EN 17037:2018 Method 2 National Annex.

Rooms Tested	No. Rooms
Total No. Bedrooms Tested	120
Total No. LKDs Tested	71
Total No. Spaces Tested	191

BRE Guide / BS 8206:2008 LKDs Assessed Against 2% ADF Target					
Room Type	Pass (No.) Pass (%) Fail (No.) Fail (%)				
No. Bedrooms	119	99%	1	1%	
No. LKDs	71	100%	0	0%	
Total No.	190	99%	1	1%	

IS EN 17037:2018 Method 2 Assessment					
Room Type	Pass (No.)	Pass (%)	Fail (No.)	Fail (%)	
No. Bedrooms	119	99%	1	1%	
No. LKDs	71	100%	0	0%	
Total No.	190	99%	1	1%	

BS EN 17037:2018 Method 2 Assessment National Annex					
Room Type	Pass (No.) Pass (%) Fail (No.) Fail (%)				
No. Bedrooms	120	100%	0	0%	
No. LKDs	71	100%	0	0%	
Total No.	191	100%	0	0%	



Block D

The daylight provision results for Block D under the various standards are summarised below. A 97% compliance rate is achieved in accordance with the BRE Guide / BS 8206:2008 when LKDs are assessed against a 2% ADF target. Under IS EN 17037:2018 Method 2 & BS EN 17037:2018 Method 2 National Annex a compliance rate of 100% is achieved.

Rooms Tested	No. Rooms
Total No. Bedrooms Tested	92
Total No. LKDs Tested	45
Total No. Spaces Tested	137

BRE Guide / BS 8206:2008 LKDs Assessed Against 2% ADF Target					
Room Type	Pass (No.)	Pass (%)	Fail (No.)	Fail (%)	
No. Bedrooms	90	98%	2	2%	
No. LKDs	43	96%	2	4%	
Total No.	133	97%	4	3%	

IS EN 17037:2018 Method 2 Assessment					
Room Type	Pass (No.)	Pass (%)	Fail (No.)	Fail (%)	
No. Bedrooms	92	100%	0	0%	
No. LKDs	45	100%	0	0%	
Total No.	137	100%	0	0%	

BS EN 17037:2018 Method 2 Assessment National Annex					
Room Type	oom Type Pass (No.) Pass (%) Fail (No.) Fail (%)				
No. Bedrooms	92	100%	0	0%	
No. LKDs	45	100%	0	0%	
Total No.	137	100%	0	0%	



Block E

The daylight provision results for Block E under the various standards are summarised below. A 96% compliance rate is achieved in accordance with the BRE Guide / BS 8206:2008 when LKDs are assessed against a 2% ADF target. Under IS EN 17037:2018 Method 2, a compliance rate of 98% is achieved which increases to 100% under BS EN 17037:2018 Method 2 National Annex.

Rooms Tested	No. Rooms
Total No. Bedrooms Tested	163
Total No. LKDs Tested	85
Total No. Spaces Tested	248

BRE Guide / BS 8206:2008 LKDs Assessed Against 2% ADF Target					
Room Type	Pass (No.) Pass (%) Fail (No.) Fail (%)				
No. Bedrooms	155	96%	8	4%	
No. LKDs	83	98%	2	2%	
Total No.	238	96%	10	4%	

IS EN 17037:2018 Method 2 Assessment					
Room Type	Pass (No.)	Pass (%)	Fail (No.)	Fail (%)	
No. Bedrooms	159	98%	4	2%	
No. LKDs	85	100%	0	0%	
Total No.	244	98%	4	2%	

BS EN 17037:2018 Method 2 Assessment National Annex					
Room TypePass (No.)Pass (%)Fail (No.)Fail (%)					
No. Bedrooms	162	99%	1	1%	
No. LKDs 85 100% 0 0%					
Total No.	247	100%	1	0%	



Block F

The daylight provision results for Block F under the various standards are summarised below. A 97% compliance rate is achieved in accordance with the BRE Guide / BS 8206:2008 when LKDs are assessed against a 2% ADF target. Under IS EN 17037:2018 Method 2, a compliance rate of 98% is achieved which increases to 100% under BS EN 17037:2018 Method 2 National Annex.

Rooms Tested	No. Rooms
Total No. Bedrooms Tested	99
Total No. LKDs Tested	58
Total No. Spaces Tested	157

BRE Guide / BS 8206:2008 LKDs Assessed Against 2% ADF Target					
Room Type	Pass (No.) Pass (%) Fail (No.) Fail (%)				
No. Bedrooms	98	99%	1	1%	
No. LKDs	55	95%	3	5%	
Total No.	153	97%	4	3%	

IS EN 17037:2018 Method 2 Assessment					
Room TypePass (No.)Pass (%)Fail (No.)Fail (%)					
No. Bedrooms	96	97%	3	3%	
No. LKDs	58	100%	0	0%	
Total No.	154	98%	3	2%	

BS EN 17037:2018 Method 2 Assessment National Annex					
Room TypePass (No.)Pass (%)Fail (No.)Fail (%)					
No. Bedrooms	99	100%	0	0%	
No. LKDs	58	100%	0	0%	
Total No.	157	100%	0	0%	



Block G

The daylight provision results for Block G under the various standards are summarised below. A 100% compliance rate is achieved in accordance with the BRE Guide / BS 8206:2008 when LKDs are assessed against a 2% ADF target. Under IS EN 17037:2018 Method 2 & BS EN 17037:2018 Method 2 National Annex a compliance rate of 100% is achieved.

Rooms Tested	No. Rooms
Total No. Bedrooms Tested	42
Total No. LKDs Tested	24
Total No. Spaces Tested	66

BRE Guide / BS 8206:2008 LKDs Assessed Against 2% ADF Target					
Room Type	Pass (No.)	Pass (%)	Fail (No.)	Fail (%)	
No. Bedrooms	42	100%	0	0%	
No. LKDs 24 100% 0 0%					
Total No.	66	100%	0	0%	

IS EN 17037:2018 Method 2 Assessment					
Room Type	Pass (No.)	Pass (%)	Fail (No.)	Fail (%)	
No. Bedrooms	42	100%	0	0%	
No. LKDs	24	100%	0	0%	
Total No.	66	100%	0	0%	

BS EN 17037:2018 Method 2 Assessment National Annex					
Room Type	oom Type Pass (No.) Pass (%) Fail (No.) Fail (%)				
No. Bedrooms	42	100%	0	0%	
No. LKDs	24	100%	0	0%	
Total No.	66	100%	0	0%	



Total for Apartment Development

The overall daylight provision results for the total development under the various standards are summarised below. An 98% compliance rate is achieved in accordance with the BRE Guide / BS 8206:2008 when LKDs are assessed against a 2% ADF target. Under IS EN 17037:2018 Method 2, a compliance rate of 99% is achieved which increases to 99.9% under BS EN 17037:2018 Method 2 National Annex.

Rooms Tested	No. Rooms
Total No. Bedrooms Tested	696
Total No. LKDs Tested	402
Total No. Spaces Tested	1,098

BRE Guide / BS 8206:2008 LKDs Assessed Against 2% ADF Target						
Room Type	Room Type Pass (No.) Pass (%) Fail (No.) Fail (%)					
No. Bedrooms	682	98%	14	2%		
No. LKDs	395	98%	7	2%		
Total No.	1,076	98%	21	2%		

IS EN 17037:2018 Method 2 Assessment					
Room Type Pass (No.) Pass (%) Fail (No.) Fail (%)					
No. Bedrooms	686	99%	10	1%	
No. LKDs	402	100%	0	0%	
Total No.	1,088	99%	10	1%	

BS EN 17037:2018 Method 2 Assessment National Annex					
Room TypePass (No.)Pass (%)Fail (No.)Fail (%)					
No. Bedrooms	695	99.9%	1	0.1%	
No. LKDs	402	100%	0	0%	
Total No.	1,097	99.9%	1	0.1%	



Total for Housing Development

The overall daylight provision results for the total development under the various standards are summarised below. An 100% compliance rate is achieved in accordance with the BRE Guide / BS 8206:2008 when LKDs are assessed against a 2% ADF target. Under IS EN 17037:2018 Method 2 & BS EN 17037:2018 Method 2 National Annex, a compliance rate of 100% is achieved.

Rooms Tested	No. Rooms
Total No. Bedrooms Tested	42
Total No. LKDs Tested	24
Total No. Spaces Tested	66

BRE Guide / BS 8206:2008 LKDs Assessed Against 2% ADF Target						
Room Type	Room Type Pass (No.) Pass (%) Fail (No.) Fail (%)					
No. Bedrooms	42	100%	0	0%		
No. LKDs	24	100%	0	0%		
Total No.	66	100%	0	0%		

IS EN 17037:2018 Method 2 Assessment					
Room TypePass (No.)Pass (%)Fail (No.)Fail (%)					
No. Bedrooms	42	100%	0	0%	
No. LKDs	24	100%	0	0%	
Total No.	66	100%	0	0%	

BS EN 17037:2018 Method 2 Assessment National Annex					
Room TypePass (No.)Pass (%)Fail (No.)Fail (%)					
No. Bedrooms	42	100%	0	0%	
No. LKDs	24	100%	0	0%	
Total No.	66	100%	0	0%	



Total for The Development

The overall daylight provision results for the total development under the various standards are summarised below. An 98% compliance rate is achieved in accordance with the BRE Guide / BS 8206:2008 when LKDs are assessed against a 2% ADF target. Under IS EN 17037:2018 Method 2, a compliance rate of 99% is achieved which increases to 99.9% under BS EN 17037:2018 Method 2 National Annex.

Rooms Tested	No. Rooms
Total No. Bedrooms Tested	738
Total No. LKDs Tested	426
Total No. Spaces Tested	1,164

BRE Guide / BS 8206:2008 LKDs Assessed Against 2% ADF Target					
Room TypePass (No.)Pass (%)Fail (No.)Fail (%)					
No. Bedrooms	724	98%	14	2%	
No. LKDs	418	98%	7	2%	
Total No.	1,142	98%	21	2%	

IS EN 17037:2018 Method 2 Assessment					
Room TypePass (No.)Pass (%)Fail (No.)Fail (%)					
No. Bedrooms	728	99%	10	1%	
No. LKDs	426	100%	0	0%	
Total No.	1,154	99%	10	1%	

BS EN 17037:2018 Method 2 Assessment National Annex					
Room TypePass (No.)Pass (%)Fail (No.)Fail (%)					
No. Bedrooms	737	99.9%	1	0.1%	
No. LKDs	426	100%	0	0%	
Total No.	1,163	99.9%	1	0.1%	



8.4 Compensatory Measures

With regards to internal daylighting, Section 6.7 of the Sustainable Urban Housing: Design Standards for New Apartments December 2020, states the following:

"Where an applicant cannot fully meet all of the requirements of the daylight provisions above, this must be clearly identified and a rationale for any alternative, compensatory design solutions must be set out, which planning authorities should apply their discretion in accepting taking account of its assessment of specific (sic). This may arise due to design constraints associated with the site or location and the balancing of that assessment against the desirability of achieving wider planning objectives. Such objectives might include securing comprehensive urban regeneration and or an effective urban design and streetscape solution."

Furthermore, Section 3.2 of the Urban Development and Building Heights: Guidelines for Planning Authorities December 2018, states the following:

Where a proposal may not be able to fully meet all the requirements of the daylight provisions above, this must be clearly identified and a rationale for any alternative, compensatory design solutions must be set out, in respect of which the planning authority or An Bord Pleanála should apply their discretion, having regard to local factors including specific site constraints and the balancing of that assessment against the desirability of achieving wider planning objectives. Such objectives might include securing comprehensive urban regeneration and or an effective urban design and streetscape solution.

Having regard to the statements above, it should be noted that throughout the design process the design team worked hard to optimise the whole development to maximise the daylight within the proposed scheme. Initial testing was producing daylight results of 91% for the 2% target. Optimisation solutions were tested which included the following:

- Increases to glazing to allow more daylight into the proposed Living/Kitchen/Dining Areas and bedrooms.
- Reconfiguration of a number of apartment layouts to improve overall natural daylight.

The introduction of the above design solutions improved the daylight to the scheme as a whole as anticipated producing final daylight results of 98% for the 2% target.

In addition to this, design features have been incorporated into the development where rooms do not achieve the daylight provision targets in accordance with the standards they were assessed against. These design features again help to balance off and compensate the lower levels of daylight measured in the applicable spaces and are summarised as follows:



- 50.0% of the apartment units (201no. of 402no.) have a floor area 10% greater than the minimum floor area requirements as required by the Design Standards (Dec 2020). Note that larger floor areas make it more difficult to achieve the recommended daylight levels. However, larger windows have been incorporated into the design which also improves the view out for the building occupants.
- 36.3% of the apartment units are dual aspect which is above the 33% minimum requirement as required by the Design Standards (Dec 2020). As a result, more apartment units than the recommended minimum will achieve quality daylight from dual-aspect orientations.
- Furthermore, an additional 2,680m2 of communal open space above the minimum requirement of 2,564m2 required by the Design Standards (Dec 2020) is proposed across the development.
- An additional c.11,930 sq.m of open space (comprising the riverside park and open space to the south of Blocks D &E) above the prescribed Public Open Space requirements attributable to this development site within Priorsland Development Area as per the Cherrywood SDZ Planning Scheme is proposed across the development which provides additional residential amenity.

To note, further results for an alternative design value were collated and can be found within Appendix B of this report. A 99% compliance rate is achieved when LKDs are assessed against this alternative 1.5% design value. Overall the quality of daylight provision across the development is high.



9 View Out

9.1 Guidance – IS EN 17037:2018

In accordance with Section 5.2.1 of IS EN 17037:2018, windows in buildings provide occupants a connection to the outdoors. It is recommended the view out should be made up of "*sky, city or landscape, and ground.*" Table A.5 summarises the recommendations for outward views from a given position within a new development.

		Parameter ^a	
Level of recommendation for view out	Horizontal sight angle	Outside distance of the view	Number of layers to be seen from at least 75 % of utilized area: - sky - landscape (urban and/or nature) - ground
Minimum	≥ 14°	≥ 6,0 m	At least landscape layer is included
Medium	≥ 28°	≥ 20,0 m	Landscape layer and one additional layer is included in the same view opening
High	≥ 54°	≥ 50,0 m	all layers are included in the same view opening
^a For a space with roo	m denth more than 4 m. it	is recommended that	t the respective sum of the view opening(s)

Table A.5 — Assessment of the view outwards from a given position

^a For a space with room depth more than 4 m, it is recommended that the respective sum of the view opening(s) dimensions is at least 1,0 m × 1,25 m (width × height).

9.2 Assessment

The View Out assessment is related to buildings such as offices or schools where seating layouts are typically fixed compared to domestic settings where an occupant can move around the space freely. In their own home occupants can choose to sit near to or even at a window which will inevitably provide the varying layers of a 'View Out' such as the ground, landscape or sky. This ability to choose their position within a domestic setting means they would always have access to a position in an apartment/house with the minimum requirements of 'View Out'. Therefore, all the properties would meet the minimum requirement as outlined in IS EN 17037:2018/ BS EN 17037:2018 National Annex.



10 Glare

10.1 Guidance – IS EN 17037:2018

In accordance with Section 5.4.1 of IS EN 17037:2018, glare is a *"negative sensation and the cause is bright areas with sufficiently greater luminance than the luminance to which the eyes are adapted to, producing annoyance, discomfort or loss in visual performance and visibility."* Daylight Glare Probability (DGP) is the metric used to assess protection from glare. Table A.7 summarises the recommendations for glare protection within a new development.

Level of recommendation for glare protection	<i>DGP</i> _{e < 5 %}
Minimum	0,45
Medium	0,40
High	0,35

Table A.7 — Proposed different levels of threshold $DGP_{e < 5\%}$ for glare protection

10.2 Assessment

As outlined in IS EN 17037:2018/ BS EN 17037:2018 National Annex, a Glare assessment is suggested in spaces where the *"expected activities are comparable to reading, writing or using display devices and the user is not able to choose freely their position and viewing direction"*. Given that occupants within a domestic setting are free to move around, on this basis a glare assessment for the proposed development has not been carried out.



11 Conclusion

The following can be concluded based on the assessments undertaken:

11.1 Shadow Analysis

The shadow analysis illustrates different shadows being cast at key times of the year (March 21st, June 21st and December 21st) for the Proposed Scheme. As there are no existing neighbouring properties the results from the study are summarised as follows based on the proposed site in isolation:

Block F and the neighbouring housing in Block G.

Overshadowing from block F is kept to a minimum on the housing in Block G and only noted within the early mornings of December and March at 0800. This positive can be attributed to the low-rise nature of the development as a whole with overshadowing like this expected in the winter months when the sun is lower in the sky. In addition, overshadowing is least noticeable during the winter months as there is a lot less sunlight available at this time of year and so the overall impact is vastly reduced.

Courtyards Within Apartment Blocks and Public Spaces

The proposed development has been well laid out to maximise sunlight potential to the courtyards associated with each of the apartment blocks and the public spaces between the buildings. This can also be said with regards to the housing.

The potential shading impact is further quantified via the "Sunlight to Amenity Spaces" section of this report.

11.2 Sunlight to Amenity Spaces

As outlined in Section 3.3.17 of the BRE Guide, for a space to appear adequately sunlit throughout the year, at least half of the garden or amenity area should receive at least 2 hours of sunlight on March 21st.

Proposed Amenity Spaces

On March 21st, 90% of the combined proposed private communal and roof top areas situated within the development site will receive at least 2 hours of sunlight over their total combined area. In addition, all individual areas tested exceed the minimum recommendations noted in the BRE Guide, achieving at least 2 hours of sunlight over 50% of their area on the 21st of March. All amenity areas provided will be quality spaces in terms of sunlight.

In addition to this the Public areas provided perform to a high standard with 82% of the area provided complying with the BRE Guide.

Page | 111



Based on the results within this report, 85% of sampled private amenity spaces (17 of 20) situated within the development site will receive at least 2 hours of sunlight on March 21st in excess of 50% of their area, complying with BRE recommendations.

It should be noted that sample plots have been selected from those with similar orientation. Then the private gardens situated in the middle and ends of plots have been selected including the worst-case locations as a sample from there. As such the within development as a whole we would expect this percentage to far higher.

The gardens that do fall below the recommended sunlight target are noted to be self-shaded (by the building they sit with) as they are north facing amenities or are impacted by the site constraint of the location on a hill. In March when the test is carried out and the sun is lower in the sky this will be more evident. These properties will perform better in the summer months when the azimuth of the sun is much higher in the sky.

11.3 Sunlight to Proposed Development

For the sunlight to proposed development assessment, two standards have been analysed: BRE Guide / BS 8206-2:2008 and IS EN 17037:2018. The results under each standard are summarised below.

BRE Guide / BS 8206-2:2008

Within the BS 8206-2:2008 standard, when discussing annual probable sunlight hours regarding proposed developments, it is noted that:

"The degree of satisfaction is related to the expectation of sunlight. If a room is necessarily North facing or if the building is in a densely-built urban area, the absence of sunlight is more acceptable than when its exclusion seems arbitrary".

This is also reflected in the BRE Guide which states:

"The BS 8206-2 criterion applies to rooms of all orientations, although if a room faces significantly north of due east or west it is unlikely to be met."

Of the 441 no. points tested, 265 no. points (60%) meet the BRE recommended values over the annual period. The compliance rate increases to 73% (323 no. points) during the winter period when sunlight is most valuable. Where windows do not meet this recommendation, this is predominantly as a result of their orientation, i.e. windows facing *"significantly north of due east or west"* e.g. Block A View 3 North, Block B View 1 North, Block C View 2 North & Block E View 3 North or as a consequence of the impact of balcony projections.



Overall, the sunlight provision results to the proposed development in accordance with BRE Guide/BS 8206-2:2008 are considered satisfactory in the context of an urban environment, due to the fact that not all living rooms can face south and the inclusion of balconies.

IS EN 17037:2018

As the sunlight exposure assessment in accordance with IS EN 17037:2018 considers the orientation of the rooms similar to the BRE Guide / BS 8206-2:2008 assessment above, it can also be concluded that the criteria for rooms facing significantly north of due east or west is unlikely to be met.

Of the 441 no. points tested, 325 no. points (74%) meet the IS EN 17037:2018 sunlight exposure recommendations of greater than 1.5 hours on March 21st. Where windows do not meet this recommendation, this is predominantly as a result of their orientation, i.e. windows facing *"significantly north of due east or west"* e.g. Block A View 3 North, Block B View 1 North, Block C View 2 North & Block E View 3 North or as a consequence of the impact of balcony projections.

Overall, the sunlight provision results to the proposed development in accordance with IS EN 17037:23018 are considered satisfactory in the context of an urban environment, due to the fact that not all living rooms can face south and the inclusion of balconies. Note, the sunlight exposure results are visually represented in Appendix C.

11.4 Daylight to Proposed Development

For the daylight to proposed development assessment, three standards have been analysed: BRE Guide / BS 8206-2:2008, IS EN 17037:2018 and BS EN 17037:2018 National Annex. The results under each standard are summarised below.

To note, a sample of the housing property types have been selected and not all as these property types do not face the same daylight issues that apartment property types do. As such a sample were chosen from the middle of rows or locations that were in close proximity to neighbouring proposed properties which would be seen as worst-case location as a check that there were no performance issues with regards to daylight.

BRE Guide / BS 8206-2:2008

Across the proposed development, 98% of the tested rooms are achieving Average Daylight Factors (ADF) in accordance with the BRE Guide / BS 8206-2:2008 when Living/Kitchen/Dining spaces are assessed as whole rooms against a 2% ADF target and Bedrooms against a 1% ADF target. The majority of rooms that are below the recommendations are located on the lower floors. However, overall the quality of daylight provision across the development can be considered high.



Compensatory Measures

With regards to internal daylighting, Section 6.7 of the Sustainable Urban Housing: Design Standards for New Apartments December 2020, states the following:

"Where an applicant cannot fully meet all of the requirements of the daylight provisions above, this must be clearly identified and a rationale for any alternative, compensatory design solutions must be set out, which planning authorities should apply their discretion in accepting taking account of its assessment of specific (sic). This may arise due to design constraints associated with the site or location and the balancing of that assessment against the desirability of achieving wider planning objectives. Such objectives might include securing comprehensive urban regeneration and or an effective urban design and streetscape solution."

Furthermore, Section 3.2 of the Urban Development and Building Heights: Guidelines for Planning Authorities December 2018, states the following:

Where a proposal may not be able to fully meet all the requirements of the daylight provisions above, this must be clearly identified and a rationale for any alternative, compensatory design solutions must be set out, in respect of which the planning authority or An Bord Pleanála should apply their discretion, having regard to local factors including specific site constraints and the balancing of that assessment against the desirability of achieving wider planning objectives. Such objectives might include securing comprehensive urban regeneration and or an effective urban design and streetscape solution.

Having regard to the statements above, it should be noted that throughout the design process the design team worked hard to optimise the whole development to maximise the daylight within the proposed scheme. Initial testing was producing daylight results of 91% for the 2% target. Optimisation solutions were tested which included the following:

- Increases to glazing to allow more daylight into the proposed Living/Kitchen/Dining Areas and bedrooms.
- Reconfiguration of a number of apartment layouts to improve overall natural daylight.

The introduction of the above design solutions improved the daylight to the scheme as a whole as anticipated producing final daylight results of 98% for the 2% target.

In addition to this, design features have been incorporated into the development where rooms do not achieve the daylight provision targets in accordance with the standards they were assessed against. These design features again help to balance off and compensate the lower levels of daylight measured in the applicable spaces and are summarised as follows:



- 50.0% of the apartment units (201no. of 402no.) have a floor area 10% greater than the minimum floor area requirements as required by the Design Standards (Dec 2020). Note that larger floor areas make it more difficult to achieve the recommended daylight levels. However, larger windows have been incorporated into the design which also improves the view out for the building occupants.
- 36.3% of the apartment units are dual aspect which is above the 33% minimum requirement as required by the Design Standards (Dec 2020). As a result, more apartment units than the recommended minimum will achieve quality daylight from dual-aspect orientations.
- Furthermore, an additional 2,680m2 of communal open space above the minimum requirement of 2,564m2 required by the Design Standards (Dec 2020) is proposed across the development.
- An additional c.11,930 sq.m of open space (comprising the riverside park and open space to the south of Blocks D &E) above the prescribed Public Open Space requirements attributable to this development site within Priorsland Development Area as per the Cherrywood SDZ Planning Scheme is proposed across the development which provides additional residential amenity.

To note, further results for an alternative design value were collated and can be found within Appendix B of this report. A 99% compliance rate is achieved when LKDs are assessed against this alternative 1.5% design value. Overall the quality of daylight provision across the development is high.

IS EN 17037:2018

It is important to note that IS EN 17037:2018 does not provide different illuminance targets for different space types. Therefore, in the case of residential developments; bedrooms, living rooms, kitchens and combined LKDs all have the same daylight provision targets.

There are two methods to assess daylight provision to the interior which are based on target values in either Table A.1 or Table A.3 of IS EN 17037:2018 which are summarised as follows:

<u>Method 1:</u> This calculation method uses the daylight factor targets on the reference plane as per Table A.3 (refer to Section 10.1.2 of this report). The assessment is carried out on a representative day and time during the year, i.e. 21st September @ 12:00 under standard CIE overcast sky conditions.

<u>Method 2:</u> This calculation method uses the illuminance targets on the reference plane as per Table A.1 (refer to Section 10.1.2 of this report). The assessment is carried out for each hour over the course of the year (8,760 hours) using a local weather file which accounts for varying sky conditions and sun positions throughout the year.



As outlined in Section 5.1.4 of the standard, the verification of daylight provision can be determined using either an adequate software or on-site measurements. When using a software, "a representative model of the space is required together with the key parameters (such as any significant nearby obstructions, the assigned surface reflectance values and glazing transmissivity) that are a reasonable representation of those for the actual, completed building. This can be determined using either Method 1 or Method 2."

Based on the above criteria, the daylight provision to the proposed development has been assessed using an adequate software (i.e. IES VE), using the Method 2 climate-based approach and targeting the minimum recommended values outlined in Table A.1 of IS EN 17037:2018.

The Method 2 climate-based approach was selected as it is a far more accurate assessment method compared to Method 1. Climate based daylight modelling (CBDM) is more accurate compared to a calculation based on a single day during the year, i.e. Method 1. The amount of daylight varies throughout the year, primarily due to the sun's position, so it is essential the impact of daylight variance is properly considered. CBDM utilises an annual simulation linking location, shading, climate data (including solar intensity and cloud cover) together with the building properties. This provides a complete overview on how the daylight performance varies throughout the year due to changes in these factors.

Across the proposed development, 99% of the tested rooms are achieving the daylight provision targets in accordance with Table A.1 of IS EN 17037:2018 using Method 2. The majority of rooms that are failing are located on the lower floors, however, overall the quality of daylight provision across the development can be considered high.

BS EN 17037:2018 National Annex

In the UK, EN17037:2018 was adopted to form "BS EN 17037:2018". However, a National Annex was included which states:

"The UK committee supports the recommendations for daylight in buildings given in BS EN 17037:2018; however, it is the opinion of the UK committee that the recommendations for daylight provision in a space (see Clause A.2) may not be achievable for some buildings, particularly dwellings. The UK committee believes this could be the case for dwellings with basement rooms or those with significant external obstructions (for example, dwellings situated in a dense urban area or with tall trees outside), or for existing buildings being refurbished or converted into dwellings. This National Annex therefore provides the UK committee's guidance on minimum daylight provision in all UK dwellings."

Whereas IS EN 17037:2018 does not provide different illuminance targets for different space types, the BS EN 17037:2018 National Annex provides target illuminance values for bedrooms, living rooms and kitchens within residential developments as per Table NA.1 (refer



to Section 10.1.3 of this report). It is also important to note that as the climate in Ireland is similar to the UK, the targets outlined in the BS EN National Annex could also be applied to dwellings in Ireland.

The BS National Annex also states:

"Where one room in a UK dwelling serves more than a single purpose, the UK committee recommends that the target illuminance is that for the room type with the highest value – for example, in a space that combines a living room and a kitchen the target illuminance is recommended to be 200 lx."

Therefore, combined LKDs were assessed using a 200 lux target illuminance (E_T).

Across the proposed development, 100% of the tested rooms are achieving the daylight provision targets in accordance with Table NA.1 of BS EN 17037:2018 using Method 2. The majority of rooms that are failing are located on the lower floors, however, overall the quality of daylight provision across the development can be considered extremely high under this standard.

11.5 View Out

The View Out assessment is related to buildings such as offices or schools where seating layouts are typically fixed compared to domestic settings where an occupant can move around the space freely. In their own home occupants can choose to sit near to or even at a window which will inevitably provide the varying layers of a 'View Out' such as the ground, landscape or sky. This ability to choose their position within a domestic setting means they would always have access to a position in the apartment with the minimum requirements of 'View Out'. Therefore, all the properties would meet the minimum requirement as outlined in IS EN 17037:2018/ BS EN 17037:2018 National Annex.

11.6 Glare

As outlined in IS EN 17037:2018/ BS EN 17037:2018 National Annex, a Glare assessment is suggested in spaces where the *"expected activities are comparable to reading, writing or using display devices and the user is not able to choose freely their position and viewing direction"*. Given that occupants within a domestic setting are free to move around, on this basis a glare assessment for the proposed development has not been carried out.



11.7 Observations

It is important to note that the recommendations within the BRE Guide itself states "although it gives numerical guidelines these should be interpreted flexibly because natural lighting is only one of many factors in site layout design", Although this is true appropriate and reasonable regard has still been taken to the BRE guide.

Whilst the results shown relate to the criteria as laid out in the BRE Guide, it is important to note that the BRE targets are guidance only and should therefore be used with flexibility and caution when dealing with different types of sites.

In addition, the foreword of BS 8206-2:2008 also states "The aim of the standard is to give guidance to architects, builders and others who carry out lighting design. It is recognised that lighting is only one of many matters that influence fenestration. These include other aspects of environmental performance (such as noise, thermal equilibrium and the control of energy use), fire hazards, constructional requirements, the external appearance and the surroundings of the site. The best design for a building does not necessarily incorporate the ideal solution for any individual function. For this reason, careful judgement needs to be exercised when using the criteria given in the standard for other purposes, particularly town planning control."

Taking all of the above information into account and based on the results from each of the assessments undertaken, the proposed development performs well when compared to the recommendations in the BRE Guide / BS 8206-2:2008, IS EN 17037:2018 and BS EN 17037:2018 National Annex. With regards to the existing properties there is a negligible impact when considering sunlight and daylight as a result of the proposed development and the proposed development itself performs well with the same regard.



12 Appendix A – Daylight Provision Results

The tables in the following sections summarise the daylight provision results for the rooms that were assessed in the proposed development. Note, within the tables the code "LKD" equates to combined Living, Kitchen, Dining area.

The results for the following daylight standards are included in each table:

- BRE Guide / BS 8206-2:2008
- IS EN 17037:2018
- BS EN 17037:2018 National Annex

Please note, the "Comment" symbol in each of the tables represents the following:

BRE Guide / BS 8206-2:2008

- ✓ These rooms have an ADF greater than the recommended minimum values (2.0% for combined L/K/Ds and 1.0% for bedrooms) as stated within the BRE Guide.
- x/✓ The ADF in these rooms falls below the BRE recommendation for a L/K/D when the whole space is assessed against the 2% ADF target. However, the whole space complies with an alternative 1.5% ADF design value.
- x The ADF in these rooms falls below the BRE recommendation for a L/K/D when the whole space is assessed against the alternative 1.5% ADF design value or in the case of Bedrooms, is less than the 1% ADF target.

IS EN 17037:2018

- ✓ These rooms achieve both the target illuminance (E_T) and minimum target illuminance (E_{TM}) over the minimum floor area requirements, i.e. 300 lux for over 50% of their floor area (E_T) and 100 lux for over 95% of their floor area (E_{TM}).
- x These rooms do not achieve both the target illuminance (E_T) and minimum target illuminance (E_{TM}) over the minimum floor area requirements.

BS EN 17037:2018 National Annex

- ✓ These rooms achieve the target illuminance (E_T) over the minimum floor area requirements, i.e. 100 lux for over 50% of bedroom floor areas, and 200 lux for over 50% of LKD floor areas.
- x These rooms do not achieve the target illuminance (E_T) over the minimum floor area requirements.

Page | 119



12.1 Daylight Provision Results

12.1.1 Block A – Level 01



Ref.	Room Activity	BRE Guide / BS 8206:2008		IS EN 17037:2018 Method 2			BS EN 17037:2018 Method 2 National Annex		
		ADF (%)	Comment	Floor Area > E _T (%)	Floor Area > E™ (%)	Comment	Floor Area > E _T (%)	Comment	
1	LKD	3.65	\checkmark	100	100	\checkmark	100	\checkmark	
2	Bedroom	3.09	\checkmark	100	100	\checkmark	100	\checkmark	
3	LKD	2.01	\checkmark	100	100	\checkmark	100	\checkmark	
4	Bedroom	1.03	\checkmark	100	100	\checkmark	100	\checkmark	
5	Bedroom	2.81	\checkmark	100	100	\checkmark	100	\checkmark	
6	Bedroom	3.85	\checkmark	100	100	\checkmark	100	\checkmark	
7	LKD	2.59	\checkmark	100	100	\checkmark	100	\checkmark	
8	LKD	3.75	\checkmark	98	100	\checkmark	100	\checkmark	
9	Bedroom	1.66	\checkmark	100	100	\checkmark	100	\checkmark	
10	Bedroom	3.96	\checkmark	100	100	\checkmark	100	\checkmark	
11	LKD	2.55	\checkmark	100	100	\checkmark	100	\checkmark	
12	Bedroom	3.09	\checkmark	100	100	\checkmark	100	\checkmark	
13	Bedroom	2.26	\checkmark	100	100	\checkmark	100	\checkmark	
14	LKD	2.06	\checkmark	100	100	\checkmark	100	\checkmark	



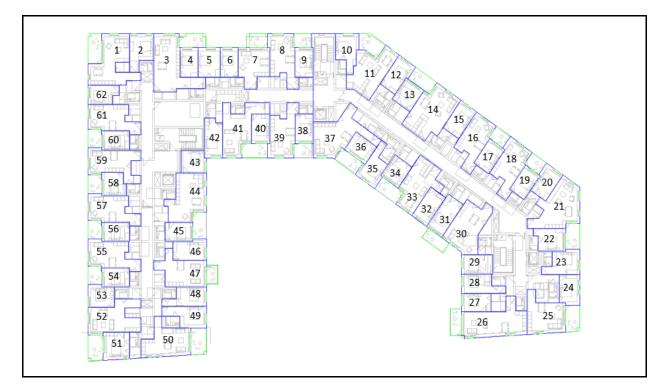
Ref.	Room Activity	BRE Guide / BS 8206:2008		IS	IS EN 17037:2018 Method 2			BS EN 17037:2018 Method 2 National Annex		
		ADF (%)	Comment	Floor Area > E _T (%)	Floor Area > Етм (%)	Comment	Floor Area > E _T (%)	Comment		
15	Bedroom	3.33	\checkmark	100	100	\checkmark	100	\checkmark		
16	LKD	2.21	\checkmark	100	100	\checkmark	100	\checkmark		
17	Bedroom	1.46	\checkmark	100	100	\checkmark	100	\checkmark		
18	LKD	2.04	\checkmark	100	100	\checkmark	100	\checkmark		
19	Bedroom	1.34	\checkmark	100	100	\checkmark	100	\checkmark		
20	Bedroom	2.68	\checkmark	100	100	\checkmark	100	\checkmark		
21	LKD	2.14	\checkmark	97	100	\checkmark	100	\checkmark		
22	Bedroom	0.71	х	10	100	х	100	\checkmark		
23	Bedroom	1.44	\checkmark	100	100	\checkmark	100	\checkmark		
24	Bedroom	2.02	\checkmark	100	100	\checkmark	100	\checkmark		
25	LKD	2.64	\checkmark	100	100	\checkmark	100	\checkmark		
26	LKD	2.27	\checkmark	100	100	\checkmark	100	\checkmark		
27	Bedroom	3.44	\checkmark	100	100	\checkmark	100	\checkmark		
28	Bedroom	2.90	\checkmark	100	100	\checkmark	100	\checkmark		
29	Bedroom	2.94	\checkmark	100	100	\checkmark	100	\checkmark		
30	LKD	2.21	\checkmark	100	100	\checkmark	100	\checkmark		
31	Bedroom	1.01	\checkmark	100	100	\checkmark	100	\checkmark		
32	Bedroom	4.29	\checkmark	100	100	\checkmark	100	\checkmark		
33	Bedroom	3.37	\checkmark	100	100	\checkmark	100	\checkmark		
34	LKD	4.51	\checkmark	100	100	\checkmark	100	\checkmark		
35	Bedroom	3.63	\checkmark	100	100	\checkmark	100	\checkmark		
36	Bedroom	1.85	\checkmark	100	100	\checkmark	100	\checkmark		
37	LKD	2.10	\checkmark	68	100	\checkmark	89	\checkmark		
38	LKD	2.97	\checkmark	100	100	\checkmark	100	\checkmark		
39	Bedroom	2.84	\checkmark	100	100	\checkmark	100	\checkmark		
40	Bedroom	1.25	\checkmark	100	100	\checkmark	100	\checkmark		
41	LKD	2.20	\checkmark	94	100	\checkmark	100	\checkmark		
42	Bedroom	2.02	\checkmark	100	100	\checkmark	100	\checkmark		
43	Bedroom	2.26	\checkmark	100	100	\checkmark	100	\checkmark		
44	LKD	2.43	\checkmark	100	100	\checkmark	100	\checkmark		
45	Bedroom	3.29	\checkmark	100	100	\checkmark	100	\checkmark		
46	LKD	2.64	\checkmark	100	100	\checkmark	100	\checkmark		
47	Bedroom	1.05	\checkmark	100	100	\checkmark	100	\checkmark		
48	Bedroom	3.00	\checkmark	100	100	\checkmark	100	\checkmark		
49	Bedroom	2.78	\checkmark	93	100	\checkmark	100	\checkmark		



Ref.	Room Activity	BRE Guide / BS 8206:2008		IS	EN 17037:20 Method 2	BS EN 17037:2018 Method 2 National Annex		
	ADF	ADF (%)	Comment	Floor Area > E⊤ (%)	Floor Area > Е _{ТМ} (%)	Comment	Floor Area > E⊤ (%)	Comment
50	LKD	2.44	\checkmark	100	100	\checkmark	100	\checkmark
51	Bedroom	2.12	\checkmark	100	100	\checkmark	100	\checkmark
52	LKD	2.24	\checkmark	96	100	\checkmark	100	\checkmark
53	Bedroom	3.07	\checkmark	100	100	\checkmark	100	\checkmark
54	Bedroom	1.11	\checkmark	100	100	\checkmark	100	\checkmark
55	LKD	2.06	\checkmark	100	100	\checkmark	100	\checkmark
56	Bedroom	1.15	\checkmark	85	100	\checkmark	100	\checkmark
57	LKD	2.04	\checkmark	54	100	\checkmark	89	\checkmark
58	Bedroom	1.15	\checkmark	85	100	\checkmark	100	\checkmark
59	LKD	2.21	\checkmark	50	100	\checkmark	69	\checkmark
60	Bedroom	1.09	\checkmark	100	100	\checkmark	100	\checkmark
61	LKD	2.37	\checkmark	91	100	\checkmark	100	\checkmark
62	Bedroom	3.35	\checkmark	100	100	\checkmark	100	\checkmark



12.1.2 Block A – Level 02



Ref.	Room Activity	BRE Guide / BS 8206:2008		IS	IS EN 17037:2018 Method 2			BS EN 17037:2018 Method 2 National Annex		
	Activity	ADF (%)	Comment	Floor Area > E _T (%)	Floor Area > E™ (%)	Comment	Floor Area > E _⊤ (%)	Comment		
1	LKD	3.47	\checkmark	100	100	\checkmark	100	\checkmark		
2	Bedroom	3.13	\checkmark	100	100	\checkmark	100	\checkmark		
3	LKD	2.13	\checkmark	100	100	\checkmark	100	\checkmark		
4	Bedroom	1.03	\checkmark	100	100	\checkmark	100	\checkmark		
5	Bedroom	2.87	\checkmark	100	100	\checkmark	100	\checkmark		
6	Bedroom	3.92	\checkmark	100	100	\checkmark	100	\checkmark		
7	LKD	2.64	\checkmark	100	100	\checkmark	100	\checkmark		
8	LKD	2.96	\checkmark	98	100	\checkmark	100	\checkmark		
9	Bedroom	1.68	\checkmark	100	100	\checkmark	100	\checkmark		
10	Bedroom	3.93	\checkmark	100	100	\checkmark	100	\checkmark		
11	LKD	2.30	\checkmark	100	100	\checkmark	100	\checkmark		
12	Bedroom	3.37	\checkmark	100	100	\checkmark	100	\checkmark		
13	Bedroom	2.29	\checkmark	100	100	\checkmark	100	\checkmark		
14	LKD	2.03	\checkmark	100	100	\checkmark	100	\checkmark		
15	Bedroom	3.39	\checkmark	100	100	\checkmark	100	\checkmark		
16	LKD	2.30	\checkmark	100	100	\checkmark	100	\checkmark		



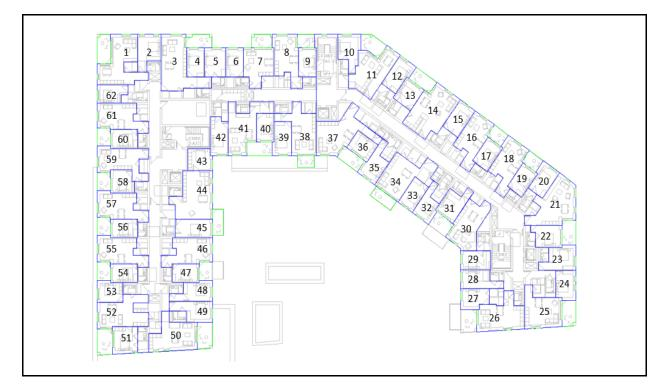
Ref.	Room Activity	BRE Guide / BS 8206:2008		IS	IS EN 17037:2018 Method 2			BS EN 17037:2018 Method 2 National Annex		
		ADF (%)	Comment	Floor Area > E _T (%)	Floor Area > Етм (%)	Comment	Floor Area > E _T (%)	Comment		
17	Bedroom	1.49	\checkmark	100	100	\checkmark	100	\checkmark		
18	LKD	2.18	\checkmark	100	100	\checkmark	100	\checkmark		
19	Bedroom	1.42	\checkmark	100	100	\checkmark	100	\checkmark		
20	Bedroom	2.98	\checkmark	100	100	\checkmark	100	\checkmark		
21	LKD	2.16	\checkmark	100	100	\checkmark	100	\checkmark		
22	Bedroom	1.01	\checkmark	50	100	\checkmark	100	\checkmark		
23	Bedroom	1.97	\checkmark	100	100	\checkmark	100	\checkmark		
24	Bedroom	2.23	\checkmark	100	100	\checkmark	100	\checkmark		
25	LKD	2.65	\checkmark	100	100	\checkmark	100	\checkmark		
26	LKD	4.48	\checkmark	100	100	\checkmark	100	\checkmark		
27	Bedroom	3.54	\checkmark	100	100	\checkmark	100	\checkmark		
28	Bedroom	3.08	\checkmark	100	100	\checkmark	100	\checkmark		
29	Bedroom	3.19	\checkmark	100	100	\checkmark	100	\checkmark		
30	LKD	2.00	\checkmark	91	100	\checkmark	100	\checkmark		
31	Bedroom	3.37	\checkmark	100	100	\checkmark	100	\checkmark		
32	Bedroom	3.11	\checkmark	100	100	\checkmark	100	\checkmark		
33	LKD	2.03	\checkmark	98	100	\checkmark	100	\checkmark		
34	Bedroom	1.43	\checkmark	100	100	\checkmark	100	\checkmark		
35	Bedroom	3.90	\checkmark	100	100	\checkmark	100	\checkmark		
36	Bedroom	2.06	\checkmark	100	100	\checkmark	100	\checkmark		
37	LKD	2.15	\checkmark	72	100	\checkmark	93	\checkmark		
38	Bedroom	1.08	\checkmark	100	100	\checkmark	100	\checkmark		
39	LKD	2.00	\checkmark	92	100	\checkmark	100	\checkmark		
40	Bedroom	1.39	\checkmark	100	100	\checkmark	100	\checkmark		
41	LKD	2.60	\checkmark	100	100	\checkmark	100	\checkmark		
42	Bedroom	2.25	\checkmark	100	100	\checkmark	100	\checkmark		
43	Bedroom	2.54	\checkmark	100	100	\checkmark	100	\checkmark		
44	LKD	2.26	\checkmark	100	100	\checkmark	100	\checkmark		
45	Bedroom	1.08	\checkmark	100	100	\checkmark	100	\checkmark		
46	Bedroom	2.92	\checkmark	100	100	\checkmark	100	\checkmark		
47	LKD	3.33	\checkmark	97	100	\checkmark	100	\checkmark		
48	Bedroom	3.13	\checkmark	100	100	\checkmark	100	\checkmark		
49	Bedroom	2.95	\checkmark	100	100	\checkmark	100	\checkmark		
50	LKD	2.76	\checkmark	100	100	\checkmark	100	\checkmark		
51	Bedroom	2.55	\checkmark	100	100	\checkmark	100	\checkmark		



Ref.	f. Room Activity	BRE Guide / BS 8206:2008		IS EN 17037:2018 Method 2			BS EN 17037:2018 Method 2 National Annex		
		ADF (%)	Comment	Floor Area > E _T (%)	Floor Area > E™ (%)	Comment	Floor Area > E _T (%)	Comment	
52	LKD	2.50	\checkmark	97	100	\checkmark	100	\checkmark	
53	Bedroom	3.10	\checkmark	100	100	\checkmark	100	\checkmark	
54	Bedroom	1.04	\checkmark	95	100	\checkmark	100	\checkmark	
55	LKD	2.41	\checkmark	92	100	\checkmark	100	\checkmark	
56	Bedroom	1.10	\checkmark	90	100	\checkmark	100	\checkmark	
57	LKD	2.60	\checkmark	88	100	\checkmark	100	\checkmark	
58	Bedroom	1.00	\checkmark	55	100	\checkmark	100	\checkmark	
59	LKD	2.30	\checkmark	83	100	\checkmark	100	\checkmark	
60	Bedroom	1.01	\checkmark	57	100	\checkmark	100	\checkmark	
61	LKD	2.03	\checkmark	96	100	\checkmark	100	\checkmark	
62	Bedroom	3.56	\checkmark	100	100	\checkmark	100	\checkmark	



12.1.3 Block A – Level 03



Ref	Room Activity	BRE Guide / BS 8206:2008		IS	IS EN 17037:2018 Method 2			BS EN 17037:2018 Method 2 National Annex		
	Activity	ADF (%)	Comment	Floor Area > E _T (%)	Floor Area > E™ (%)	Comment	Floor Area > E _⊤ (%)	Comment		
1	LKD	4.35	\checkmark	100	100	\checkmark	100	\checkmark		
2	Bedroom	3.16	\checkmark	100	100	\checkmark	100	\checkmark		
3	LKD	2.20	\checkmark	100	100	\checkmark	100	\checkmark		
4	Bedroom	1.00	\checkmark	100	100	\checkmark	100	\checkmark		
5	Bedroom	2.95	\checkmark	100	100	\checkmark	100	\checkmark		
6	Bedroom	4.00	\checkmark	100	100	\checkmark	100	\checkmark		
7	LKD	2.72	\checkmark	100	100	\checkmark	100	\checkmark		
8	LKD	3.00	\checkmark	100	100	\checkmark	100	\checkmark		
9	Bedroom	1.70	\checkmark	100	100	\checkmark	100	\checkmark		
10	Bedroom	3.94	\checkmark	100	100	\checkmark	100	\checkmark		
11	LKD	2.04	\checkmark	100	100	\checkmark	100	\checkmark		
12	Bedroom	3.17	\checkmark	100	100	\checkmark	100	\checkmark		
13	Bedroom	2.33	\checkmark	100	100	\checkmark	100	\checkmark		
14	LKD	2.03	\checkmark	100	100	\checkmark	100	\checkmark		
15	Bedroom	3.45	\checkmark	100	100	\checkmark	100	\checkmark		
16	LKD	2.47	\checkmark	94	100	\checkmark	100	\checkmark		



Ref.	Room Activity	BRE Guide / BS 8206:2008		IS	IS EN 17037:2018 Method 2			BS EN 17037:2018 Method 2 National Annex		
		ADF (%)	Comment	Floor Area > E _T (%)	Floor Area > E™ (%)	Comment	Floor Area > E _T (%)	Comment		
17	Bedroom	1.82	\checkmark	100	100	\checkmark	100	\checkmark		
18	LKD	2.34	\checkmark	100	100	\checkmark	100	\checkmark		
19	Bedroom	1.53	\checkmark	100	100	\checkmark	100	\checkmark		
20	Bedroom	3.34	\checkmark	100	100	\checkmark	100	\checkmark		
21	LKD	2.77	\checkmark	100	100	\checkmark	100	\checkmark		
22	Bedroom	1.18	\checkmark	100	100	\checkmark	100	\checkmark		
23	Bedroom	2.81	\checkmark	100	100	\checkmark	100	\checkmark		
24	Bedroom	3.74	\checkmark	100	100	\checkmark	100	\checkmark		
25	LKD	3.32	\checkmark	100	100	\checkmark	100	\checkmark		
26	LKD	2.82	\checkmark	100	100	\checkmark	100	\checkmark		
27	Bedroom	3.87	\checkmark	100	100	\checkmark	100	\checkmark		
28	Bedroom	3.21	\checkmark	100	100	\checkmark	100	\checkmark		
29	Bedroom	3.36	\checkmark	100	100	\checkmark	100	\checkmark		
30	LKD	2.00	\checkmark	100	100	\checkmark	100	\checkmark		
31	Bedroom	2.00	\checkmark	100	100	\checkmark	100	\checkmark		
32	Bedroom	4.62	\checkmark	100	100	\checkmark	100	\checkmark		
33	Bedroom	3.63	\checkmark	100	100	\checkmark	100	\checkmark		
34	LKD	4.18	\checkmark	100	100	\checkmark	100	\checkmark		
35	Bedroom	4.12	\checkmark	100	100	\checkmark	100	\checkmark		
36	Bedroom	2.24	\checkmark	100	100	\checkmark	100	\checkmark		
37	LKD	2.05	\checkmark	100	100	\checkmark	100	\checkmark		
38	LKD	3.37	\checkmark	93	100	\checkmark	100	\checkmark		
39	Bedroom	3.11	\checkmark	100	100	\checkmark	100	\checkmark		
40	Bedroom	1.57	\checkmark	100	100	\checkmark	100	\checkmark		
41	LKD	2.26	\checkmark	100	100	\checkmark	100	\checkmark		
42	Bedroom	2.52	\checkmark	100	100	\checkmark	100	\checkmark		
43	Bedroom	2.90	\checkmark	100	100	\checkmark	100	\checkmark		
44	LKD	3.09	\checkmark	100	100	\checkmark	100	\checkmark		
45	Bedroom	3.80	\checkmark	100	100	\checkmark	100	\checkmark		
46	LKD	2.33	\checkmark	100	100	\checkmark	100	\checkmark		
47	Bedroom	1.50	\checkmark	100	100	\checkmark	100	\checkmark		
48	Bedroom	3.37	\checkmark	100	100	\checkmark	100	\checkmark		
49	Bedroom	3.11	\checkmark	100	100	\checkmark	100	\checkmark		
50	LKD	2.92	\checkmark	100	100	\checkmark	100	\checkmark		
51	Bedroom	3.29	\checkmark	100	100	\checkmark	100	\checkmark		



Ref.	Room Activity	BRE Guide / BS 8206:2008		IS EN 17037:2018 Method 2			BS EN 17037:2018 Method 2 National Annex		
		ADF (%)	Comment	Floor Area > E _T (%)	Floor Area > E™ (%)	Comment	Floor Area > E _T (%)	Comment	
52	LKD	2.13	\checkmark	86	100	\checkmark	100	\checkmark	
53	Bedroom	3.69	\checkmark	100	100	\checkmark	100	\checkmark	
54	Bedroom	1.24	\checkmark	100	100	\checkmark	100	\checkmark	
55	LKD	2.11	\checkmark	92	100	\checkmark	100	\checkmark	
56	Bedroom	1.48	\checkmark	100	100	\checkmark	100	\checkmark	
57	LKD	2.16	\checkmark	100	100	\checkmark	100	\checkmark	
58	Bedroom	1.49	\checkmark	96	100	\checkmark	100	\checkmark	
59	LKD	2.11	\checkmark	85	100	\checkmark	100	\checkmark	
60	Bedroom	1.50	\checkmark	100	100	\checkmark	100	\checkmark	
61	LKD	2.20	\checkmark	100	100	\checkmark	100	\checkmark	
62	Bedroom	3.79	\checkmark	100	100	\checkmark	100	\checkmark	



12.1.4 Block B – Level 01



Ref.	Ref. Room Activity	BRE Guide / BS 8206:2008		IS	IS EN 17037:2018 Method 2			BS EN 17037:2018 Method 2 National Annex	
		ADF (%)	Comment	Floor Area > E _T (%)	Floor Area > E™ (%)	Comment	Floor Area > E _T (%)	Comment	
1	Bedroom	4.45	\checkmark	100	100	\checkmark	100	\checkmark	
2	Bedroom	3.65	\checkmark	100	100	\checkmark	100	\checkmark	
3	LKD	2.37	\checkmark	100	100	\checkmark	100	\checkmark	
4	Bedroom	1.35	\checkmark	100	100	\checkmark	100	\checkmark	
5	LKD	2.42	\checkmark	98	100	\checkmark	100	\checkmark	
6	Bedroom	1.44	\checkmark	100	100	\checkmark	100	\checkmark	
7	LKD	2.43	\checkmark	100	100	\checkmark	100	\checkmark	
8	Bedroom	1.44	\checkmark	100	100	\checkmark	100	\checkmark	
9	LKD	2.39	\checkmark	100	100	\checkmark	100	\checkmark	
10	Bedroom	1.45	\checkmark	100	100	\checkmark	100	\checkmark	
11	LKD	2.41	\checkmark	98	100	\checkmark	100	\checkmark	
12	Bedroom	1.48	\checkmark	100	100	\checkmark	100	\checkmark	
13	Bedroom	3.11	\checkmark	97	100	\checkmark	100	\checkmark	
14	LKD	2.46	\checkmark	100	100	\checkmark	100	\checkmark	
15	Bedroom	2.14	\checkmark	100	100	\checkmark	100	\checkmark	
16	LKD	3.55	\checkmark	98	100	\checkmark	100	\checkmark	



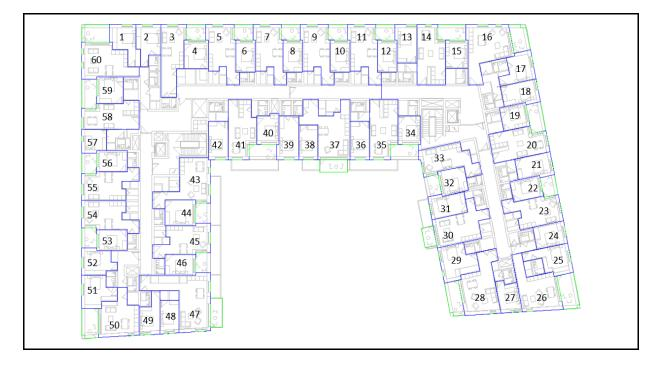
Ref.	Room Activity		Guide / 06:2008	IS	EN 17037:20 Method 2	BS EN 17037:2018 Method 2 National Annex		
		ADF (%)	Comment	Floor Area > E _T (%)	Floor Area > Етм (%)	Comment	Floor Area > E _T (%)	Comment
17	Bedroom	3.68	\checkmark	100	100	\checkmark	100	\checkmark
18	Bedroom	3.10	\checkmark	100	100	\checkmark	100	\checkmark
19	Bedroom	2.17	\checkmark	100	100	\checkmark	100	\checkmark
20	LKD	2.83	\checkmark	100	100	\checkmark	100	\checkmark
21	Bedroom	3.36	\checkmark	100	100	\checkmark	100	\checkmark
22	Bedroom	1.48	\checkmark	100	100	\checkmark	100	\checkmark
23	LKD	2.51	\checkmark	100	100	\checkmark	100	\checkmark
24	Bedroom	3.82	\checkmark	100	100	\checkmark	100	\checkmark
25	Bedroom	3.46	\checkmark	100	100	\checkmark	100	\checkmark
26	LKD	2.37	\checkmark	100	100	\checkmark	100	\checkmark
27	Bedroom	2.55	\checkmark	100	100	\checkmark	100	\checkmark
28	LKD	2.30	\checkmark	100	100	\checkmark	100	\checkmark
29	Bedroom	3.47	\checkmark	100	100	\checkmark	100	\checkmark
30	Bedroom	2.15	\checkmark	100	100	\checkmark	100	\checkmark
31	LKD	2.82	\checkmark	100	100	\checkmark	100	\checkmark
32	Bedroom	2.16	\checkmark	100	100	\checkmark	100	\checkmark
33	Bedroom	2.09	\checkmark	91	100	\checkmark	100	\checkmark
34	LKD	2.77	\checkmark	85	100	\checkmark	100	\checkmark
35	Bedroom	3.92	\checkmark	94	100	\checkmark	100	\checkmark
36	Bedroom	2.14	\checkmark	82	100	\checkmark	100	\checkmark
37	LKD	3.05	\checkmark	98	100	\checkmark	100	\checkmark
38	Bedroom	3.05	\checkmark	100	100	\checkmark	100	\checkmark
39	Bedroom	3.29	\checkmark	100	100	\checkmark	100	\checkmark
40	LKD	3.01	\checkmark	100	100	\checkmark	100	\checkmark
41	Bedroom	2.33	\checkmark	100	100	\checkmark	100	\checkmark
42	LKD	3.33	\checkmark	90	100	\checkmark	100	\checkmark
43	Bedroom	2.81	\checkmark	100	100	\checkmark	100	\checkmark
44	LKD	4.06	\checkmark	97	100	\checkmark	100	\checkmark
45	Bedroom	2.99	\checkmark	100	100	\checkmark	100	\checkmark
46	LKD	5.07	\checkmark	100	100	\checkmark	100	\checkmark
47	Bedroom	2.86	\checkmark	100	100	\checkmark	100	\checkmark
48	Bedroom	2.19	\checkmark	100	100	\checkmark	100	\checkmark
49	LKD	2.69	\checkmark	100	100	\checkmark	100	\checkmark
50	Bedroom	1.75	\checkmark	100	100	\checkmark	100	\checkmark
51	Bedroom	1.90	\checkmark	96	100	\checkmark	100	\checkmark



Ref.	Room Activity	BRE Guide / BS 8206:2008		IS	EN 17037:20 Method 2	BS EN 17037:2018 Method 2 National Annex		
	Activity	ADF (%)	Comment	Floor Area > E _T (%)	Floor Area > E™ (%)	Comment	Floor Area > E _T (%)	Comment
52	Bedroom	0.71	х	14	100	х	100	\checkmark
53	LKD	2.67	\checkmark	72	100	\checkmark	90	\checkmark
54	LKD	2.17	\checkmark	87	100	\checkmark	100	\checkmark
55	Bedroom	1.00	\checkmark	100	100	\checkmark	100	\checkmark
56	Bedroom	2.22	\checkmark	100	100	\checkmark	100	\checkmark
57	LKD	2.23	\checkmark	62	100	\checkmark	100	\checkmark
58	Bedroom	1.23	\checkmark	100	100	\checkmark	100	\checkmark
59	LKD	3.13	\checkmark	100	100	\checkmark	100	\checkmark



12.1.5 Block B – Level 02



Ref.	Room Activity		Guide / 06:2008	IS	EN 17037:20 Method 2	BS EN 17037:2018 Method 2 National Annex		
	Activity	ADF (%)	Comment	Floor Area > E _T (%)	Floor Area > E™ (%)	Comment	Floor Area > E _T (%)	Comment
1	Bedroom	3.30	\checkmark	100	100	\checkmark	100	\checkmark
2	Bedroom	3.69	\checkmark	100	100	\checkmark	100	\checkmark
3	LKD	2.41	\checkmark	100	100	\checkmark	100	\checkmark
4	Bedroom	1.83	\checkmark	100	100	\checkmark	100	\checkmark
5	LKD	2.46	\checkmark	97	100	\checkmark	100	\checkmark
6	Bedroom	1.47	\checkmark	100	100	\checkmark	100	\checkmark
7	LKD	2.47	\checkmark	100	100	\checkmark	100	\checkmark
8	Bedroom	1.47	\checkmark	100	100	\checkmark	100	\checkmark
9	LKD	2.43	\checkmark	100	100	\checkmark	100	\checkmark
10	Bedroom	1.47	\checkmark	100	100	\checkmark	100	\checkmark
11	LKD	2.46	\checkmark	98	100	\checkmark	100	\checkmark
12	Bedroom	1.50	\checkmark	100	100	\checkmark	100	\checkmark
13	Bedroom	3.16	\checkmark	97	100	\checkmark	100	\checkmark
14	LKD	2.56	\checkmark	100	100	\checkmark	100	\checkmark
15	Bedroom	2.18	\checkmark	100	100	\checkmark	100	\checkmark
16	LKD	3.57	\checkmark	98	100	\checkmark	100	\checkmark
17	Bedroom	3.72	\checkmark	100	100	\checkmark	100	\checkmark



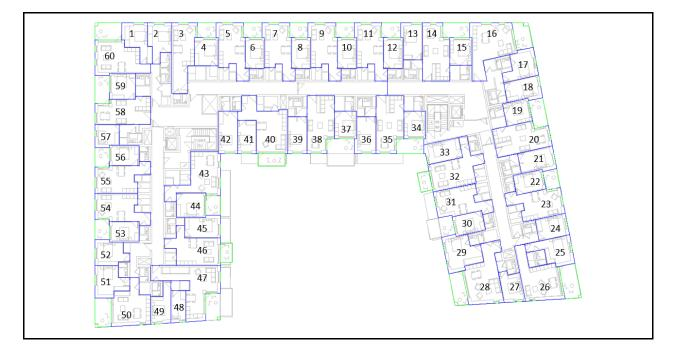
Ref.	Room Activity		Guide / 06:2008	IS	EN 17037:20 Method 2	BS EN 17037:2018 Method 2 National Annex		
		ADF (%)	Comment	Floor Area > E _T (%)	Floor Area > Етм (%)	Comment	Floor Area > E _T (%)	Comment
18	Bedroom	3.14	\checkmark	100	100	\checkmark	100	\checkmark
19	Bedroom	2.19	\checkmark	100	100	\checkmark	100	\checkmark
20	LKD	2.46	\checkmark	100	100	\checkmark	100	\checkmark
21	Bedroom	3.30	\checkmark	100	100	\checkmark	100	\checkmark
22	Bedroom	1.47	\checkmark	100	100	\checkmark	100	\checkmark
23	LKD	2.47	\checkmark	100	100	\checkmark	100	\checkmark
24	Bedroom	3.86	\checkmark	100	100	\checkmark	100	\checkmark
25	Bedroom	3.49	\checkmark	100	100	\checkmark	100	\checkmark
26	LKD	2.62	\checkmark	100	100	\checkmark	100	\checkmark
27	Bedroom	2.96	\checkmark	100	100	\checkmark	100	\checkmark
28	LKD	2.09	\checkmark	100	100	\checkmark	100	\checkmark
29	Bedroom	3.63	\checkmark	100	100	\checkmark	100	\checkmark
30	LKD	3.32	\checkmark	98	100	\checkmark	100	\checkmark
31	Bedroom	2.91	\checkmark	100	100	\checkmark	100	\checkmark
32	Bedroom	1.93	\checkmark	100	100	\checkmark	100	\checkmark
33	LKD	2.42	\checkmark	94	100	\checkmark	100	\checkmark
34	Bedroom	1.51	\checkmark	100	100	\checkmark	100	\checkmark
35	LKD	2.30	\checkmark	80	100	\checkmark	100	\checkmark
36	Bedroom	3.06	\checkmark	100	100	\checkmark	100	\checkmark
37	LKD	3.79	\checkmark	88	100	\checkmark	100	\checkmark
38	Bedroom	3.83	\checkmark	100	100	\checkmark	100	\checkmark
39	Bedroom	2.72	\checkmark	100	100	\checkmark	100	\checkmark
40	Bedroom	1.10	\checkmark	100	100	\checkmark	100	\checkmark
41	LKD	2.37	\checkmark	94	100	\checkmark	100	\checkmark
42	Bedroom	2.59	\checkmark	100	100	\checkmark	100	\checkmark
43	LKD	3.23	\checkmark	100	100	\checkmark	100	\checkmark
44	Bedroom	1.34	\checkmark	100	100	\checkmark	100	\checkmark
45	LKD	2.10	\checkmark	93	100	\checkmark	100	\checkmark
46	Bedroom	1.15	\checkmark	100	100	\checkmark	100	\checkmark
47	LKD	4.71	\checkmark	86	100	\checkmark	100	\checkmark
48	Bedroom	3.34	\checkmark	100	100	\checkmark	100	\checkmark
49	Bedroom	3.05	\checkmark	100	100	\checkmark	100	\checkmark
50	LKD	2.80	\checkmark	100	100	\checkmark	100	\checkmark
51	Bedroom	2.38	\checkmark	100	100	\checkmark	100	\checkmark
52	Bedroom	2.63	\checkmark	100	100	\checkmark	100	\checkmark



Ref.	Room Activity	BRE Guide / BS 8206:2008		IS	EN 17037:20 Method 2	BS EN 17037:2018 Method 2 National Annex		
	Activity	ADF (%)	Comment	Floor Area > E _T (%)	Floor Area > E™ (%)	Comment	Floor Area > E _T (%)	Comment
53	Bedroom	1.00	\checkmark	57	100	\checkmark	100	\checkmark
54	LKD	2.42	\checkmark	97	100	\checkmark	100	\checkmark
55	LKD	2.57	\checkmark	92	100	\checkmark	100	\checkmark
56	Bedroom	1.00	\checkmark	62	100	\checkmark	100	\checkmark
57	Bedroom	2.47	\checkmark	100	100	\checkmark	100	\checkmark
58	LKD	2.42	\checkmark	100	100	\checkmark	100	\checkmark
59	Bedroom	1.44	\checkmark	100	100	\checkmark	100	\checkmark
60	LKD	3.15	\checkmark	100	100	\checkmark	100	\checkmark



12.1.6 Block B – Level 03



Ref.	Room Activity		Guide / 06:2008	IS	EN 17037:20 Method 2	BS EN 17037:2018 Method 2 National Annex		
	, neutroly	ADF (%)	Comment	Floor Area > E⊤ (%)	Floor Area > E™ (%)	Comment	Floor Area > E _⊤ (%)	Comment
1	Bedroom	3.68	\checkmark	100	100	\checkmark	100	\checkmark
2	Bedroom	3.72	\checkmark	100	100	\checkmark	100	\checkmark
3	LKD	2.14	\checkmark	100	100	\checkmark	100	\checkmark
4	Bedroom	1.39	\checkmark	100	100	\checkmark	100	\checkmark
5	LKD	2.60	\checkmark	98	100	\checkmark	100	\checkmark
6	Bedroom	1.95	\checkmark	100	100	\checkmark	100	\checkmark
7	LKD	2.61	\checkmark	100	100	\checkmark	100	\checkmark
8	Bedroom	1.95	\checkmark	100	100	\checkmark	100	\checkmark
9	LKD	2.56	\checkmark	100	100	\checkmark	100	\checkmark
10	Bedroom	1.95	\checkmark	100	100	\checkmark	100	\checkmark
11	LKD	2.59	\checkmark	98	100	\checkmark	100	\checkmark
12	Bedroom	2.00	\checkmark	100	100	\checkmark	100	\checkmark
13	Bedroom	3.20	\checkmark	97	100	\checkmark	100	\checkmark
14	LKD	2.46	\checkmark	100	100	\checkmark	100	\checkmark
15	Bedroom	2.20	\checkmark	100	100	\checkmark	100	\checkmark
16	LKD	3.95	\checkmark	98	100	\checkmark	100	\checkmark
17	Bedroom	3.96	\checkmark	100	100	\checkmark	100	\checkmark
18	Bedroom	3.15	\checkmark	100	100	\checkmark	100	\checkmark



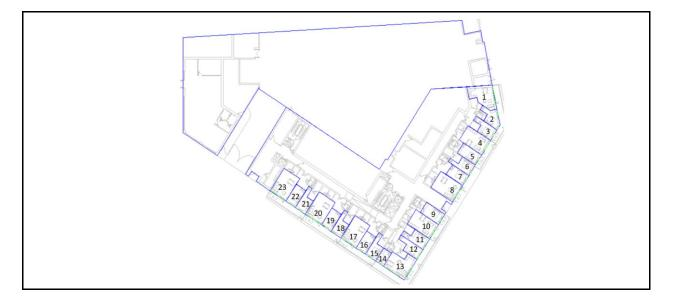
Ref.	Room Activity		Guide / 06:2008	IS	EN 17037:20 Method 2	BS EN 17037:2018 Method 2 National Annex		
		ADF (%)	Comment	Floor Area > Ε _τ (%)	Floor Area > E™ (%)	Comment	Floor Area > E _T (%)	Comment
19	Bedroom	2.21	\checkmark	100	100	\checkmark	100	\checkmark
20	LKD	2.44	\checkmark	100	100	\checkmark	100	\checkmark
21	Bedroom	3.32	\checkmark	100	100	\checkmark	100	\checkmark
22	Bedroom	1.94	\checkmark	100	100	\checkmark	100	\checkmark
23	LKD	2.60	\checkmark	100	100	\checkmark	100	\checkmark
24	Bedroom	3.89	\checkmark	100	100	\checkmark	100	\checkmark
25	Bedroom	3.52	\checkmark	100	100	\checkmark	100	\checkmark
26	LKD	3.18	\checkmark	100	100	\checkmark	100	\checkmark
27	Bedroom	3.41	\checkmark	100	100	\checkmark	100	\checkmark
28	LKD	2.85	\checkmark	100	100	\checkmark	100	\checkmark
29	Bedroom	3.72	\checkmark	100	100	\checkmark	100	\checkmark
30	Bedroom	1.90	\checkmark	100	100	\checkmark	100	\checkmark
31	LKD	2.08	\checkmark	96	100	\checkmark	100	\checkmark
32	LKD	3.38	\checkmark	97	100	\checkmark	100	\checkmark
33	Bedroom	1.57	\checkmark	100	100	\checkmark	100	\checkmark
34	Bedroom	1.83	\checkmark	100	100	\checkmark	100	\checkmark
35	LKD	2.10	\checkmark	100	100	\checkmark	100	\checkmark
36	Bedroom	3.25	\checkmark	100	100	\checkmark	100	\checkmark
37	Bedroom	2.65	\checkmark	100	100	\checkmark	100	\checkmark
38	LKD	2.06	\checkmark	100	100	\checkmark	100	\checkmark
39	Bedroom	3.33	\checkmark	100	100	\checkmark	100	\checkmark
40	LKD	4.35	\checkmark	89	100	\checkmark	100	\checkmark
41	Bedroom	3.63	\checkmark	100	100	\checkmark	100	\checkmark
42	Bedroom	2.49	\checkmark	100	100	\checkmark	100	\checkmark
43	LKD	2.97	\checkmark	100	100	\checkmark	100	\checkmark
44	Bedroom	2.13	\checkmark	100	100	\checkmark	100	\checkmark
45	Bedroom	3.22	\checkmark	100	100	\checkmark	100	\checkmark
46	LKD	3.42	\checkmark	92	100	\checkmark	100	\checkmark
47	LKD	2.84	\checkmark	82	100	\checkmark	100	\checkmark
48	Bedroom	2.28	\checkmark	100	100	\checkmark	100	\checkmark
49	Bedroom	3.48	\checkmark	100	100	\checkmark	100	\checkmark
50	LKD	2.77	\checkmark	100	100	\checkmark	100	\checkmark
51	Bedroom	3.03	\checkmark	100	100	\checkmark	100	\checkmark
52	Bedroom	3.35	\checkmark	100	100	\checkmark	100	\checkmark
53	Bedroom	1.62	\checkmark	100	100	\checkmark	100	\checkmark



Ref.	Room Activity		Guide / 06:2008	IS	EN 17037:20 Method 2	BS EN 17037:2018 Method 2 National Annex		
		ADF (%)	Comment	Floor Area > Ε _τ (%)	Floor Area > Е _{тм} (%)	Comment	Floor Area > E⊤ (%)	Comment
54	LKD	2.32	\checkmark	86	100	\checkmark	100	\checkmark
55	LKD	2.26	\checkmark	91	96	\checkmark	100	\checkmark
56	Bedroom	1.16	\checkmark	95	100	\checkmark	100	\checkmark
57	Bedroom	2.69	\checkmark	100	100	\checkmark	100	\checkmark
58	LKD	2.07	\checkmark	97	100	\checkmark	100	\checkmark
59	Bedroom	1.63	\checkmark	100	100	\checkmark	100	\checkmark
60	LKD	3.66	\checkmark	100	100	\checkmark	100	\checkmark



12.1.7 Block C – Level 00



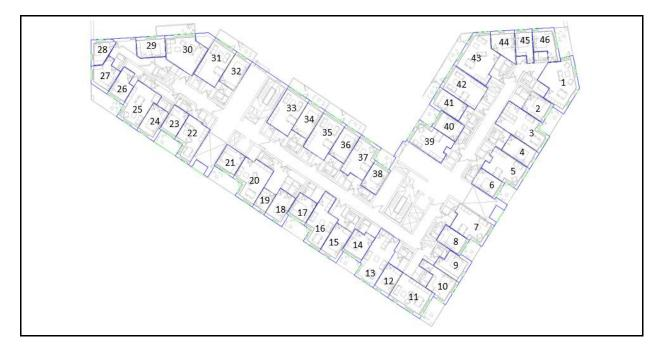
Ref.	Room Activity		Guide / 06:2008	IS	EN 17037:20 Method 2	BS EN 17037:2018 Method 2 National Annex		
	, , ,	ADF (%)	Comment	Floor Area > E⊤ (%)	Floor Area > Е _{тм} (%)	Comment	Floor Area > E⊤ (%)	Comment
1	LKD	5.88	\checkmark	100	100	\checkmark	100	\checkmark
2	Bedroom	5.89	\checkmark	100	100	\checkmark	100	\checkmark
3	Bedroom	2.23	\checkmark	100	100	\checkmark	100	\checkmark
4	LKD	4.26	\checkmark	100	100	\checkmark	100	\checkmark
5	Bedroom	3.18	\checkmark	100	100	\checkmark	100	\checkmark
6	Bedroom	2.42	\checkmark	100	100	\checkmark	100	\checkmark
7	Bedroom	3.88	\checkmark	100	100	\checkmark	100	\checkmark
8	LKD	5.10	\checkmark	100	100	\checkmark	100	\checkmark
9	Bedroom	3.25	\checkmark	100	100	\checkmark	100	\checkmark
10	LKD	3.80	\checkmark	100	100	\checkmark	100	\checkmark
11	Bedroom	1.93	\checkmark	100	100	\checkmark	100	\checkmark
12	Bedroom	3.94	\checkmark	100	100	\checkmark	100	\checkmark
13	LKD	7.59	\checkmark	100	100	\checkmark	100	\checkmark
14	Bedroom	2.82	\checkmark	100	100	\checkmark	100	\checkmark
15	Bedroom	3.92	\checkmark	100	100	\checkmark	100	\checkmark
16	Bedroom	1.72	\checkmark	100	100	\checkmark	100	\checkmark
17	LKD	3.68	\checkmark	100	100	\checkmark	100	\checkmark
18	Bedroom	1.90	\checkmark	100	100	\checkmark	100	\checkmark
19	Bedroom	3.20	\checkmark	100	100	\checkmark	100	\checkmark
20	LKD	4.07	\checkmark	100	100	\checkmark	100	\checkmark



Ref.	Room Activity	BRE Guide / BS 8206:2008		IS	EN 17037:20 Method 2	BS EN 17037:2018 Method 2 National Annex		
	,	ADF (%)	Comment	Floor Area > Ετ (%)	Floor Area > Етм (%)	Comment	Floor Area > E⊤ (%)	Comment
21	Bedroom	2.20	\checkmark	100	100	\checkmark	100	\checkmark
22	Bedroom	1.68	\checkmark	100	100	\checkmark	100	\checkmark
23	LKD	2.89	\checkmark	100	100	\checkmark	100	\checkmark



12.1.8 Block C – Level 01



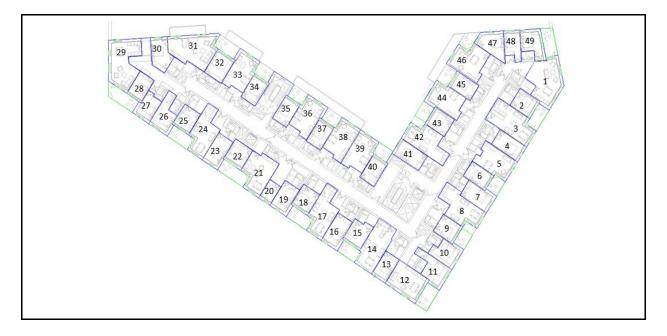
Ref.	Room Activity		Guide / 06:2008	IS	EN 17037:20 Method 2	BS EN 17037:2018 Method 2 National Annex		
	/ curry	ADF (%)	Comment	Floor Area > E⊤ (%)	Floor Area > E™ (%)	Comment	Floor Area > E _⊤ (%)	Comment
1	LKD	3.49	\checkmark	100	100	\checkmark	100	\checkmark
2	Bedroom	1.66	\checkmark	100	100	\checkmark	100	\checkmark
3	LKD	2.00	\checkmark	100	100	\checkmark	100	\checkmark
4	Bedroom	1.65	\checkmark	100	100	\checkmark	100	\checkmark
5	LKD	2.22	\checkmark	100	100	\checkmark	100	\checkmark
6	Bedroom	1.43	\checkmark	100	100	\checkmark	100	\checkmark
7	LKD	2.30	\checkmark	100	100	\checkmark	100	\checkmark
8	Bedroom	1.41	\checkmark	100	100	\checkmark	100	\checkmark
9	Bedroom	1.81	\checkmark	100	100	\checkmark	100	\checkmark
10	Bedroom	3.54	\checkmark	100	100	\checkmark	100	\checkmark
11	LKD	3.87	\checkmark	100	100	\checkmark	100	\checkmark
12	Bedroom	1.64	\checkmark	100	100	\checkmark	100	\checkmark
13	LKD	2.01	\checkmark	100	100	\checkmark	100	\checkmark
14	Bedroom	1.09	\checkmark	100	100	\checkmark	100	\checkmark
15	Bedroom	1.34	\checkmark	100	100	\checkmark	100	\checkmark
16	LKD	2.25	\checkmark	100	100	\checkmark	100	\checkmark
17	Bedroom	1.26	\checkmark	100	100	\checkmark	100	\checkmark
18	Bedroom	1.35	\checkmark	100	100	\checkmark	100	\checkmark



Ref.	Room Activity		Guide / 06:2008	IS	EN 17037:20 Method 2	18	Metł	037:2018 1od 2 Il Annex
	Activity	ADF (%)	Comment	Floor Area > E⊤ (%)	Floor Area > Етм (%)	Comment	Floor Area > E⊤ (%)	Comment
19	Bedroom	2.13	\checkmark	100	100	\checkmark	100	\checkmark
20	LKD	2.22	\checkmark	100	100	\checkmark	100	\checkmark
21	Bedroom	1.53	\checkmark	100	100	\checkmark	100	\checkmark
22	LKD	2.09	\checkmark	100	100	\checkmark	100	\checkmark
23	Bedroom	1.30	\checkmark	100	100	\checkmark	100	\checkmark
24	Bedroom	2.62	\checkmark	100	100	\checkmark	100	\checkmark
25	LKD	2.21	\checkmark	100	100	\checkmark	100	\checkmark
26	Bedroom	1.18	\checkmark	100	100	\checkmark	100	\checkmark
27	Bedroom	2.97	\checkmark	100	100	\checkmark	100	\checkmark
28	Bedroom	4.61	\checkmark	100	100	\checkmark	100	\checkmark
29	Bedroom	1.98	\checkmark	100	100	\checkmark	100	\checkmark
30	LKD	2.38	\checkmark	100	100	\checkmark	100	\checkmark
31	LKD	3.09	\checkmark	100	100	\checkmark	100	\checkmark
32	Bedroom	2.41	\checkmark	100	100	\checkmark	100	\checkmark
33	LKD	3.14	\checkmark	100	100	\checkmark	100	\checkmark
34	Bedroom	2.30	\checkmark	100	100	\checkmark	100	\checkmark
35	LKD	2.97	\checkmark	100	100	\checkmark	100	\checkmark
36	Bedroom	2.15	\checkmark	100	100	\checkmark	100	\checkmark
37	LKD	2.33	\checkmark	100	100	\checkmark	100	\checkmark
38	Bedroom	0.76	х	39	100	х	100	\checkmark
39	LKD	2.00	\checkmark	100	100	\checkmark	100	\checkmark
40	Bedroom	1.00	\checkmark	90	100	\checkmark	100	\checkmark
41	Bedroom	2.70	\checkmark	100	100	\checkmark	100	\checkmark
42	LKD	2.84	\checkmark	100	100	\checkmark	100	\checkmark
43	LKD	3.56	\checkmark	100	100	\checkmark	100	\checkmark
44	Bedroom	1.14	\checkmark	100	100	\checkmark	100	\checkmark
45	Bedroom	2.38	\checkmark	100	100	\checkmark	100	\checkmark
46	Bedroom	3.33	\checkmark	100	100	\checkmark	100	\checkmark



12.1.9 Block C – Level 02



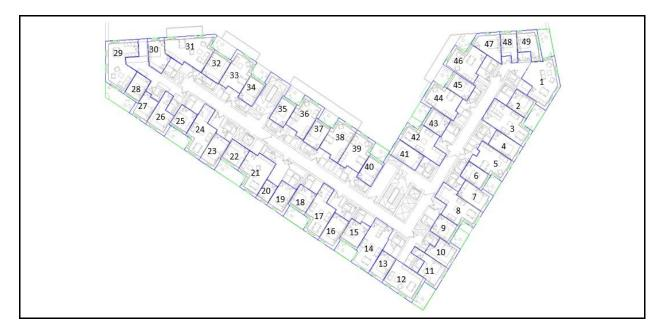
Ref.	Room Activity	BRE Guide / BS 8206:2008		IS	EN 17037:20 Method 2	BS EN 17037:2018 Method 2 National Annex		
		ADF (%)	Comment	Floor Area > E _T (%)	Floor Area > E™ (%)	Comment	Floor Area > E⊤ (%)	Comment
1	Bedroom	3.49	\checkmark	100	100	\checkmark	100	\checkmark
2	Bedroom	1.69	\checkmark	100	100	\checkmark	100	\checkmark
3	LKD	2.07	\checkmark	100	100	\checkmark	100	\checkmark
4	Bedroom	1.67	\checkmark	100	100	\checkmark	100	\checkmark
5	LKD	2.24	\checkmark	100	100	\checkmark	100	\checkmark
6	Bedroom	1.44	\checkmark	100	100	\checkmark	100	\checkmark
7	Bedroom	1.62	\checkmark	100	100	\checkmark	100	\checkmark
8	LKD	2.35	\checkmark	100	100	\checkmark	100	\checkmark
9	Bedroom	1.82	\checkmark	100	100	\checkmark	100	\checkmark
10	Bedroom	1.83	\checkmark	100	100	\checkmark	100	\checkmark
11	Bedroom	3.60	\checkmark	100	100	\checkmark	100	\checkmark
12	LKD	4.00	\checkmark	100	100	\checkmark	100	\checkmark
13	Bedroom	1.74	\checkmark	100	100	\checkmark	100	\checkmark
14	LKD	2.10	\checkmark	87	100	\checkmark	100	\checkmark
15	Bedroom	1.33	\checkmark	100	100	\checkmark	100	\checkmark
16	Bedroom	1.31	\checkmark	100	100	\checkmark	100	\checkmark
17	LKD	2.22	\checkmark	100	100	\checkmark	100	\checkmark
18	Bedroom	1.39	\checkmark	100	100	\checkmark	100	\checkmark
19	Bedroom	1.60	\checkmark	100	100	\checkmark	100	\checkmark



Ref.	Room Activity	BRE Guide / BS 8206:2008		IS	EN 17037:20 Method 2	BS EN 17037:2018 Method 2 National Annex		
		ADF (%)	Comment	Floor Area > E⊤ (%)	Floor Area > Етм (%)	Comment	Floor Area > E⊤ (%)	Comment
20	Bedroom	2.56	\checkmark	100	100	\checkmark	100	\checkmark
21	LKD	2.17	\checkmark	100	100	\checkmark	100	\checkmark
22	Bedroom	1.59	\checkmark	100	100	\checkmark	100	\checkmark
23	Bedroom	1.40	\checkmark	100	100	\checkmark	100	\checkmark
24	LKD	2.19	\checkmark	100	100	\checkmark	100	\checkmark
25	Bedroom	1.45	\checkmark	100	100	\checkmark	100	\checkmark
26	Bedroom	2.58	\checkmark	100	100	\checkmark	100	\checkmark
27	Bedroom	3.09	\checkmark	100	100	\checkmark	100	\checkmark
28	Bedroom	1.42	\checkmark	100	100	\checkmark	100	\checkmark
29	LKD	3.84	\checkmark	100	100	\checkmark	100	\checkmark
30	Bedroom	1.53	\checkmark	100	100	\checkmark	100	\checkmark
31	LKD	2.43	\checkmark	100	100	\checkmark	100	\checkmark
32	Bedroom	1.29	\checkmark	100	100	\checkmark	100	\checkmark
33	LKD	2.02	\checkmark	100	100	\checkmark	100	\checkmark
34	Bedroom	1.23	\checkmark	100	100	\checkmark	100	\checkmark
35	Bedroom	1.25	\checkmark	100	100	\checkmark	100	\checkmark
36	LKD	2.00	\checkmark	100	100	\checkmark	100	\checkmark
37	Bedroom	1.21	\checkmark	100	100	\checkmark	100	\checkmark
38	LKD	2.32	\checkmark	100	100	\checkmark	100	\checkmark
39	LKD	2.00	\checkmark	100	100	\checkmark	100	\checkmark
40	Bedroom	1.00	\checkmark	100	100	\checkmark	100	\checkmark
41	Bedroom	1.58	\checkmark	100	100	\checkmark	100	\checkmark
42	LKD	2.00	\checkmark	100	100	\checkmark	100	\checkmark
43	Bedroom	1.23	\checkmark	100	100	\checkmark	100	\checkmark
44	LKD	2.28	\checkmark	100	100	\checkmark	100	\checkmark
45	Bedroom	1.30	\checkmark	100	100	\checkmark	100	\checkmark
46	LKD	2.32	\checkmark	100	100	\checkmark	100	\checkmark
47	Bedroom	2.06	\checkmark	100	100	\checkmark	100	\checkmark
48	Bedroom	2.88	\checkmark	100	100	\checkmark	100	\checkmark
49	Bedroom	3.40	\checkmark	100	100	\checkmark	100	\checkmark



12.1.10 Block C – Level 03



Ref.	Room Activity	BRE Guide / BS 8206:2008		IS	EN 17037:20 Method 2	BS EN 17037:2018 Method 2 National Annex		
		ADF (%)	Comment	Floor Area > E⊤ (%)	Floor Area > E™ (%)	Comment	Floor Area > E _T (%)	Comment
1	Bedroom	3.52	\checkmark	100	100	\checkmark	100	\checkmark
2	Bedroom	1.72	\checkmark	100	100	\checkmark	100	\checkmark
3	LKD	2.09	\checkmark	100	100	\checkmark	100	\checkmark
4	Bedroom	1.69	\checkmark	100	100	\checkmark	100	\checkmark
5	LKD	2.27	\checkmark	100	100	\checkmark	100	\checkmark
6	Bedroom	1.46	\checkmark	100	100	\checkmark	100	\checkmark
7	Bedroom	1.63	\checkmark	100	100	\checkmark	100	\checkmark
8	LKD	2.40	\checkmark	100	100	\checkmark	100	\checkmark
9	Bedroom	1.84	\checkmark	100	100	\checkmark	100	\checkmark
10	Bedroom	1.85	\checkmark	100	100	\checkmark	100	\checkmark
11	Bedroom	3.63	\checkmark	100	100	\checkmark	100	\checkmark
12	LKD	4.13	\checkmark	100	100	\checkmark	100	\checkmark
13	Bedroom	1.81	\checkmark	100	100	\checkmark	100	\checkmark
14	LKD	2.18	\checkmark	100	100	\checkmark	100	\checkmark
15	Bedroom	1.48	\checkmark	100	100	\checkmark	100	\checkmark
16	Bedroom	1.52	\checkmark	100	100	\checkmark	100	\checkmark
17	LKD	2.22	\checkmark	100	100	\checkmark	100	\checkmark
18	Bedroom	1.53	\checkmark	100	100	\checkmark	100	\checkmark
19	Bedroom	1.50	\checkmark	100	100	\checkmark	100	\checkmark



Ref.	Room Activity		Guide / 06:2008	IS	EN 17037:20 Method 2	BS EN 17037:2018 Method 2 National Annex		
	, netter t	ADF (%)	Comment	Floor Area > E⊤ (%)	Floor Area > Етм (%)	Comment	Floor Area > E _T (%)	Comment
20	Bedroom	2.36	\checkmark	100	100	\checkmark	100	\checkmark
21	LKD	2.05	\checkmark	100	100	\checkmark	100	\checkmark
22	Bedroom	1.70	\checkmark	100	100	\checkmark	100	\checkmark
23	Bedroom	1.51	\checkmark	100	100	\checkmark	100	\checkmark
24	LKD	2.25	\checkmark	91	100	\checkmark	100	\checkmark
25	Bedroom	1.55	\checkmark	100	100	\checkmark	100	\checkmark
26	Bedroom	2.77	\checkmark	100	100	\checkmark	100	\checkmark
27	Bedroom	3.36	\checkmark	100	100	\checkmark	100	\checkmark
28	Bedroom	1.59	\checkmark	100	100	\checkmark	100	\checkmark
29	LKD	4.28	\checkmark	100	100	\checkmark	100	\checkmark
30	Bedroom	1.64	\checkmark	100	100	\checkmark	100	\checkmark
31	LKD	2.02	\checkmark	100	100	\checkmark	100	\checkmark
32	Bedroom	1.45	\checkmark	100	100	\checkmark	100	\checkmark
33	LKD	2.12	\checkmark	100	100	\checkmark	100	\checkmark
34	Bedroom	1.29	\checkmark	100	100	\checkmark	100	\checkmark
35	Bedroom	1.32	\checkmark	100	100	\checkmark	100	\checkmark
36	LKD	2.10	\checkmark	100	100	\checkmark	100	\checkmark
37	Bedroom	1.35	\checkmark	100	100	\checkmark	100	\checkmark
38	LKD	2.05	\checkmark	100	100	\checkmark	100	\checkmark
39	LKD	2.11	\checkmark	100	100	\checkmark	100	\checkmark
40	Bedroom	1.06	\checkmark	100	100	\checkmark	100	\checkmark
41	Bedroom	1.84	\checkmark	100	100	\checkmark	100	\checkmark
42	LKD	2.24	\checkmark	97	100	\checkmark	100	\checkmark
43	Bedroom	1.45	\checkmark	100	100	\checkmark	100	\checkmark
44	LKD	2.44	\checkmark	100	100	\checkmark	100	\checkmark
45	Bedroom	1.41	\checkmark	100	100	\checkmark	100	\checkmark
46	LKD	2.51	\checkmark	100	100	\checkmark	100	\checkmark
47	Bedroom	2.32	\checkmark	100	100	\checkmark	100	\checkmark
48	Bedroom	3.29	\checkmark	100	100	\checkmark	100	\checkmark
49	Bedroom	3.58	\checkmark	100	100	\checkmark	100	\checkmark



12.1.11 Block C – Level 04



Ref.	Room Activity		Guide / 06:2008	IS	EN 17037:20 Method 2	BS EN 17037:2018 Method 2 National Annex		
	, , , ,	ADF (%)	Comment	Floor Area > E⊤ (%)	Floor Area > Е _{ТМ} (%)	Comment	Floor Area > E⊤ (%)	Comment
1	LKD	3.55	\checkmark	100	100	\checkmark	100	\checkmark
2	Bedroom	1.73	\checkmark	100	100	\checkmark	100	\checkmark
3	LKD	2.10	\checkmark	84	100	\checkmark	100	\checkmark
4	Bedroom	1.70	\checkmark	100	100	\checkmark	100	\checkmark
5	LKD	2.28	\checkmark	100	100	\checkmark	100	\checkmark
6	Bedroom	1.47	\checkmark	100	100	\checkmark	100	\checkmark
7	Bedroom	1.64	\checkmark	100	100	\checkmark	100	\checkmark
8	LKD	2.41	\checkmark	96	100	\checkmark	100	\checkmark
9	Bedroom	1.86	\checkmark	100	100	\checkmark	100	\checkmark
10	Bedroom	1.86	\checkmark	100	100	\checkmark	100	\checkmark
11	Bedroom	3.67	\checkmark	100	100	\checkmark	100	\checkmark
12	LKD	4.19	\checkmark	100	100	\checkmark	100	\checkmark
13	Bedroom	1.50	\checkmark	100	100	\checkmark	100	\checkmark
14	Bedroom	4.08	\checkmark	100	100	\checkmark	100	\checkmark
15	LKD	3.31	\checkmark	100	100	\checkmark	100	\checkmark
16	Bedroom	2.23	\checkmark	100	100	\checkmark	100	\checkmark
17	LKD	2.39	\checkmark	100	100	\checkmark	100	\checkmark
18	Bedroom	1.60	\checkmark	100	100	\checkmark	100	\checkmark
19	LKD	2.55	\checkmark	100	100	\checkmark	100	\checkmark
20	Bedroom	1.50	\checkmark	100	100	\checkmark	100	\checkmark
21	LKD	2.70	\checkmark	100	100	\checkmark	100	\checkmark



Ref.	Room Activity		Guide / 06:2008	IS	EN 17037:20 Method 2	18	Meth	037:2018 nod 2 Il Annex
	,	ADF (%)	Comment	Floor Area > Ετ (%)	Floor Area > Етм (%)	Comment	Floor Area > E _T (%)	Comment
22	Bedroom	2.50	\checkmark	100	100	\checkmark	100	\checkmark
23	Bedroom	3.55	\checkmark	100	100	\checkmark	100	\checkmark
24	Bedroom	3.69	\checkmark	100	100	\checkmark	100	\checkmark



12.1.12 Block D – Level 00



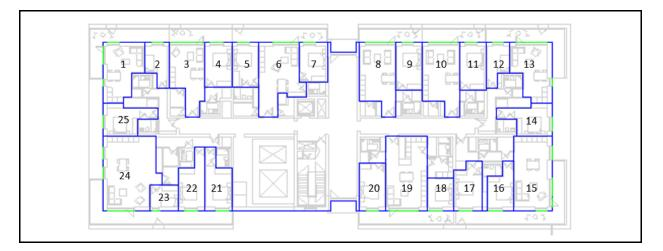
Ref.	Room Activity		Guide / 06:2008	IS	EN 17037:20 Method 2	BS EN 17037:2018 Method 2 National Annex		
		ADF (%)	Comment	Floor Area > Ε _τ (%)	Floor Area > E™ (%)	Comment	Floor Area > Ε _τ (%)	Comment
1	LKD	5.17	\checkmark	100	100	\checkmark	100	\checkmark
2	Bedroom	3.15	\checkmark	100	100	\checkmark	100	\checkmark
3	LKD	3.66	\checkmark	100	100	\checkmark	100	\checkmark
4	Bedroom	2.31	\checkmark	100	100	\checkmark	100	\checkmark
5	Bedroom	1.97	\checkmark	100	100	\checkmark	100	\checkmark
6	LKD	2.22	\checkmark	85	100	\checkmark	100	\checkmark
7	Bedroom	2.35	\checkmark	100	100	\checkmark	100	\checkmark
8	LKD	3.09	\checkmark	100	100	\checkmark	100	\checkmark
9	Bedroom	1.94	\checkmark	100	100	\checkmark	100	\checkmark
10	LKD	3.16	\checkmark	100	100	\checkmark	100	\checkmark
11	Bedroom	2.11	\checkmark	100	100	\checkmark	100	\checkmark
12	Bedroom	3.39	\checkmark	100	100	\checkmark	100	\checkmark
13	LKD	5.58	\checkmark	100	100	\checkmark	100	\checkmark
14	Bedroom	2.97	\checkmark	100	100	\checkmark	100	\checkmark
15	LKD	5.38	\checkmark	100	100	\checkmark	100	\checkmark
16	Bedroom	3.74	\checkmark	100	100	\checkmark	100	\checkmark
17	Bedroom	3.39	\checkmark	100	100	\checkmark	100	\checkmark
18	Bedroom	4.79	\checkmark	100	100	\checkmark	100	\checkmark
19	LKD	3.54	\checkmark	100	100	\checkmark	100	\checkmark
20	Bedroom	3.24	\checkmark	100	100	\checkmark	100	\checkmark
21	Bedroom	3.52	\checkmark	100	100	\checkmark	100	\checkmark
22	Bedroom	3.69	\checkmark	100	100	\checkmark	100	\checkmark



Ref.	Room Activity		Guide / 06:2008	IS	EN 17037:20 Method 2	18	Meth	037:2018 nod 2 il Annex
	,	ADF (%)	Comment	Floor Area > Ετ (%)	Floor Area > Етм (%)	Comment	Floor Area > E _T (%)	Comment
23	Bedroom	3.05	\checkmark	100	100	\checkmark	100	\checkmark
24	LKD	5.11	\checkmark	100	100	\checkmark	100	\checkmark
25	Bedroom	3.92	\checkmark	100	100	\checkmark	100	\checkmark



12.1.13 Block D – Level 01



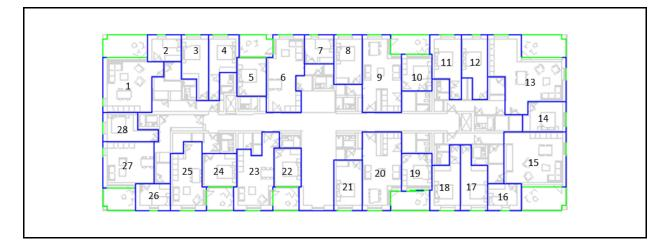
Ref.	Room Activity		Guide / 06:2008	IS	IS EN 17037:2018 Method 2			BS EN 17037:2018 Method 2 National Annex	
	, , , ,	ADF (%)	Comment	Floor Area > E⊤ (%)	Floor Area > E™ (%)	Comment	Floor Area > E⊤ (%)	Comment	
1	LKD	2.01	\checkmark	100	100	\checkmark	100	\checkmark	
2	Bedroom	2.19	\checkmark	100	100	\checkmark	100	\checkmark	
3	Bedroom	2.11	\checkmark	100	100	\checkmark	100	\checkmark	
4	Bedroom	2.46	\checkmark	100	100	\checkmark	100	\checkmark	
5	Bedroom	0.70	х	100	100	\checkmark	100	\checkmark	
6	LKD	1.87	x/√	100	100	\checkmark	100	\checkmark	
7	Bedroom	1.90	\checkmark	100	100	\checkmark	100	\checkmark	
8	Bedroom	1.79	\checkmark	100	100	\checkmark	100	\checkmark	
9	LKD	1.89	x/√	100	100	\checkmark	100	\checkmark	
10	Bedroom	1.02	\checkmark	100	100	\checkmark	100	\checkmark	
11	Bedroom	2.20	\checkmark	100	100	\checkmark	100	\checkmark	
12	Bedroom	1.27	\checkmark	100	100	\checkmark	100	\checkmark	
13	LKD	2.23	\checkmark	100	100	\checkmark	100	\checkmark	
14	Bedroom	2.88	\checkmark	100	100	\checkmark	100	\checkmark	
15	LKD	2.41	\checkmark	100	100	\checkmark	100	\checkmark	
16	Bedroom	2.84	\checkmark	100	100	\checkmark	100	\checkmark	
17	Bedroom	2.78	\checkmark	100	100	\checkmark	100	\checkmark	
18	Bedroom	3.02	\checkmark	100	100	\checkmark	100	\checkmark	
19	Bedroom	1.73	\checkmark	100	100	\checkmark	100	\checkmark	
20	LKD	2.05	\checkmark	100	100	\checkmark	100	\checkmark	
21	Bedroom	2.94	\checkmark	100	100	\checkmark	100	\checkmark	
22	Bedroom	1.23	\checkmark	100	100	\checkmark	100	\checkmark	



Ref.	Room Activity		Guide / 06:2008	IS	EN 17037:20 Method 2	18	Meth	037:2018 nod 2 I Annex
		ADF (%)	Comment	Floor Area > Ε _τ (%)	Floor Area > Етм (%)	Comment	Floor Area > E _T (%)	Comment
23	LKD	2.05	\checkmark	100	100	\checkmark	100	\checkmark
24	Bedroom	1.45	\checkmark	100	100	\checkmark	100	\checkmark
25	LKD	2.25	\checkmark	100	100	\checkmark	100	\checkmark



12.1.14 Block D – Level 02



Ref.	Room Activity		Guide / 06:2008	IS	EN 17037:20 Method 2	BS EN 17037:2018 Method 2 National Annex		
	,	ADF (%)	Comment	Floor Area > E _T (%)	Floor Area > E™ (%)	Comment	Floor Area > E _⊤ (%)	Comment
1	LKD	2.01	\checkmark	100	100	\checkmark	100	\checkmark
2	Bedroom	2.38	\checkmark	100	100	\checkmark	100	\checkmark
3	Bedroom	2.36	\checkmark	100	100	\checkmark	100	\checkmark
4	Bedroom	2.76	\checkmark	100	100	\checkmark	100	\checkmark
5	Bedroom	0.93	х	100	100	\checkmark	100	\checkmark
6	LKD	2.22	\checkmark	100	100	\checkmark	100	\checkmark
7	Bedroom	2.13	\checkmark	100	100	\checkmark	100	\checkmark
8	Bedroom	2.03	\checkmark	100	100	\checkmark	100	\checkmark
9	LKD	2.07	\checkmark	100	100	\checkmark	100	\checkmark
10	Bedroom	1.13	\checkmark	100	100	\checkmark	100	\checkmark
11	Bedroom	2.43	\checkmark	100	100	\checkmark	100	\checkmark
12	Bedroom	1.38	\checkmark	100	100	\checkmark	100	\checkmark
13	LKD	2.48	\checkmark	100	100	\checkmark	100	\checkmark
14	Bedroom	3.10	\checkmark	100	100	\checkmark	100	\checkmark
15	LKD	2.33	\checkmark	100	100	\checkmark	100	\checkmark
16	Bedroom	2.93	\checkmark	100	100	\checkmark	100	\checkmark
17	Bedroom	2.86	\checkmark	100	100	\checkmark	100	\checkmark
18	Bedroom	3.06	\checkmark	96	100	\checkmark	100	\checkmark
19	Bedroom	1.77	\checkmark	100	100	\checkmark	100	\checkmark
20	LKD	2.09	\checkmark	100	100	\checkmark	100	\checkmark
21	Bedroom	2.90	\checkmark	100	100	\checkmark	100	\checkmark
22	Bedroom	1.35	\checkmark	100	100	\checkmark	100	\checkmark



Ref.	Room Activity		Guide / 06:2008	IS	EN 17037:20 Method 2	18		037:2018 nod 2 Il Annex
		ADF (%)	Comment	Floor Area > Ε _τ (%)	Floor Area > Е _{тм} (%)	Comment	Floor Area > E _T (%)	Comment
23	LKD	2.10	\checkmark	100	100	\checkmark	100	\checkmark
24	Bedroom	1.47	\checkmark	100	100	\checkmark	100	\checkmark
25	LKD	2.30	\checkmark	100	100	\checkmark	100	\checkmark
26	Bedroom	2.94	\checkmark	100	100	\checkmark	100	\checkmark
27	LKD	2.37	\checkmark	100	100	\checkmark	100	\checkmark
28	Bedroom	3.10	\checkmark	100	100	\checkmark	100	\checkmark



12.1.15 Block D – Level 03



Ref.	Room Activity		Guide / 06:2008	IS	EN 17037:20 Method 2	BS EN 17037:2018 Method 2 National Annex		
	, , ,	ADF (%)	Comment	Floor Area > E⊤ (%)	Floor Area > Е _{ТМ} (%)	Comment	Floor Area > E⊤ (%)	Comment
1	LKD	2.10	\checkmark	100	100	\checkmark	100	\checkmark
2	Bedroom	2.54	\checkmark	100	100	\checkmark	100	\checkmark
3	Bedroom	2.59	\checkmark	100	100	\checkmark	100	\checkmark
4	Bedroom	3.01	\checkmark	100	100	\checkmark	100	\checkmark
5	Bedroom	1.21	\checkmark	100	100	\checkmark	100	\checkmark
6	LKD	2.41	\checkmark	63	100	\checkmark	82	\checkmark
7	Bedroom	2.32	\checkmark	100	100	\checkmark	100	\checkmark
8	Bedroom	2.27	\checkmark	100	100	\checkmark	100	\checkmark
9	LKD	2.27	\checkmark	69	100	\checkmark	100	\checkmark
10	Bedroom	1.22	\checkmark	100	100	\checkmark	100	\checkmark
11	Bedroom	2.57	\checkmark	100	100	\checkmark	100	\checkmark
12	Bedroom	1.44	\checkmark	100	100	\checkmark	100	\checkmark
13	LKD	2.65	\checkmark	100	100	\checkmark	100	\checkmark
14	Bedroom	3.25	\checkmark	100	100	\checkmark	100	\checkmark
15	LKD	2.41	\checkmark	100	100	\checkmark	100	\checkmark
16	Bedroom	2.98	\checkmark	100	100	\checkmark	100	\checkmark
17	Bedroom	2.91	\checkmark	100	100	\checkmark	100	\checkmark
18	Bedroom	3.10	\checkmark	100	100	\checkmark	100	\checkmark
19	Bedroom	1.80	\checkmark	100	100	\checkmark	100	\checkmark
20	LKD	2.14	\checkmark	95	100	\checkmark	100	\checkmark
21	Bedroom	2.93	\checkmark	100	100	\checkmark	100	\checkmark
22	Bedroom	1.37	\checkmark	92	100	\checkmark	100	\checkmark
23	LKD	2.16	\checkmark	100	100	\checkmark	100	\checkmark



Ref.	Room Activity		Guide / 06:2008	IS	EN 17037:20 Method 2	18	BS EN 17 Meth Nationa	nod 2
	,	ADF (%)	Comment	Floor Area > E⊤ (%)	Floor Area > Е _{тм} (%)	Comment	Floor Area > E _T (%)	Comment
24	Bedroom	1.49	\checkmark	100	100	\checkmark	100	\checkmark
25	LKD	2.33	\checkmark	100	100	\checkmark	100	\checkmark
26	Bedroom	2.96	\checkmark	100	100	\checkmark	100	\checkmark
27	LKD	2.39	\checkmark	100	100	\checkmark	100	\checkmark
28	Bedroom	3.13	\checkmark	100	100	\checkmark	100	\checkmark



12.1.16 Block D – Level 04



Ref.	Room Activity		Guide / 06:2008	IS	EN 17037:20 Method 2	18	BS EN 17037:2018 Method 2 National Annex	
	neurry (ADF (%)	Comment	Floor Area > E⊤ (%)	Floor Area > E™ (%)	Comment	Floor Area > E⊤ (%)	Comment
1	LKD	2.24	\checkmark	100	100	\checkmark	100	\checkmark
2	Bedroom	2.62	\checkmark	100	100	\checkmark	100	\checkmark
3	Bedroom	2.76	\checkmark	100	100	\checkmark	100	\checkmark
4	Bedroom	3.20	\checkmark	100	100	\checkmark	100	\checkmark
5	Bedroom	1.26	\checkmark	95	100	\checkmark	100	\checkmark
6	LKD	2.03	\checkmark	100	100	\checkmark	100	\checkmark
7	Bedroom	2.43	\checkmark	100	100	\checkmark	100	\checkmark
8	Bedroom	2.44	\checkmark	100	100	\checkmark	100	\checkmark
9	LKD	2.03	\checkmark	95	100	\checkmark	100	\checkmark
10	Bedroom	1.41	\checkmark	100	100	\checkmark	100	\checkmark
11	Bedroom	2.72	\checkmark	100	100	\checkmark	100	\checkmark
12	Bedroom	1.47	\checkmark	80	100	\checkmark	100	\checkmark
13	LKD	2.75	\checkmark	100	100	\checkmark	100	\checkmark
14	Bedroom	3.33	\checkmark	100	100	\checkmark	100	\checkmark
15	LKD	2.46	\checkmark	100	100	\checkmark	100	\checkmark
16	Bedroom	3.02	\checkmark	100	100	\checkmark	100	\checkmark
17	Bedroom	2.94	\checkmark	100	100	\checkmark	100	\checkmark
18	Bedroom	3.15	\checkmark	100	100	\checkmark	100	\checkmark
19	Bedroom	1.79	\checkmark	100	100	\checkmark	100	\checkmark
20	LKD	2.14	\checkmark	100	100	\checkmark	100	\checkmark
21	Bedroom	2.94	\checkmark	100	100	\checkmark	100	\checkmark
22	Bedroom	1.35	\checkmark	100	100	\checkmark	100	\checkmark
23	LKD	2.15	\checkmark	94	100	\checkmark	100	\checkmark
24	Bedroom	1.49	\checkmark	100	100	\checkmark	100	\checkmark



Ref.	Room Activity	BRE Guide / BS 8206:2008		IS	EN 17037:20 Method 2	BS EN 17037:2018 Method 2 National Annex		
		ADF (%)	Comment	Floor Area > Ε _τ (%)	Floor Area > Етм (%)	Comment	Floor Area > E _T (%)	Comment
25	LKD	2.33	\checkmark	100	100	\checkmark	100	\checkmark
26	Bedroom	2.97	\checkmark	100	100	\checkmark	100	\checkmark
27	LKD	2.40	\checkmark	100	100	\checkmark	100	\checkmark
28	Bedroom	3.14	\checkmark	100	100	\checkmark	100	\checkmark



12.1.17 Block E – Level 00



Ref.	Room Activity		Guide / 06:2008	IS	EN 17037:20 Method 2	BS EN 17037:2018 Method 2 National Annex		
	Activity	ADF (%)	Comment	Floor Area > E _T (%)	Floor Area > E™ (%)	Comment	Floor Area > E _⊤ (%)	Comment
1	Bedroom	2.53	\checkmark	100	100	\checkmark	100	\checkmark
2	Bedroom	2.13	\checkmark	100	100	\checkmark	100	\checkmark
3	LKD	4.33	\checkmark	100	100	\checkmark	100	\checkmark
4	LKD	3.13	\checkmark	100	100	\checkmark	100	\checkmark
5	Bedroom	2.03	\checkmark	100	100	\checkmark	100	\checkmark
6	Bedroom	2.44	\checkmark	100	100	\checkmark	100	\checkmark
7	LKD	2.77	\checkmark	100	100	\checkmark	100	\checkmark
8	Bedroom	1.14	\checkmark	100	100	\checkmark	100	\checkmark
9	Bedroom	2.28	\checkmark	94	100	\checkmark	100	\checkmark
10	LKD	2.13	\checkmark	100	100	\checkmark	100	\checkmark
11	Bedroom	1.53	\checkmark	100	100	\checkmark	100	\checkmark
12	Bedroom	1.68	\checkmark	100	100	\checkmark	100	\checkmark
13	Bedroom	1.74	\checkmark	96	100	\checkmark	100	\checkmark
14	LKD	5.44	\checkmark	100	100	\checkmark	100	\checkmark
15	Bedroom	2.00	\checkmark	100	100	\checkmark	100	\checkmark
16	Bedroom	1.49	\checkmark	100	100	\checkmark	100	\checkmark



Ref.	Room Activity	BRE Guide / BS 8206:2008		IS	EN 17037:20 Method 2	BS EN 17037:2018 Method 2 National Annex		
	Activity	ADF (%)	Comment	Floor Area > E _T (%)	Floor Area > E™ (%)	Comment	Floor Area > E⊤ (%)	Comment
17	Bedroom	2.76	\checkmark	100	100	\checkmark	100	\checkmark
18	LKD	6.79	\checkmark	100	100	\checkmark	100	\checkmark
19	Bedroom	2.42	\checkmark	100	100	\checkmark	100	\checkmark
20	LKD	2.81	\checkmark	100	100	\checkmark	100	\checkmark
21	Bedroom	1.84	\checkmark	100	100	\checkmark	100	\checkmark
22	Bedroom	2.04	\checkmark	100	100	\checkmark	100	\checkmark
23	LKD	4.39	\checkmark	100	100	\checkmark	100	\checkmark
24	Bedroom	1.15	\checkmark	59	100	\checkmark	100	\checkmark



12.1.18 Block E – Level 01



Ref.	Room Activity		Guide / 06:2008	IS	EN 17037:20 Method 2	BS EN 17037:2018 Method 2 National Annex		
	Activity	ADF (%)	Comment	Floor Area > E _T (%)	Floor Area > E™ (%)	Comment	Floor Area > E _T (%)	Comment
1	LKD	5.64	\checkmark	100	100	\checkmark	100	\checkmark
2	Bedroom	2.47	\checkmark	100	100	\checkmark	100	\checkmark
3	Bedroom	2.61	\checkmark	100	100	\checkmark	100	\checkmark
4	LKD	2.94	\checkmark	100	100	\checkmark	100	\checkmark
5	Bedroom	1.03	\checkmark	100	100	\checkmark	100	\checkmark
6	Bedroom	2.15	\checkmark	100	100	\checkmark	100	\checkmark
7	LKD	2.11	\checkmark	100	100	\checkmark	100	\checkmark
8	Bedroom	1.11	\checkmark	100	100	\checkmark	100	\checkmark
9	LKD	2.15	\checkmark	100	100	\checkmark	100	\checkmark
10	Bedroom	1.11	\checkmark	100	100	\checkmark	100	\checkmark
11	Bedroom	1.71	\checkmark	100	100	\checkmark	100	\checkmark
12	Bedroom	1.81	\checkmark	100	100	\checkmark	100	\checkmark
13	Bedroom	2.85	\checkmark	100	100	\checkmark	100	\checkmark
14	LKD	3.45	\checkmark	100	100	\checkmark	100	\checkmark
15	Bedroom	1.06	\checkmark	100	100	\checkmark	100	\checkmark
16	LKD	2.48	\checkmark	100	100	\checkmark	100	\checkmark



Ref.	Room Activity	BRE Guide / BS 8206:2008		IS	EN 17037:20 Method 2	18	BS EN 17037:2018 Method 2 National Annex		
	Activity	ADF (%)	Comment	Floor Area > ET	Floor Area > E _{TM}	Comment	Floor Area > E _T	Comment	
17	Bedroom	2.02	/	(%) 100	(%) 100	/	(%) 100	/	
17		1.10	\checkmark	100	100	\checkmark	100	\checkmark	
18	Bedroom LKD	-	\checkmark		100	\checkmark	97		
_		2.26		83			_	\checkmark	
20	Bedroom	1.95	\checkmark	100	100	\checkmark	100	\checkmark	
21	Bedroom	0.84	x	100	100	√	100	\checkmark	
22	LKD	2.09	\checkmark	63	100	\checkmark	77	\checkmark	
23	Bedroom	3.65	\checkmark	100	100	\checkmark	100	\checkmark	
24	Bedroom	1.73	\checkmark	100	100	\checkmark	100	\checkmark	
25	Bedroom	2.74	\checkmark	100	100	\checkmark	100	\checkmark	
26	Bedroom	1.41	\checkmark	100	100	\checkmark	100	\checkmark	
27	LKD	2.49	\checkmark	100	100	\checkmark	100	\checkmark	
28	Bedroom	3.31	\checkmark	100	100	\checkmark	100	\checkmark	
29	Bedroom	3.36	\checkmark	100	100	\checkmark	100	\checkmark	
30	LKD	7.26	\checkmark	100	100	\checkmark	100	\checkmark	
31	Bedroom	2.46	\checkmark	100	100	\checkmark	100	\checkmark	
32	LKD	3.11	\checkmark	100	100	\checkmark	100	\checkmark	
33	LKD	2.16	\checkmark	100	100	\checkmark	100	\checkmark	
34	Bedroom	2.36	\checkmark	100	100	\checkmark	100	\checkmark	
35	Bedroom	3.17	\checkmark	100	100	\checkmark	100	\checkmark	
36	LKD	2.04	\checkmark	100	100	\checkmark	100	\checkmark	
37	Bedroom	1.64	\checkmark	58	100	\checkmark	100	\checkmark	
38	Bedroom	0.18	x	0	15	х	15	х	
39	Bedroom	0.32	x	7	100	х	100	\checkmark	
40	LKD	1.03	x	100	100	\checkmark	100	\checkmark	
41	Bedroom	2.16	\checkmark	100	100	\checkmark	100	\checkmark	
42	LKD	2.89	\checkmark	100	100	\checkmark	100	\checkmark	
43	Bedroom	1.05	\checkmark	100	100	\checkmark	100	\checkmark	
44	LKD	7.40	\checkmark	100	100	\checkmark	100	\checkmark	
45	Bedroom	1.88	\checkmark	100	100	\checkmark	100	\checkmark	
46	LKD	5.97	\checkmark	100	100	\checkmark	100	\checkmark	
47	LKD	3.49	\checkmark	100	100	\checkmark	100	\checkmark	
48	Bedroom	1.36	√	100	100	√	100	√	
49	LKD	4.16	√	100	100	√	100	√	
50	Bedroom	2.88	√ 	100	100	√	100	√ 	
51	Bedroom	3.44	√ √	100	100	√ 	100	√ √	
52	Bedroom	3.05	√ √	100	100	√ √	100	√ √	



Ref.	Room Activity	BRE Guide / BS 8206:2008		IS	EN 17037:20 Method 2	BS EN 17037:2018 Method 2 National Annex		
	,	ADF (%)	Comment	Floor Area > E⊤ (%)	Floor Area > E™ (%)	Comment	Floor Area > E⊤ (%)	Comment
53	LKD	5.70	\checkmark	100	100	\checkmark	100	\checkmark
54	Bedroom	2.99	\checkmark	100	100	\checkmark	100	\checkmark
55	LKD	4.10	\checkmark	100	100	\checkmark	100	\checkmark
56	Bedroom	3.01	\checkmark	100	100	\checkmark	100	\checkmark
57	Bedroom	2.83	\checkmark	100	100	\checkmark	100	\checkmark
58	Bedroom	1.04	\checkmark	100	100	\checkmark	100	\checkmark
59	LKD	2.42	\checkmark	100	100	\checkmark	100	\checkmark
60	Bedroom	3.55	\checkmark	100	100	\checkmark	100	\checkmark
61	Bedroom	2.88	\checkmark	100	100	\checkmark	100	\checkmark
62	Bedroom	3.44	\checkmark	100	100	\checkmark	100	\checkmark
63	LKD	2.99	\checkmark	100	100	\checkmark	100	\checkmark
64	Bedroom	2.36	\checkmark	100	100	\checkmark	100	\checkmark
65	Bedroom	1.99	\checkmark	100	100	\checkmark	100	\checkmark



12.1.19 Block E – Level 02



Ref.	Room Activity		Guide / 06:2008	IS	EN 17037:20 Method 2	BS EN 17037:2018 Method 2 National Annex		
	Activity	ADF (%)	Comment	Floor Area > E _T (%)	Floor Area > E™ (%)	Comment	Floor Area > E _⊤ (%)	Comment
1	LKD	4.03	\checkmark	100	100	\checkmark	100	\checkmark
2	Bedroom	2.56	\checkmark	100	100	\checkmark	100	\checkmark
3	Bedroom	2.43	\checkmark	100	100	\checkmark	100	\checkmark
4	Bedroom	3.42	\checkmark	100	100	\checkmark	100	\checkmark
5	LKD	2.71	\checkmark	100	100	\checkmark	100	\checkmark
6	Bedroom	1.07	\checkmark	100	100	\checkmark	100	\checkmark
7	Bedroom	2.12	\checkmark	100	100	\checkmark	100	\checkmark
8	LKD	2.31	\checkmark	100	100	\checkmark	100	\checkmark
9	Bedroom	1.37	\checkmark	100	100	\checkmark	100	\checkmark
10	LKD	2.09	\checkmark	100	100	\checkmark	100	\checkmark
11	Bedroom	1.03	\checkmark	100	100	\checkmark	100	\checkmark
12	Bedroom	1.85	\checkmark	100	100	\checkmark	100	\checkmark
13	Bedroom	1.98	\checkmark	100	100	\checkmark	100	\checkmark
14	Bedroom	3.29	\checkmark	100	100	\checkmark	100	\checkmark
15	LKD	3.89	\checkmark	100	100	\checkmark	100	\checkmark
16	Bedroom	1.24	\checkmark	100	100	\checkmark	100	\checkmark
17	LKD	2.11	\checkmark	100	100	\checkmark	100	\checkmark
18	Bedroom	2.27	\checkmark	100	100	\checkmark	100	\checkmark



Ref.	Room Activity		Guide / 06:2008	IS	EN 17037:20 Method 2	BS EN 17037:2018 Method 2 National Annex		
		ADF (%)	Comment	Floor Area > E _T (%)	Floor Area > E™ (%)	Comment	Floor Area > E _T (%)	Comment
19	Bedroom	1.00	\checkmark	100	100	\checkmark	100	\checkmark
20	9.90	2.06	\checkmark	85	100	\checkmark	95	\checkmark
21	Bedroom	2.23	\checkmark	100	100	\checkmark	100	\checkmark
22	Bedroom	1.08	\checkmark	100	100	\checkmark	100	\checkmark
23	LKD	2.31	\checkmark	73	100	\checkmark	100	\checkmark
24	Bedroom	4.14	\checkmark	100	100	\checkmark	100	\checkmark
25	Bedroom	0.94	х	100	100	\checkmark	100	\checkmark
26	LKD	2.17	\checkmark	100	100	\checkmark	100	\checkmark
27	Bedroom	3.05	\checkmark	100	100	\checkmark	100	\checkmark
28	Bedroom	1.71	\checkmark	100	100	\checkmark	100	\checkmark
29	LKD	2.73	\checkmark	100	100	\checkmark	100	\checkmark
30	Bedroom	3.04	\checkmark	100	100	\checkmark	100	\checkmark
31	LKD	3.45	\checkmark	100	100	\checkmark	100	\checkmark
32	Bedroom	2.83	\checkmark	100	100	\checkmark	100	\checkmark
33	Bedroom	2.99	\checkmark	100	100	\checkmark	100	\checkmark
34	Bedroom	1.01	\checkmark	100	100	\checkmark	100	\checkmark
35	LKD	2.05	\checkmark	100	100	\checkmark	100	\checkmark
36	Bedroom	1.01	\checkmark	100	100	\checkmark	100	\checkmark
37	LKD	2.05	\checkmark	100	100	\checkmark	100	\checkmark
38	Bedroom	1.49	\checkmark	100	100	\checkmark	100	\checkmark
39	LKD	2.05	\checkmark	100	100	\checkmark	100	\checkmark
40	Bedroom	1.99	\checkmark	100	100	\checkmark	100	\checkmark
41	Bedroom	0.29	х	6	53	х	53	\checkmark
42	Bedroom	0.41	х	0	100	х	100	\checkmark
43	LKD	1.14	х	100	100	\checkmark	100	\checkmark
44	LKD	2.06	\checkmark	100	100	\checkmark	100	\checkmark
45	Bedroom	1.32	\checkmark	100	100	\checkmark	100	\checkmark
46	Bedroom	1.67	\checkmark	100	100	\checkmark	100	\checkmark
47	Bedroom	3.59	\checkmark	100	100	\checkmark	100	\checkmark
48	LKD	3.37	\checkmark	100	100	\checkmark	100	\checkmark
49	Bedroom	2.19	\checkmark	100	100	\checkmark	100	\checkmark
50	Bedroom	4.87	\checkmark	100	100	\checkmark	100	\checkmark
51	LKD	3.25	\checkmark	100	100	\checkmark	100	\checkmark
52	Bedroom	1.51	\checkmark	100	100	\checkmark	100	\checkmark
53	LKD	2.41	\checkmark	100	100	\checkmark	100	\checkmark



Ref.	Room Activity		Guide / 06:2008	IS	EN 17037:20 Method 2	BS EN 17037:2018 Method 2 National Annex		
		ADF (%)	Comment	Floor Area > E⊤ (%)	Floor Area > Е _{ТМ} (%)	Comment	Floor Area > Ε _τ (%)	Comment
54	Bedroom	2.54	\checkmark	100	100	\checkmark	100	\checkmark
55	Bedroom	1.51	\checkmark	100	100	\checkmark	100	\checkmark
56	LKD	2.02	\checkmark	100	100	\checkmark	100	\checkmark
57	Bedroom	2.70	\checkmark	100	100	\checkmark	100	\checkmark
58	Bedroom	3.29	\checkmark	100	100	\checkmark	100	\checkmark
59	LKD	3.41	\checkmark	100	100	\checkmark	100	\checkmark
60	Bedroom	3.14	\checkmark	100	100	\checkmark	100	\checkmark
61	LKD	4.22	\checkmark	100	100	\checkmark	100	\checkmark
62	Bedroom	3.14	\checkmark	100	100	\checkmark	100	\checkmark
63	Bedroom	3.01	\checkmark	100	100	\checkmark	100	\checkmark
64	Bedroom	1.05	\checkmark	100	100	\checkmark	100	\checkmark
65	LKD	2.00	\checkmark	100	100	\checkmark	100	\checkmark
66	Bedroom	4.24	\checkmark	100	100	\checkmark	100	\checkmark
67	Bedroom	2.55	\checkmark	100	100	\checkmark	100	\checkmark
68	Bedroom	2.39	\checkmark	100	100	\checkmark	100	\checkmark
69	Bedroom	4.64	\checkmark	100	100	\checkmark	100	\checkmark
70	LKD	3.04	\checkmark	100	100	\checkmark	100	\checkmark
71	Bedroom	2.63	\checkmark	100	100	\checkmark	100	\checkmark



12.1.20 Block E – Level 03



Ref.	Room Activity		Guide / 06:2008	IS EN 17037:2018 Method 2			BS EN 17037:2018 Method 2 National Annex	
	Activity	ADF (%)	Comment	Floor Area > E _T (%)	Floor Area > E™ (%)	Comment	Floor Area > E _T (%)	Comment
1	Bedroom	6.59	\checkmark	100	100	\checkmark	100	\checkmark
2	Bedroom	0.77	х	100	100	\checkmark	100	\checkmark
3	LKD	2.25	\checkmark	100	100	\checkmark	100	\checkmark
4	Bedroom	1.21	\checkmark	100	100	\checkmark	100	\checkmark
5	LKD	2.09	\checkmark	76	100	\checkmark	100	\checkmark
6	Bedroom	4.49	\checkmark	100	100	\checkmark	100	\checkmark
7	Bedroom	1.09	\checkmark	100	100	\checkmark	100	\checkmark
8	LKD	2.36	\checkmark	100	100	\checkmark	100	\checkmark
9	Bedroom	3.28	\checkmark	100	100	\checkmark	100	\checkmark
10	Bedroom	1.81	\checkmark	100	100	\checkmark	100	\checkmark
11	LKD	2.94	\checkmark	100	100	\checkmark	100	\checkmark
12	Bedroom	3.05	\checkmark	100	100	\checkmark	100	\checkmark
13	LKD	3.20	\checkmark	100	100	\checkmark	100	\checkmark
14	Bedroom	2.97	\checkmark	100	100	\checkmark	100	\checkmark
15	Bedroom	3.05	\checkmark	100	100	\checkmark	100	\checkmark
16	Bedroom	1.09	\checkmark	100	100	\checkmark	100	\checkmark



Ref.	Room Activity		Guide / 06:2008	IS	EN 17037:20 Method 2	18	Metł	037:2018 1od 2 Il Annex
	Activity	ADF (%)	Comment	Floor Area > E⊤ (%)	Floor Area > Етм (%)	Comment	Floor Area > E⊤ (%)	Comment
17	LKD	2.01	\checkmark	100	100	\checkmark	100	\checkmark
18	Bedroom	1.08	\checkmark	100	100	\checkmark	100	\checkmark
19	LKD	2.13	\checkmark	100	100	\checkmark	100	\checkmark
20	Bedroom	1.27	\checkmark	100	100	\checkmark	100	\checkmark
21	LKD	5.49	\checkmark	100	100	\checkmark	100	\checkmark
22	Bedroom	2.86	\checkmark	100	100	\checkmark	100	\checkmark
23	Bedroom	5.14	\checkmark	100	100	\checkmark	100	\checkmark
24	LKD	3.39	\checkmark	100	100	\checkmark	100	\checkmark
25	Bedroom	1.63	\checkmark	100	100	\checkmark	100	\checkmark
26	LKD	2.50	\checkmark	89	100	\checkmark	100	\checkmark
27	Bedroom	2.64	\checkmark	100	100	\checkmark	100	\checkmark
28	Bedroom	1.62	\checkmark	100	100	\checkmark	100	\checkmark
29	LKD	2.13	\checkmark	92	100	\checkmark	100	\checkmark
30	Bedroom	2.81	\checkmark	100	100	\checkmark	100	\checkmark
31	Bedroom	3.42	\checkmark	100	100	\checkmark	100	\checkmark
32	LKD	3.53	\checkmark	100	100	\checkmark	100	\checkmark
33	Bedroom	3.18	\checkmark	100	100	\checkmark	100	\checkmark
34	LKD	4.28	\checkmark	100	100	\checkmark	100	\checkmark
35	Bedroom	3.26	\checkmark	100	100	\checkmark	100	\checkmark
36	Bedroom	3.14	\checkmark	100	100	\checkmark	100	\checkmark
37	Bedroom	1.20	\checkmark	100	100	\checkmark	100	\checkmark
38	LKD	2.13	\checkmark	100	100	\checkmark	100	\checkmark
39	Bedroom	4.45	\checkmark	100	100	\checkmark	100	\checkmark
40	Bedroom	2.67	\checkmark	100	100	\checkmark	100	\checkmark
41	Bedroom	2.58	\checkmark	96	100	\checkmark	100	\checkmark
42	Bedroom	5.03	\checkmark	100	100	\checkmark	100	\checkmark
43	LKD	3.34	\checkmark	100	100	\checkmark	100	\checkmark
44	Bedroom	2.80	\checkmark	100	100	\checkmark	100	\checkmark



12.1.21 Block E – Level 04



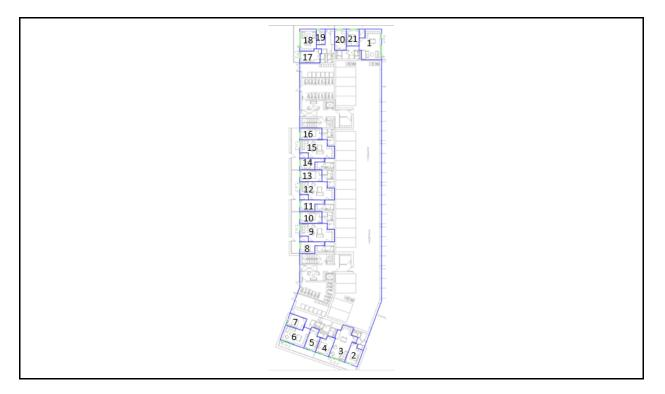
Ref.	Room Activity	BRE Guide / BS 8206:2008		IS	EN 17037:20 Method 2	BS EN 17037:2018 Method 2 National Annex		
	Activity	ADF (%)	Comment	Floor Area > E _T (%)	Floor Area > E™ (%)	Comment	Floor Area > E _⊤ (%)	Comment
1	Bedroom	7.33	\checkmark	100	100	\checkmark	100	\checkmark
2	Bedroom	0.85	х	100	100	\checkmark	100	\checkmark
3	LKD	2.38	\checkmark	100	100	\checkmark	100	\checkmark
4	Bedroom	1.44	\checkmark	100	100	\checkmark	100	\checkmark
5	LKD	2.07	\checkmark	63	100	\checkmark	73	\checkmark
6	Bedroom	4.71	\checkmark	100	100	\checkmark	100	\checkmark
7	Bedroom	1.02	\checkmark	91	100	\checkmark	100	\checkmark
8	LKD	2.47	\checkmark	100	100	\checkmark	100	\checkmark
9	Bedroom	3.44	\checkmark	100	100	\checkmark	100	\checkmark
10	Bedroom	1.90	\checkmark	100	100	\checkmark	100	\checkmark
11	LKD	3.09	\checkmark	100	100	\checkmark	100	\checkmark
12	Bedroom	3.08	\checkmark	100	100	\checkmark	100	\checkmark
13	LKD	3.23	\checkmark	100	100	\checkmark	100	\checkmark
14	Bedroom	3.01	\checkmark	100	100	\checkmark	100	\checkmark
15	Bedroom	3.15	\checkmark	100	100	\checkmark	100	\checkmark
16	Bedroom	1.16	\checkmark	100	100	\checkmark	100	\checkmark



Ref.	Room Activity		Guide / 06:2008	IS	EN 17037:20 Method 2	18	Meth	037:2018 1od 2 Il Annex
	Activity	ADF (%)	Comment	Floor Area > E⊤ (%)	Floor Area > Етм (%)	Comment	Floor Area > E⊤ (%)	Comment
17	LKD	2.06	\checkmark	100	100	\checkmark	100	\checkmark
18	Bedroom	1.13	\checkmark	100	100	\checkmark	100	\checkmark
19	LKD	2.18	\checkmark	100	100	\checkmark	100	\checkmark
20	Bedroom	1.45	\checkmark	100	100	\checkmark	100	\checkmark
21	LKD	5.87	\checkmark	100	100	\checkmark	100	\checkmark
22	Bedroom	3.20	\checkmark	100	100	\checkmark	100	\checkmark
23	Bedroom	5.29	\checkmark	100	100	\checkmark	100	\checkmark
24	LKD	3.44	\checkmark	100	100	\checkmark	100	\checkmark
25	Bedroom	1.69	\checkmark	100	100	\checkmark	100	\checkmark
26	LKD	2.50	\checkmark	92	100	\checkmark	100	\checkmark
27	Bedroom	2.69	\checkmark	100	100	\checkmark	100	\checkmark
28	Bedroom	1.70	\checkmark	100	100	\checkmark	100	\checkmark
29	LKD	2.16	\checkmark	100	100	\checkmark	100	\checkmark
30	Bedroom	2.85	\checkmark	100	100	\checkmark	100	\checkmark
31	Bedroom	3.46	\checkmark	100	100	\checkmark	100	\checkmark
32	LKD	3.60	\checkmark	100	100	\checkmark	100	\checkmark
33	Bedroom	3.20	\checkmark	100	100	\checkmark	100	\checkmark
34	LKD	4.32	\checkmark	100	100	\checkmark	100	\checkmark
35	Bedroom	3.35	\checkmark	96	100	\checkmark	100	\checkmark
36	Bedroom	3.21	\checkmark	100	100	\checkmark	100	\checkmark
37	Bedroom	1.31	\checkmark	100	100	\checkmark	100	\checkmark
38	LKD	2.19	\checkmark	100	100	\checkmark	100	\checkmark
39	Bedroom	4.64	\checkmark	100	100	\checkmark	100	\checkmark
40	Bedroom	2.78	\checkmark	100	100	\checkmark	100	\checkmark
41	Bedroom	2.72	\checkmark	100	100	\checkmark	100	\checkmark
42	Bedroom	5.29	\checkmark	100	100	\checkmark	100	\checkmark
43	LKD	3.56	\checkmark	100	100	\checkmark	100	\checkmark
44	Bedroom	2.94	\checkmark	100	100	\checkmark	100	\checkmark



12.1.22 Block F – Level 00



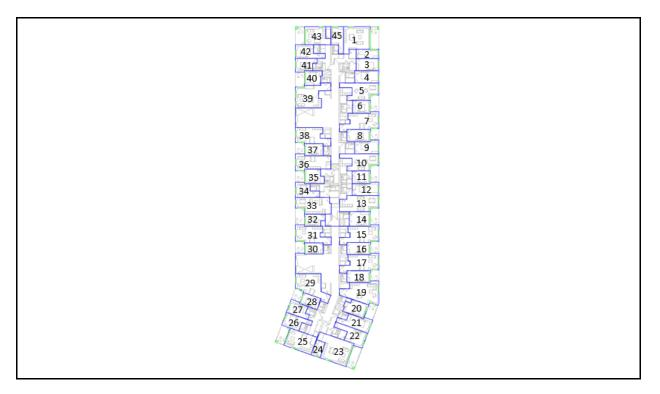
Ref.	Room Activity		Guide / 06:2008	IS EN 17037:2018 Method 2			BS EN 17037:2018 Method 2 National Annex	
	Activity	ADF (%)	Comment	Floor Area > E _T (%)	Floor Area > E™ (%)	Comment	Floor Area > E _T (%)	Comment
1	LKD	2.62	\checkmark	100	100	\checkmark	100	\checkmark
2	Bedroom	2.83	\checkmark	100	100	\checkmark	100	\checkmark
3	LKD	2.66	\checkmark	100	100	\checkmark	100	\checkmark
4	Bedroom	2.83	\checkmark	100	100	\checkmark	100	\checkmark
5	Bedroom	2.82	\checkmark	100	100	\checkmark	100	\checkmark
6	LKD	3.72	\checkmark	100	100	\checkmark	100	\checkmark
7	Bedroom	2.57	\checkmark	100	100	\checkmark	100	\checkmark
8	Bedroom	2.85	\checkmark	95	100	\checkmark	100	\checkmark
9	LKD	1.79	x/√	84	100	\checkmark	100	\checkmark
10	Bedroom	2.20	\checkmark	100	100	\checkmark	100	\checkmark
11	Bedroom	2.79	\checkmark	96	100	\checkmark	100	\checkmark
12	LKD	2.00	\checkmark	86	100	\checkmark	100	\checkmark
13	Bedroom	2.86	\checkmark	100	100	\checkmark	100	\checkmark
14	Bedroom	3.58	\checkmark	100	100	\checkmark	100	\checkmark
15	LKD	1.72	x/√	93	100	\checkmark	100	\checkmark
16	Bedroom	2.46	\checkmark	100	100	\checkmark	100	\checkmark



Ref.	Room Activity	BRE Guide / BS 8206:2008		IS	EN 17037:20 Method 2	BS EN 17037:2018 Method 2 National Annex		
	Activity	ADF (%)	Comment	Floor Area > E⊤ (%)	Floor Area > Е _{тм} (%)	Comment	Floor Area > E _T (%)	Comment
17	Bedroom	2.42	\checkmark	100	100	\checkmark	100	\checkmark
18	LKD	5.82	\checkmark	100	100	\checkmark	100	\checkmark
19	Bedroom	2.35	\checkmark	100	100	\checkmark	100	\checkmark
20	Bedroom	3.19	\checkmark	100	100	\checkmark	100	\checkmark
21	Bedroom	3.89	\checkmark	100	100	\checkmark	100	\checkmark



12.1.23 Block F – Level 01



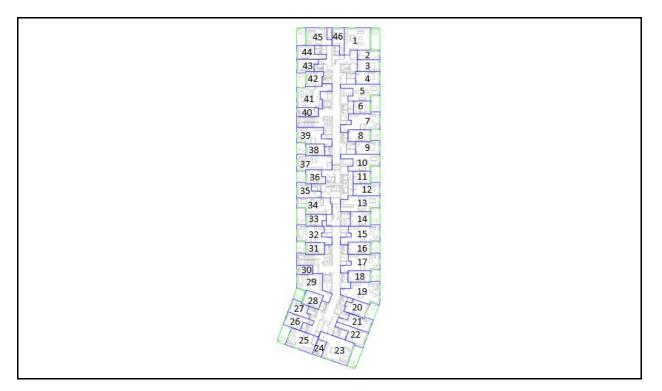
Ref.	Room Activity		Guide / 06:2008	IS	EN 17037:20 Method 2	BS EN 17037:2018 Method 2 National Annex		
	Activity	ADF (%)	Comment	Floor Area > E _T (%)	Floor Area > E™ (%)	Comment	Floor Area > E _T (%)	Comment
1	LKD	3.10	\checkmark	100	100	\checkmark	100	\checkmark
2	Bedroom	2.66	\checkmark	100	100	\checkmark	100	\checkmark
3	Bedroom	2.24	\checkmark	100	100	\checkmark	100	\checkmark
4	Bedroom	2.10	\checkmark	100	100	\checkmark	100	\checkmark
5	LKD	2.02	\checkmark	100	100	\checkmark	100	\checkmark
6	Bedroom	1.24	\checkmark	100	100	\checkmark	100	\checkmark
7	LKD	2.22	\checkmark	79	100	\checkmark	100	\checkmark
8	Bedroom	0.72	х	33	100	х	100	\checkmark
9	Bedroom	1.97	\checkmark	100	100	\checkmark	100	\checkmark
10	LKD	2.04	\checkmark	100	100	\checkmark	100	\checkmark
11	Bedroom	1.13	\checkmark	100	100	\checkmark	100	\checkmark
12	Bedroom	1.84	\checkmark	100	100	\checkmark	100	\checkmark
13	LKD	1.85	x/√	57	100	\checkmark	94	\checkmark
14	Bedroom	1.00	\checkmark	100	100	\checkmark	100	\checkmark
15	LKD	2.10	\checkmark	100	100	\checkmark	100	\checkmark
16	Bedroom	1.05	\checkmark	100	100	\checkmark	100	\checkmark



Ref.	Room Activity	BRE Guide / BS 8206:2008		IS	EN 17037:20 Method 2	BS EN 17037:2018 Method 2 National Annex		
	Activity	ADF (%)	Comment	Floor Area > E⊤ (%)	Floor Area > Етм (%)	Comment	Floor Area > E⊤ (%)	Comment
17	LKD	2.02	\checkmark	98	100	\checkmark	100	\checkmark
18	Bedroom	1.04	\checkmark	58	100	\checkmark	100	\checkmark
19	LKD	2.94	\checkmark	100	100	\checkmark	100	\checkmark
20	Bedroom	1.00	\checkmark	100	100	\checkmark	100	\checkmark
21	Bedroom	1.77	\checkmark	100	100	\checkmark	100	\checkmark
22	Bedroom	2.47	\checkmark	94	100	\checkmark	100	\checkmark
23	LKD	2.68	\checkmark	100	100	\checkmark	100	\checkmark
24	Bedroom	2.56	\checkmark	100	100	\checkmark	100	\checkmark
25	LKD	3.65	\checkmark	100	100	\checkmark	100	\checkmark
26	Bedroom	3.19	\checkmark	100	100	\checkmark	100	\checkmark
27	Bedroom	3.43	\checkmark	100	100	\checkmark	100	\checkmark
28	Bedroom	1.37	\checkmark	100	100	\checkmark	100	\checkmark
29	LKD	2.01	\checkmark	100	100	\checkmark	100	\checkmark
30	Bedroom	1.37	\checkmark	100	100	\checkmark	100	\checkmark
31	LKD	2.17	\checkmark	100	100	\checkmark	100	\checkmark
32	Bedroom	1.57	\checkmark	100	100	\checkmark	100	\checkmark
33	LKD	2.11	\checkmark	100	100	\checkmark	100	\checkmark
34	Bedroom	3.71	\checkmark	100	100	\checkmark	100	\checkmark
35	Bedroom	1.66	\checkmark	100	100	\checkmark	100	\checkmark
36	LKD	2.08	\checkmark	100	100	\checkmark	100	\checkmark
37	Bedroom	1.40	\checkmark	100	100	\checkmark	100	\checkmark
38	LKD	2.17	\checkmark	100	100	\checkmark	100	\checkmark
39	LKD	2.83	\checkmark	96	100	\checkmark	100	\checkmark
40	Bedroom	1.98	\checkmark	100	100	\checkmark	100	\checkmark
41	Bedroom	4.05	\checkmark	100	100	\checkmark	100	\checkmark
42	Bedroom	3.76	\checkmark	100	100	\checkmark	100	\checkmark
43	LKD	3.52	\checkmark	100	100	\checkmark	100	\checkmark
44	Bedroom	2.86	\checkmark	100	100	\checkmark	100	\checkmark



12.1.24 Block F – Level 02



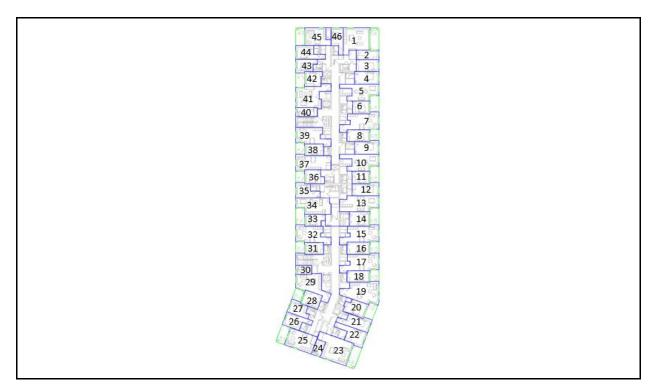
Ref.	Room Activity		Guide / 06:2008	IS	EN 17037:20 Method 2	BS EN 17037:2018 Method 2 National Annex		
	Activity	ADF (%)	Comment	Floor Area > E _T (%)	Floor Area > E™ (%)	Comment	Floor Area > E _T (%)	Comment
1	LKD	3.42	\checkmark	100	100	\checkmark	100	\checkmark
2	Bedroom	2.83	\checkmark	100	100	\checkmark	100	\checkmark
3	Bedroom	2.53	\checkmark	100	100	\checkmark	100	\checkmark
4	Bedroom	2.40	\checkmark	100	100	\checkmark	100	\checkmark
5	LKD	2.38	\checkmark	100	100	\checkmark	100	\checkmark
6	Bedroom	1.11	\checkmark	100	100	\checkmark	100	\checkmark
7	LKD	2.09	\checkmark	62	100	\checkmark	89	\checkmark
8	Bedroom	1.00	\checkmark	47	100	х	100	\checkmark
9	Bedroom	2.30	\checkmark	100	100	\checkmark	100	\checkmark
10	LKD	2.37	\checkmark	90	100	\checkmark	100	\checkmark
11	Bedroom	1.10	\checkmark	60	100	\checkmark	100	\checkmark
12	Bedroom	2.13	\checkmark	85	100	\checkmark	100	\checkmark
13	LKD	2.10	\checkmark	55	100	\checkmark	76	\checkmark
14	Bedroom	1.27	\checkmark	88	100	\checkmark	100	\checkmark
15	LKD	2.30	\checkmark	67	100	\checkmark	97	\checkmark
16	Bedroom	1.02	\checkmark	59	100	\checkmark	100	\checkmark



Ref.	Room Activity		Guide / 06:2008	IS EN 17037:2018 Method 2			BS EN 17037:2018 Method 2 National Annex	
	,	ADF (%)	Comment	Floor Area > E⊤ (%)	Floor Area > E™ (%)	Comment	Floor Area > E⊤ (%)	Comment
17	LKD	2.17	\checkmark	91	100	\checkmark	100	\checkmark
18	Bedroom	1.12	\checkmark	100	100	\checkmark	100	\checkmark
19	LKD	2.11	\checkmark	100	100	\checkmark	100	\checkmark
20	Bedroom	1.11	\checkmark	100	100	\checkmark	100	\checkmark
21	Bedroom	2.12	\checkmark	100	100	\checkmark	100	\checkmark
22	Bedroom	2.79	\checkmark	94	100	\checkmark	100	\checkmark
23	LKD	2.66	\checkmark	100	100	\checkmark	100	\checkmark
24	Bedroom	2.45	\checkmark	100	100	\checkmark	100	\checkmark
25	LKD	3.76	\checkmark	100	100	\checkmark	100	\checkmark
26	Bedroom	3.21	\checkmark	100	100	\checkmark	100	\checkmark
27	Bedroom	3.38	\checkmark	100	100	\checkmark	100	\checkmark
28	Bedroom	1.14	\checkmark	100	100	\checkmark	100	\checkmark
29	LKD	2.34	\checkmark	100	100	\checkmark	100	\checkmark
30	Bedroom	3.41	\checkmark	100	100	\checkmark	100	\checkmark
31	Bedroom	1.48	\checkmark	100	100	\checkmark	100	\checkmark
32	LKD	2.26	\checkmark	94	100	\checkmark	100	\checkmark
33	Bedroom	1.70	\checkmark	100	100	\checkmark	100	\checkmark
34	LKD	2.18	\checkmark	100	100	\checkmark	100	\checkmark
35	Bedroom	3.84	\checkmark	100	100	\checkmark	100	\checkmark
36	Bedroom	1.38	\checkmark	100	100	\checkmark	100	\checkmark
37	LKD	2.04	\checkmark	100	100	\checkmark	100	\checkmark
38	Bedroom	1.52	\checkmark	100	100	\checkmark	100	\checkmark
39	LKD	2.25	\checkmark	100	100	\checkmark	100	\checkmark
40	Bedroom	2.18	\checkmark	100	100	\checkmark	100	\checkmark
41	LKD	2.98	\checkmark	96	100	\checkmark	100	\checkmark
42	Bedroom	2.13	\checkmark	100	100	\checkmark	100	\checkmark
43	Bedroom	4.21	\checkmark	100	100	\checkmark	100	\checkmark
44	Bedroom	3.87	\checkmark	100	100	\checkmark	100	\checkmark
45	LKD	3.67	\checkmark	100	100	\checkmark	100	\checkmark
46	Bedroom	3.34	\checkmark	100	100	\checkmark	100	\checkmark



12.1.25 Block F – Level 03



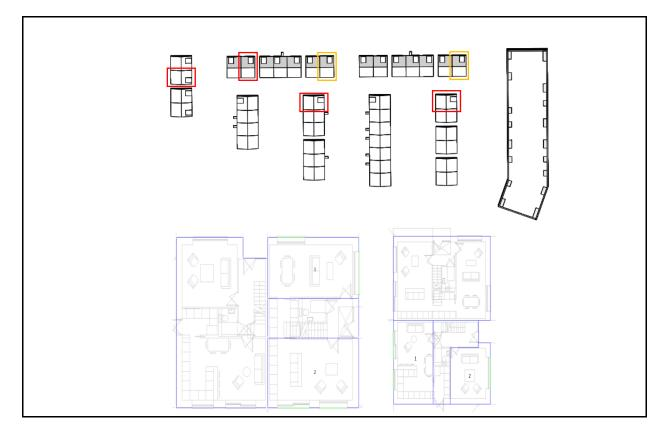
Ref.	Room Activity		BRE Guide / BS 8206:2008		EN 17037:20 Method 2	BS EN 17037:2018 Method 2 National Annex		
	Activity	ADF (%)	Comment	Floor Area > E _T (%)	Floor Area > E™ (%)	Comment	Floor Area > E _T (%)	Comment
1	LKD	3.66	\checkmark	100	100	\checkmark	100	\checkmark
2	Bedroom	3.01	\checkmark	100	100	\checkmark	100	\checkmark
3	Bedroom	2.78	\checkmark	100	100	\checkmark	100	\checkmark
4	Bedroom	2.67	\checkmark	100	100	\checkmark	100	\checkmark
5	LKD	2.12	\checkmark	100	100	\checkmark	100	\checkmark
6	Bedroom	1.48	\checkmark	100	100	\checkmark	100	\checkmark
7	LKD	2.36	\checkmark	68	100	\checkmark	98	\checkmark
8	Bedroom	1.12	\checkmark	44	100	х	100	\checkmark
9	Bedroom	2.59	\checkmark	95	100	\checkmark	100	\checkmark
10	LKD	2.15	\checkmark	97	100	\checkmark	100	\checkmark
11	Bedroom	1.44	\checkmark	100	100	\checkmark	100	\checkmark
12	Bedroom	2.38	\checkmark	80	100	\checkmark	100	\checkmark
13	LKD	2.12	\checkmark	66	100	\checkmark	98	\checkmark
14	Bedroom	1.57	\checkmark	100	100	\checkmark	100	\checkmark
15	LKD	2.45	\checkmark	77	100	\checkmark	100	\checkmark
16	Bedroom	1.13	\checkmark	62	100	\checkmark	100	\checkmark



Ref.	Room Activity		Guide / 06:2008	IS EN 17037:2018 Method 2			BS EN 17037:2018 Method 2 National Annex	
	Activity	ADF (%)	Comment	Floor Area > E _T (%)	Floor Area > E™ (%)	Comment	Floor Area > E _T (%)	Comment
17	LKD	2.29	\checkmark	85	100	\checkmark	100	\checkmark
18	Bedroom	1.16	\checkmark	100	100	\checkmark	100	\checkmark
19	LKD	2.02	\checkmark	100	100	\checkmark	100	\checkmark
20	Bedroom	1.36	\checkmark	100	100	\checkmark	100	\checkmark
21	Bedroom	2.30	\checkmark	100	100	\checkmark	100	\checkmark
22	Bedroom	3.10	\checkmark	92	100	\checkmark	100	\checkmark
23	LKD	2.93	\checkmark	100	100	\checkmark	100	\checkmark
24	Bedroom	2.46	\checkmark	100	100	\checkmark	100	\checkmark
25	LKD	3.82	\checkmark	100	100	\checkmark	100	\checkmark
26	Bedroom	3.26	\checkmark	100	100	\checkmark	100	\checkmark
27	Bedroom	3.43	\checkmark	100	100	\checkmark	100	\checkmark
28	Bedroom	1.19	\checkmark	100	100	\checkmark	100	\checkmark
29	LKD	2.38	\checkmark	100	100	\checkmark	100	\checkmark
30	Bedroom	3.44	\checkmark	100	100	\checkmark	100	\checkmark
31	Bedroom	1.56	\checkmark	100	100	\checkmark	100	\checkmark
32	LKD	2.31	\checkmark	100	100	\checkmark	100	\checkmark
33	Bedroom	1.80	\checkmark	100	100	\checkmark	100	\checkmark
34	LKD	2.12	\checkmark	100	100	\checkmark	100	\checkmark
35	Bedroom	3.92	\checkmark	100	100	\checkmark	100	\checkmark
36	Bedroom	1.46	\checkmark	100	100	\checkmark	100	\checkmark
37	LKD	2.10	\checkmark	100	100	\checkmark	100	\checkmark
38	Bedroom	1.58	\checkmark	100	100	\checkmark	100	\checkmark
39	LKD	2.32	\checkmark	93	100	\checkmark	100	\checkmark
40	Bedroom	2.25	\checkmark	100	100	\checkmark	100	\checkmark
41	LKD	3.04	\checkmark	96	100	\checkmark	100	\checkmark
42	Bedroom	2.23	\checkmark	100	100	\checkmark	100	\checkmark
43	Bedroom	4.29	\checkmark	100	100	\checkmark	100	\checkmark
44	Bedroom	3.95	\checkmark	100	100	\checkmark	100	\checkmark
45	LKD	3.74	\checkmark	100	100	\checkmark	100	\checkmark
46	Bedroom	3.36	\checkmark	100	100	\checkmark	100	\checkmark



12.1.26 Block G – Level 00



Ref.	Room Activity	BRE Guide / BS 8206:2008		IS	EN 17037:20 Method 2	BS EN 17037:2018 Method 2 National Annex		
	(Type 1)	ADF (%)	Comment	Floor Area > Ετ (%)	Floor Area > Етм (%)	Comment	Floor Area > E⊤ (%)	Comment
1	LKD	4.43	\checkmark	100	100	\checkmark	100	\checkmark
2	Living	4.45	\checkmark	100	100	\checkmark	100	\checkmark

Ref. Activ	Room Activity		Guide / 06:2008	IS EN 17037:2018 Method 2			BS EN 17037:2018 Method 2 National Annex	
	(Type 1)	ADF (%)	Comment	Floor Area > E⊤ (%)	Floor Area > Е _{тм} (%)	Comment	Floor Area > E⊤ (%)	Comment
1	LKD	3.80	\checkmark	100	100	\checkmark	100	\checkmark
2	Living	4.00	\checkmark	100	100	\checkmark	100	\checkmark



Ref.	Room Ref. Activity (Type 1)	BRE Guide / BS 8206:2008		IS	EN 17037:20 Method 2	BS EN 17037:2018 Method 2 National Annex		
		ADF (%)	Comment	Floor Area > E⊤ (%)	Floor Area > Е _{тм} (%)	Comment	Floor Area > E _T (%)	Comment
1	LKD	3.08	\checkmark	100	100	\checkmark	100	\checkmark
2	Living	5.79	\checkmark	100	100	\checkmark	100	\checkmark

Ref.	Room Activity (Type 1)	BRE Guide / BS 8206:2008		IS	EN 17037:20 Method 2	BS EN 17037:2018 Method 2 National Annex		
		ADF (%)	Comment	Floor Area > E _⊤ (%)	Floor Area > E _{TM} (%)	Comment	Floor Area > E _T (%)	Comment
1	LKD	3.77	\checkmark	100	100	\checkmark	100	\checkmark
2	Living	4.32	\checkmark	100	100	\checkmark	100	\checkmark

Ref.	Room Activity (Type 1)	BRE Guide / BS 8206:2008		IS	EN 17037:20 Method 2	BS EN 17037:2018 Method 2 National Annex		
		ADF (%)	Comment	Floor Area > Ετ (%)	Floor Area > Етм (%)	Comment	Floor Area > E _T (%)	Comment
1	LKD	4.29	\checkmark	100	100	\checkmark	100	\checkmark
2	Living	4.37	\checkmark	100	100	\checkmark	100	\checkmark

Ref.	Room Activity (Type 1)	BRE Guide / BS 8206:2008		IS	EN 17037:20 Method 2	BS EN 17037:2018 Method 2 National Annex		
		ADF (%)	Comment	Floor Area > Ε _τ (%)	Floor Area > Е _{тм} (%)	Comment	Floor Area > E⊤ (%)	Comment
1	LKD	3.79	\checkmark	100	100	\checkmark	100	\checkmark
2	Living	3.36	\checkmark	100	100	\checkmark	100	\checkmark



Ref.	Room Activity (Type 1)	BRE Guide / BS 8206:2008		IS	EN 17037:20 Method 2	BS EN 17037:2018 Method 2 National Annex		
		ADF (%)	Comment	Floor Area > E⊤ (%)	Floor Area > Е _{тм} (%)	Comment	Floor Area > E _T (%)	Comment
1	LKD	3.77	\checkmark	100	100	\checkmark	100	\checkmark
2	Living	3.53	\checkmark	100	100	\checkmark	100	\checkmark

Ref.	Room Activity (Type 1)	BRE Guide / BS 8206:2008		IS	EN 17037:20 Method 2	BS EN 17037:2018 Method 2 National Annex		
		ADF (%)	Comment	Floor Area > E _⊤ (%)	Floor Area > E _{TM} (%)	Comment	Floor Area > E _T (%)	Comment
1	LKD	3.68	\checkmark	100	100	\checkmark	100	\checkmark
2	Living	3.39	\checkmark	100	100	\checkmark	100	\checkmark

Ref.	Room Activity (Type 1)	BRE Guide / BS 8206:2008		IS	EN 17037:20 Method 2	BS EN 17037:2018 Method 2 National Annex		
		ADF (%)	Comment	Floor Area > Ετ (%)	Floor Area > Етм (%)	Comment	Floor Area > E _T (%)	Comment
1	LKD	3.71	\checkmark	100	100	\checkmark	100	\checkmark
2	Living	3.33	\checkmark	100	100	\checkmark	100	\checkmark

Ref.	Room Activity (Type 1)	BRE Guide / BS 8206:2008		IS	EN 17037:20 Method 2	BS EN 17037:2018 Method 2 National Annex		
		ADF (%)	Comment	Floor Area > E⊤ (%)	Floor Area > Е _{тм} (%)	Comment	Floor Area > E⊤ (%)	Comment
1	LKD	3.91	\checkmark	100	100	\checkmark	100	\checkmark
2	Living	3.47	\checkmark	100	100	\checkmark	100	\checkmark



Ref.		BRE Guide / BS 8206:2008		IS	EN 17037:20 Method 2	BS EN 17037:2018 Method 2 National Annex		
	(Type 2)	ADF (%)	Comment	Floor Area > Ε _τ (%)	Floor Area > E™ (%)	Comment	Floor Area > E _T (%)	Comment
1	LD	6.05	\checkmark	100	100	\checkmark	100	\checkmark
2	LK	3.86	\checkmark	100	100	\checkmark	100	\checkmark

Ref.	-	BRE Guide / BS 8206:2008		IS	EN 17037:20 Method 2	BS EN 17037:2018 Method 2 National Annex		
	(Туре 2)	ADF (%)	Comment	Floor Area > E _⊤ (%)	Floor Area > E _{TM} (%)	Comment	Floor Area > E _T (%)	Comment
1	LD	5.78	\checkmark	100	100	\checkmark	100	\checkmark
2	LK	3.61	\checkmark	100	100	\checkmark	100	\checkmark





Ref.	Room Activity	BRE Guide / BS 8206:2008		IS	EN 17037:20 Method 2	BS EN 17037:2018 Method 2 National Annex		
	(Туре 1)	Type 1) ADF (%)	Comment	Floor Area > Ε _τ (%)	Floor Area > E _{TM} (%)	Comment	Floor Area > E _T (%)	Comment
1	Bedroom	5.44	\checkmark	100	100	\checkmark	100	\checkmark
2	Bedroom	3.82	\checkmark	100	100	\checkmark	100	\checkmark
3	Bedroom	4.13	\checkmark	100	100	\checkmark	100	\checkmark

Ref.	Room Activity	BRE Guide / BS 8206:2008		IS	EN 17037:20 Method 2	BS EN 17037:2018 Method 2 National Annex		
	(Type 1)	ADF (%)	Comment	Floor Area > E _T (%)	Floor Area > E _{TM} (%)	Comment	Floor Area > E _T (%)	Comment
1	Bedroom	4.84	\checkmark	100	100	\checkmark	100	\checkmark
2	Bedroom	3.37	\checkmark	100	100	\checkmark	100	\checkmark
3	Bedroom	4.39	\checkmark	100	100	\checkmark	100	\checkmark



Ref.	Room Activity	BRE Guide / BS 8206:2008		IS	EN 17037:20 Method 2	BS EN 17037:2018 Method 2 National Annex		
	(Type 1)	ADF (%)	Comment	Floor Area > Ε _τ (%)	Floor Area > Етм (%)	Comment	Floor Area > E _T (%)	Comment
1	Bedroom	4.19	\checkmark	100	100	\checkmark	100	\checkmark
2	Bedroom	2.88	\checkmark	100	100	\checkmark	100	\checkmark
3	Bedroom	4.56	\checkmark	100	100	\checkmark	100	\checkmark

Ref.	Room Activity	BRE Guide / BS 8206:2008		IS	EN 17037:20 Method 2	BS EN 17037:2018 Method 2 National Annex		
	(Type 1)	ADF (%)	Comment	Floor Area > Ε _τ (%)	Floor Area > Етм (%)	Comment	Floor Area > E _T (%)	Comment
1	Bedroom	4.85	\checkmark	100	100	\checkmark	100	\checkmark
2	Bedroom	3.36	\checkmark	100	100	\checkmark	100	\checkmark
3	Bedroom	4.02	\checkmark	100	100	\checkmark	100	\checkmark

Ref.	Room Activity	BRE Guide / BS 8206:2008		IS	EN 17037:20 Method 2	BS EN 17037:2018 Method 2 National Annex		
	(Type 1)	ADF (%)	Comment	Floor Area > E⊤ (%)	Floor Area > Етм (%)	Comment	Floor Area > E _T (%)	Comment
1	Bedroom	5.41	\checkmark	100	100	\checkmark	100	\checkmark
2	Bedroom	3.83	\checkmark	100	100	\checkmark	100	\checkmark
3	Bedroom	4.32	\checkmark	100	100	\checkmark	100	\checkmark

Ref.	Room Activity	BRE Guide / BS 8206:2008		IS	EN 17037:20 Method 2	BS EN 17037:2018 Method 2 National Annex		
	(Туре 1)	ADF (%)	Comment	Floor Area > E⊤ (%)	Floor Area > Етм (%)	Comment	Floor Area > E⊤ (%)	Comment
1	Bedroom	4.95	\checkmark	100	100	\checkmark	100	\checkmark
2	Bedroom	3.35	\checkmark	100	100	\checkmark	100	\checkmark
3	Bedroom	4.06	\checkmark	100	100	\checkmark	100	\checkmark



Ref.	Room Activity	BRE Guide / BS 8206:2008		IS	EN 17037:20 Method 2	BS EN 17037:2018 Method 2 National Annex		
	(Туре 1)	ADF (%)	Comment	Floor Area > E⊤ (%)	Floor Area > Етм (%)	Comment	Floor Area > E _T (%)	Comment
1	Bedroom	4.84	\checkmark	100	100	\checkmark	100	\checkmark
2	Bedroom	3.36	\checkmark	100	100	\checkmark	100	\checkmark
3	Bedroom	3.49	\checkmark	100	100	\checkmark	100	\checkmark

Ref.	Room Activity	BRE Guide / BS 8206:2008		IS	EN 17037:20 Method 2	BS EN 17037:2018 Method 2 National Annex		
	(Type 1)	ADF (%)	Comment	Floor Area > E _T (%)	Floor Area > Етм (%)	Comment	Floor Area > E⊤ (%)	Comment
1	Bedroom	4.96	\checkmark	100	100	\checkmark	100	\checkmark
2	Bedroom	3.45	\checkmark	100	100	\checkmark	100	\checkmark
3	Bedroom	3.59	\checkmark	100	100	\checkmark	100	\checkmark

Ref.	Room Activity	BRE Guide / BS 8206:2008		IS	EN 17037:20 Method 2	BS EN 17037:2018 Method 2 National Annex		
	(Type 1)	ADF (%)	Comment	Floor Area > E⊤ (%)	Floor Area > Етм (%)	Comment	Floor Area > E⊤ (%)	Comment
1	Bedroom	5.06	\checkmark	100	100	\checkmark	100	\checkmark
2	Bedroom	3.50	\checkmark	100	100	\checkmark	100	\checkmark
3	Bedroom	3.54	\checkmark	100	100	\checkmark	100	\checkmark

Ref.	Room Activity	BRE Guide / BS 8206:2008		IS	EN 17037:20 Method 2	BS EN 17037:2018 Method 2 National Annex		
	(Туре 1)	ADF (%)	Comment	Floor Area > Ε _τ (%)	Floor Area > Етм (%)	Comment	Floor Area > E⊤ (%)	Comment
1	Bedroom	5.14	\checkmark	100	100	\checkmark	100	\checkmark
2	Bedroom	3.65	\checkmark	100	100	\checkmark	100	\checkmark
3	Bedroom	3.64	\checkmark	100	100	\checkmark	100	\checkmark



Ref.	Room Activity	BRE Guide / BS 8206:2008		IS EN 17037:2018 Method 2			BS EN 17037:2018 Method 2 National Annex	
	(Туре 2)	ADF (%)	Comment	Floor Area > E⊤ (%)	Floor Area > Етм (%)	Comment	Floor Area > E⊤ (%)	Comment
1	Bedroom	4.02	\checkmark	100	100	\checkmark	100	\checkmark
2	Bedroom	2.79	\checkmark	100	100	\checkmark	100	\checkmark
3	Bedroom	3.31	\checkmark	100	100	\checkmark	100	\checkmark

Ref.	Room Activity	BRE Guide / BS 8206:2008		IS EN 17037:2018 Method 2			BS EN 17037:2018 Method 2 National Annex	
	(Туре 2)	ADF (%)	Comment	Floor Area > Ε _τ (%)	Floor Area > Етм (%)	Comment	Floor Area > E _T (%)	Comment
1	Bedroom	4.02	\checkmark	100	100	\checkmark	100	\checkmark
2	Bedroom	2.68	\checkmark	100	100	\checkmark	100	\checkmark
3	Bedroom	3.19	\checkmark	100	100	\checkmark	100	\checkmark



12.1.29 Block G – Level 02



Ref.	Room ef. Activity (Type 1)	BRE Guide / BS 8206:2008		IS EN 17037:2018 Method 2			BS EN 17037:2018 Method 2 National Annex	
		ADF (%)	Comment	Floor Area > Ε _τ (%)	Floor Area > Е _{тм} (%)	Comment	Floor Area > E _T (%)	Comment
1	Bedroom	1.79	\checkmark	100	100	\checkmark	100	\checkmark

Ref.	Room Activity	BRE Guide / BS 8206:2008		IS EN 17037:2018 Method 2			BS EN 17037:2018 Method 2 National Annex	
	(Type 1)	ADF (%)	Comment	Floor Area > E _T (%)	Floor Area > Етм (%)	Comment	Floor Area > E _T (%)	Comment
1	Bedroom	1.95	\checkmark	100	100	\checkmark	100	\checkmark



Ref.				IS	EN 17037:20 Method 2	BS EN 17037:2018 Method 2 National Annex		
	(Type 1)	ADF (%)	Comment	Floor Area > E⊤ (%)	Floor Area > Е _{тм} (%)	Comment	Floor Area > E _T (%)	Comment
1	Bedroom	1.76	\checkmark	100	100	\checkmark	100	\checkmark

Ref.	Room BS 82 f. Activity		Guide / 06:2008	IS	IS EN 17037:2018 Method 2			BS EN 17037:2018 Method 2 National Annex	
	(Type 1)	ADF (%)	Comment	Floor Area > E⊤ (%)	Floor Area > Е _{ТМ} (%)	Comment	Floor Area > E⊤ (%)	Comment	
1	Bedroom	1.56	\checkmark	100	100	\checkmark	100	\checkmark	

Ref.	Room Ref. Activity (Type 2)	BRE Guide / BS 8206:2008		IS EN 17037:2018 Method 2			BS EN 17037:2018 Method 2 National Annex	
		ADF (%)	Comment	Floor Area > Ε _τ (%)	Floor Area > Е _{тм} (%)	Comment	Floor Area > E _T (%)	Comment
1	Bedroom	1.95	\checkmark	100	100	\checkmark	100	\checkmark

Ref.	Room Ref. Activity (Type 2)	BRE Guide / BS 8206:2008		IS EN 17037:2018 Method 2			BS EN 17037:2018 Method 2 National Annex	
		ADF (%)	Comment	Floor Area > E _T (%)	Floor Area > Етм (%)	Comment	Floor Area > E _T (%)	Comment
1	Bedroom	1.76	\checkmark	100	100	\checkmark	100	\checkmark



13 Appendix B - Alternative ADF Design Value for Combined Living, Kitchen and Dining Spaces

In addition to the compensatory measures outlined above there is also the discussion that centres around the space activity itself with regards to Living/Kitchen/Dining areas.

For combined Living/Kitchen/Dining areas, the living area is typically treated as the main area of activity, with the kitchen being placed at the back of the space. This design decision is understandable as the kitchen area is typically a transient space as its primary functional purpose is to serve as a food preparation area. Additionally, not every space within a commercially viable apartment development can be in direct connection with an exterior elevation, making the kitchen the obvious choice for this position given that it is a transient space that will require supplementary electric lighting.

As stated in Section 2.1.14 of the BRE Guide: "Non-daylit internal kitchens should be avoided wherever possible, especially if the kitchen is used as a dining area too. If the layout means that a small internal galley-type kitchen is inevitable, it should be directly linked to a well daylit living room".

Modern architectural design maximises the space function by creating open Living/Dining/Kitchen areas. Where previously solid partition walls may have existed to separate these functions, they are now removed to help maximise an open space that creates a more flexible and larger feeling habitable environment.

Therefore, where a kitchen may have been closed off into a cellular space with no access to daylight, the kitchen can now take advantage of daylight distribution from the adjoining living/dining area. Kitchen environments will still typically rely on artificial light, primarily for detail and safety precautions whilst preparing meals, but with this open layout form they will capture daylight that previously would not be available and which will help reduce artificial lighting needs at suitable times. This in turn helps to reduce electrical energy consumption. With the kitchen positioned at the back of the space where artificial lighting will typically be required, then aspiring to achieve daylight contribution should be seen as the goal and not measuring it to fixed requirements. As the kitchen is typically a transient space, the daylight benefit is primarily to the Living and Dining areas which are more frequently occupied.

Having regard for the need to comply with additional requirements of the Design Standards for New Apartments (Dec 2020) such as the provision of balconies (which reduce daylight within apartments as noted within the BRE Guide) as well as the layout of the apartments with respect to Kitchens as discussed above, achieving a 1.5% ADF design value can be



considered reasonable for Living/Kitchen/Dining areas. Although the design value is lower, this is compensated by the provision of a valued outdoor private amenity for occupants.

Based on all the above justification, the Living/Kitchen/Dining spaces as noted were also assessed against an alternative 1.5% ADF design value with the results outlined in the following section in detail.

13.1 Alternative 1.5% Design Value Results

The overall daylight provision results for the total development against an alternative 1.5% are summarised below. A 99% compliance rate is achieved when LKDs are assessed against this alternative 1.5% target. Overall the quality of daylight provision across the development is high, with only four rooms that are below recommendation located on the lower floors.

Block A								
BRE Guide / BS 8206:2008								
LKDs Asses	sed Against Alter	native 1.5% ADF	Design Value					
Room Type	Pass (No.)	Pass (%)	Fail (No.)	Fail (%)				
No. Bedrooms	113	99%	1	1%				
No. LKDs	72	100%	0	0%				
Total No.	185	99%	1	1%				

Block B

BRE Guide / BS 8206:2008 LKDs Assessed Against Alternative 1.5% ADF Design Value									
Room TypePass (No.)Pass (%)Fail (No.)Fail (%)									
No. Bedrooms	107	99%	1	1%					
No. LKDs	71	100%	0	0%					
Total No.	178	99%	1	1%					

Block C

BRE Guide / BS 8206:2008 LKDs Assessed Against Alternative 1.5% ADF Design Value								
Room TypePass (No.)Pass (%)Fail (No.)Fail (%)								
No. Bedrooms	119	99%	1	1%				
No. LKDs	71	100%	0	0%				
Total No.	190	99%	1	1%				

Block D

BRE Guide / BS 8206:2008 LKDs Assessed Against Alternative 1.5% ADF Design Value								
Room TypePass (No.)Pass (%)Fail (No.)Fail (%)								
No. Bedrooms	90	99%	2	1%				
No. LKDs	45	100%	0	0%				
Total No.	135	99%	2	1%				



Block E

BRE Guide / BS 8206:2008 LKDs Assessed Against Alternative 1.5% ADF Design Value					
Room Type	Pass (No.)	Pass (%)	Fail (No.)	Fail (%)	
No. Bedrooms	155	95%	8	5%	
No. LKDs	83	98%	2	2%	
Total No.	238	96%	10	4%	

Block F

BRE Guide / BS 8206:2008 LKDs Assessed Against Alternative 1.5% ADF Design Value					
Room Type	Pass (No.)	Pass (%)	Fail (No.)	Fail (%)	
No. Bedrooms	98	99%	1	1%	
No. LKDs	58	100%	0	0%	
Total No.	156	99%	1	1%	

Block G

BRE Guide / BS 8206:2008 LKDs Assessed Against Alternative 1.5% ADF Design Value					
Room Type	Pass (No.)	Pass (%)	Fail (No.)	Fail (%)	
No. Bedrooms	42	100%	0	0%	
No. LKDs	24	100%	0	0%	
Total No.	66	100%	0	0%	

Total for The Development

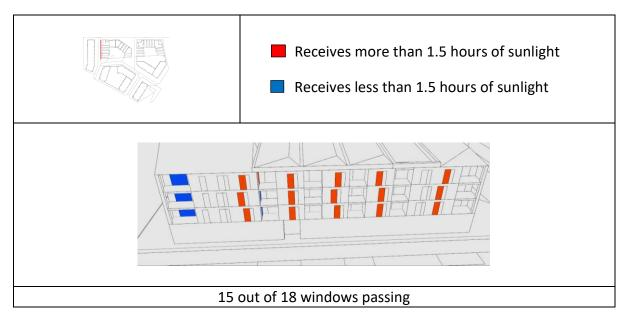
BRE Guide / BS 8206:2008 LKDs Assessed Against Alternative 1.5% ADF Design Value					
Room Type	Pass (No.)	Pass (%)	Fail (No.)	Fail (%)	
No. Bedrooms	724	98%	14	2%	
No. LKDs	424	99%	2	1%	
Total No.	1,148	99%	16	1%	



14 Appendix C – Sunlight Exposure Results

The IS EN 17037:2018 sunlight exposure results tabulated in Section 8.3 for the proposed development are visually represented in the following images. The windows highlighted in "red" achieve the minimum 1.5 hours of recommended sunlight on March 21st, while the windows highlighted in "blue" do not achieve the recommended value.



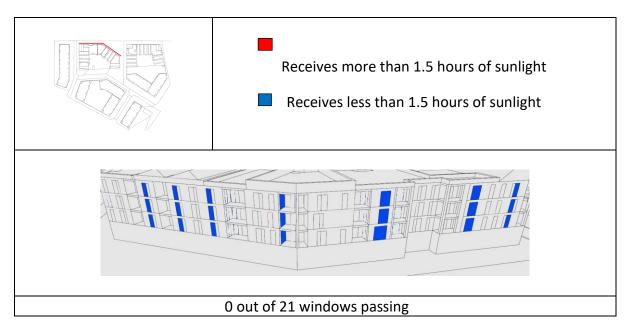


14.1.2 Block A – View 2

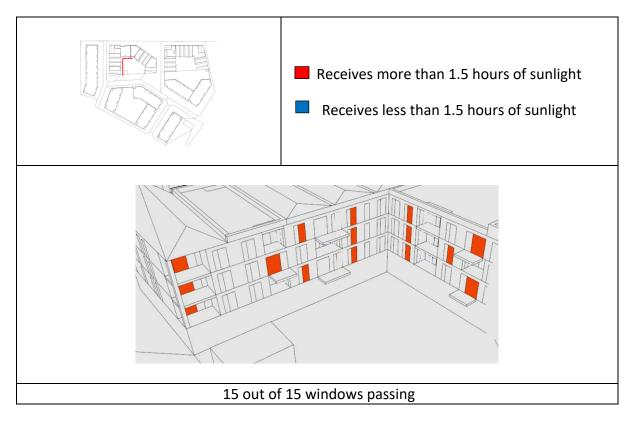




14.1.3 Block A – View 3

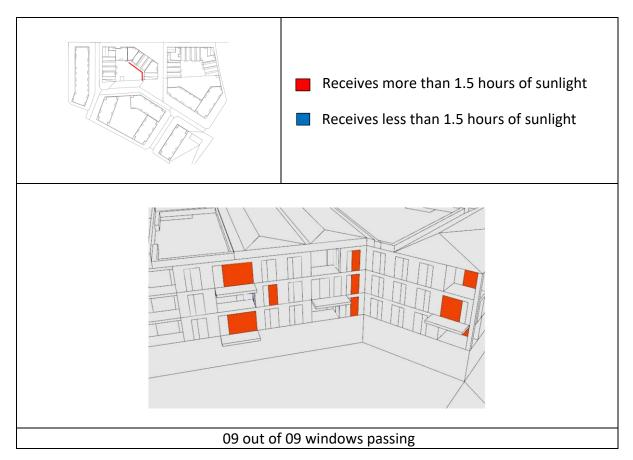


14.1.4 Block A – View 4

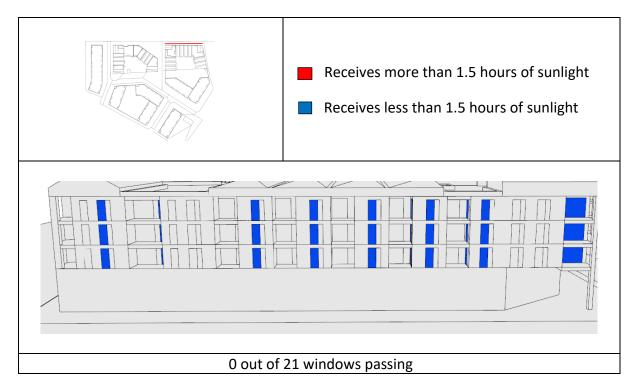




14.1.5 Block A – View 5

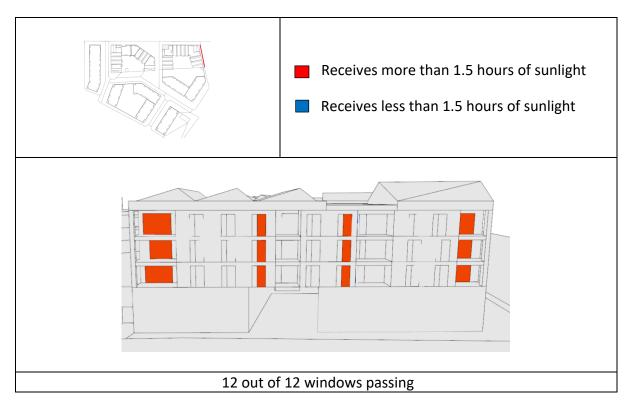


14.1.6 Block B – View 1

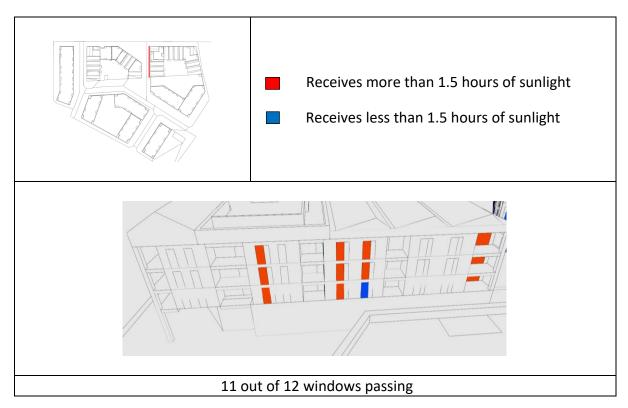




14.1.7 Block B – View 2

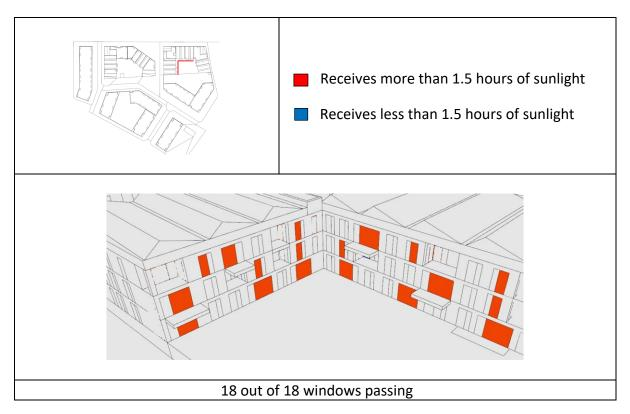


14.1.8 Block B – View 3

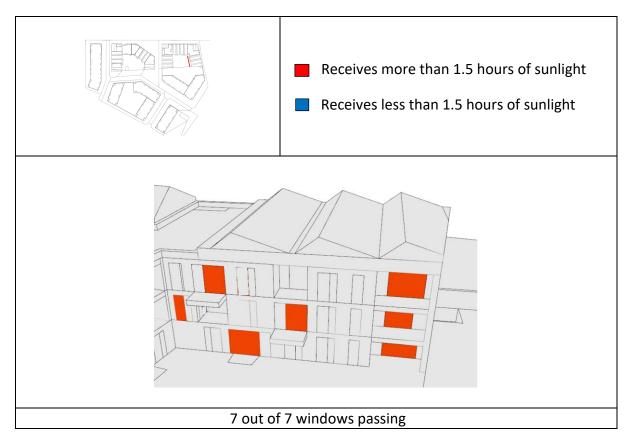




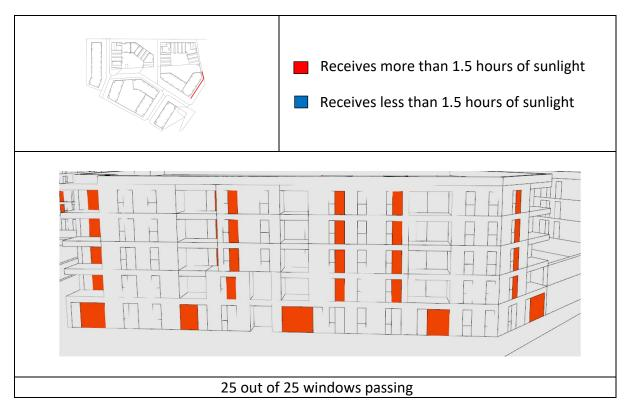
14.1.9 Block B – View 4



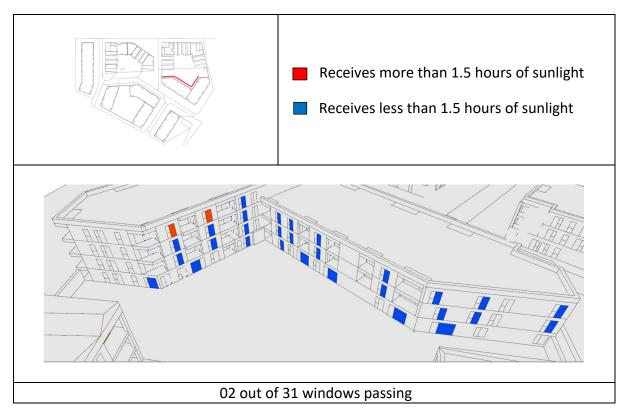
14.1.10 Block B – View 5





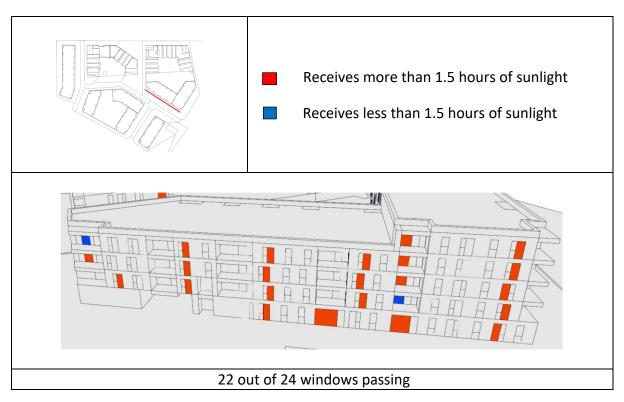








14.1.13 Block C – View 3

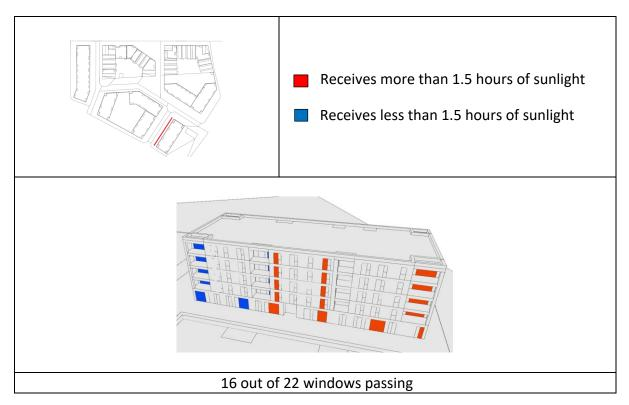


14.1.14 Block D – View 1





14.1.15 Block D – View 2

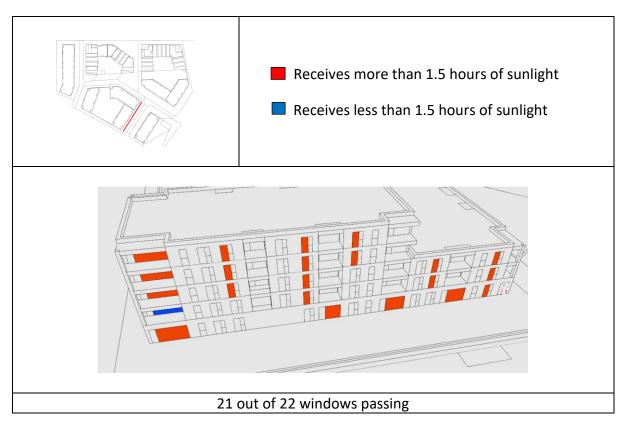


14.1.16 Block E – View 1

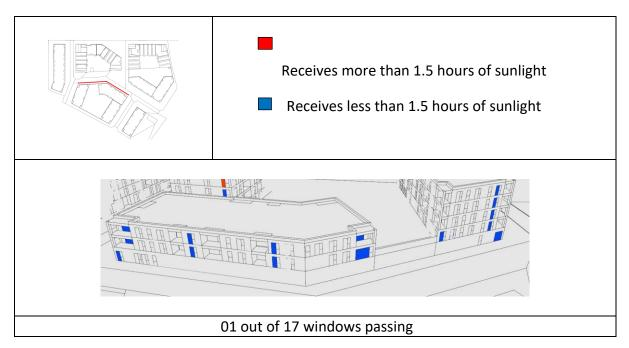




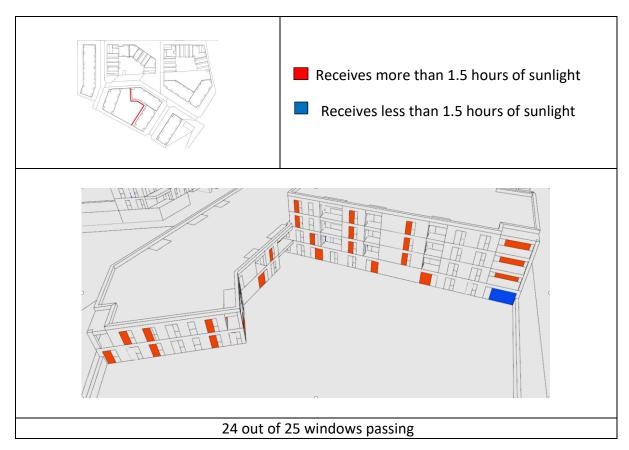
14.1.17 Block E – View 2



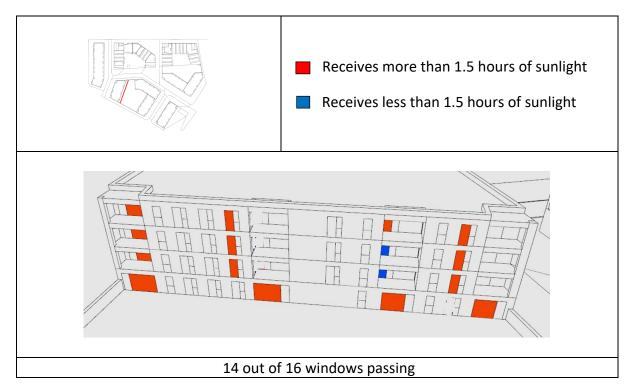
14.1.18 Block E – View 3





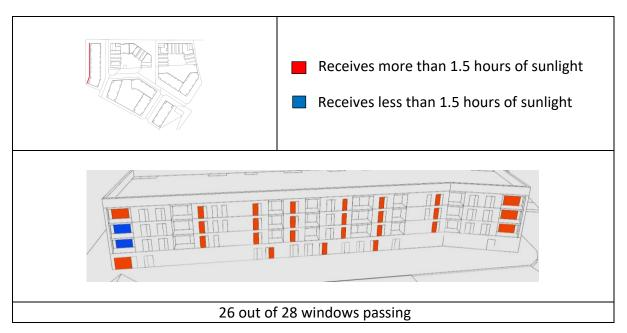


14.1.20 Block E – View 5

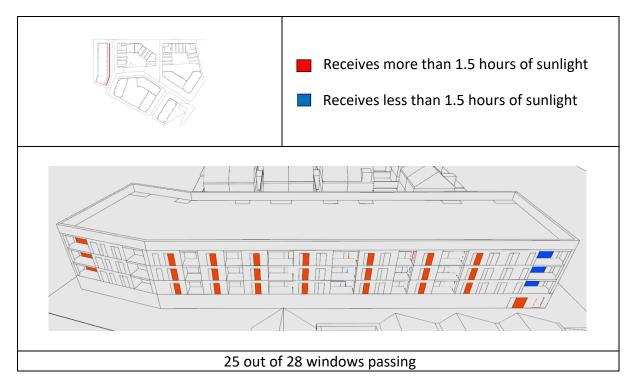




14.1.21 Block F – View 1

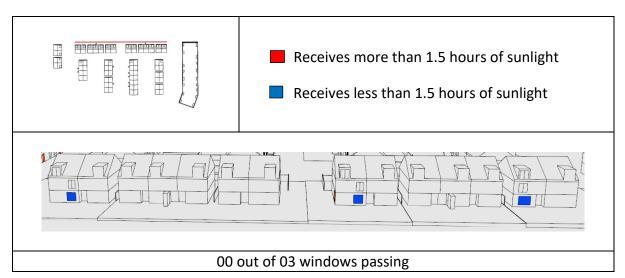


14.1.22 Block F – View 2

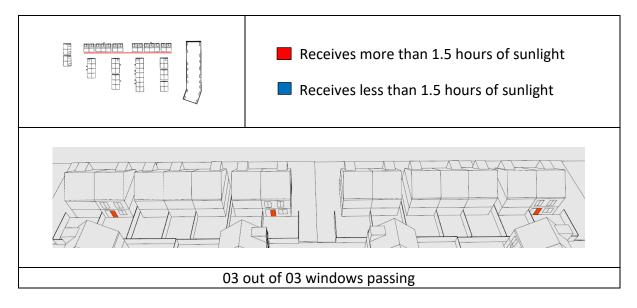




14.1.23 Block G – View 1

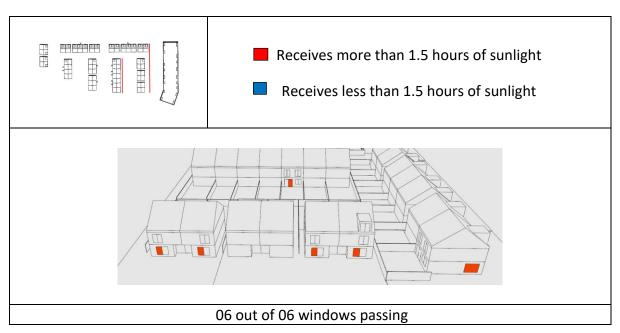


14.1.24 Block G – View 2

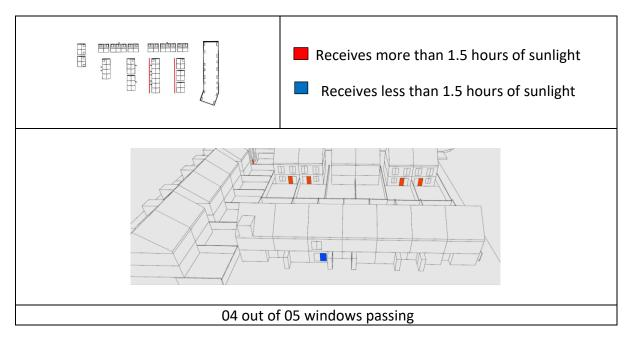




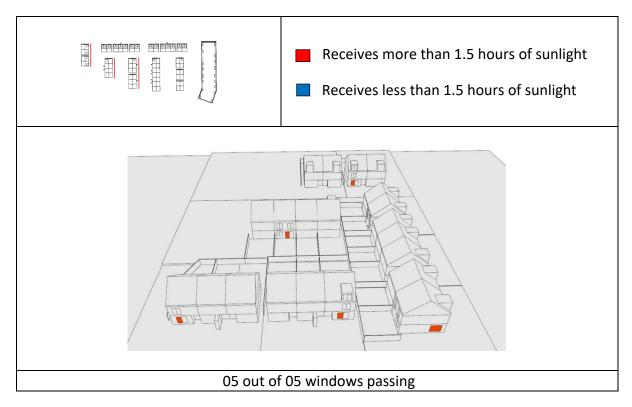
14.1.25 Block G – View 3



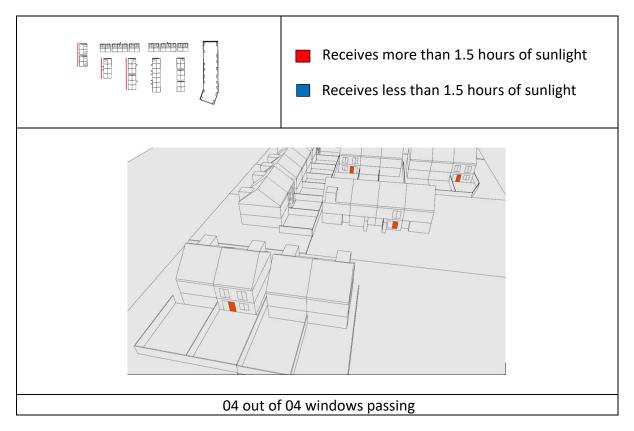
14.1.26 Block G – View 4







14.1.28 Block G – View 6





www.iesve.com europe | North America | Asia | Australia